

Fwd: Health Check up Booking Request(bobE14903), Package Code(PKG10000236), Beneficiary Code(53191)

1 message

Mishra Dilip Kumar < Dilip. Mishra@bankofbaroda.com> To: "sajalpratap1993@gmail.com" < sajalpratap1993@gmail.com> Sat, Aug 13, 2022 at 11:15 AM

Get Outlook for Android

From: Mediwheel < customercare@policywheel.com>


Sent: Wednesday, August 10, 2022 12:46:58 PM

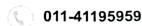
To: Mishra Dilip Kumar < Dilip. Mishra@bankofbaroda.com>

Cc: Mediwheel CC <customercare@mediwheel.in>; Mediwheel CC <mediwheelwellness@gmail.com>
Subject: Health Check up Booking Request(bobE14903),Package Code(PKG10000236),Beneficiary Code(53191)

**सावधान: यह मेल बैंक डोमेन के बाहर से आया है. अगर आप प्रेषक को नहीं जानते तो मेल में दी गयी लिंक पर क्लिक ना करें या अटैचमेंट ना खोलें.

**CAUTION: THIS MAIL IS ORIGINATED FROM OUTSIDE OF THE BANK'S DOMAIN. DO NOT CLICK ON LINKS OR OPEN ATTACHMENTS UNLESS YOU KNOW THE SENDER.





Email:wellness@mediwheel.in

Dear MR. MISHRA DILIP KUMAR,

Thanks for booking Health Checkup and we have required following document for confirmation of booking health checkup.

- 1. HRM Letter
- 2. Bank of Baroda Employee ID
- 3. Your photo ID

Please note following instruction for HRM letter.

- 1. For generating permission letter for cashless health check-up in the HR Connect, the path to be followed is given below:
- a) Employee Self Service-> Reimbursement-> Reimbursement application -> Add New value -> Reimbursement Type: Mandatory Health Check-up Click Add
- b) Select Financial Year 2021-22, Self or Spouse, Claim Type Cashless and Submit
- c) After submission, click print button to generate 'Permission Letter'

Booking Date : 10-08-2022

Health Check up Name: Medi-Wheel Full Body Health Checkup Male Above 40

Health Check Code : PKG10000236

Name of : Asarfi Hospital LimitedDhanbad

Diagnostic/Hospital

Address of Diagnostic/Hospital-

Baramuri, P.O. - Bishunpur Polytechnic

Appointment Date

13-08-2022

Preferred Time

09 15:AM

	Member Inform	nation	To the same	
Booked Member Name	Age	Gender	Cost(In INR) Cashless	
MR. MISHRA DILIP KUMAR	48	Male		
Total a	mount to be paid	Cashless		

We will get back to you with confirmation update shortly. Please find the package details as attached for your reference.

Package Name

Medi-Wheel Full Body Health Checkup Male Above 40 - Includes (40

Tests included in this Package Ecg. TSH, X-ray Chest, Stress Test (tmt)/ 2d Echo, Blood Sugar Postprandial, Psa(for Male), Dental Consultation, Creatinine, Serum, A:g Ratio, Blood Group, Total Cholesterol, Triglycerides, Fasting Blood Sugar, Ultrasound Whole Abdomen, Glycosylated Haemoglobin (hba1c), Hdl, Vldl, Urine Analysis, LDL, Total Protine, General Consultation, HDL/ LDL ratio, GGT(Gamma-glutamyl Transferase), Eye Check-up consultation, ALP (ALKALINE PHOSPHATASE), Uric Acid, AS1/ALT Ratio, Serum Protein, CBC with ESR, Stool Analysis, Urine Sugar Fasting, Urine Sugar PP, T3, T4, Cholesterol Total / HDL Ratio, BUN, BUN/Creatinine Ratio, Bilirubin Total & Direct and Indirect, Albumin, Globulin

V21-2022, Arcofemi Healthcare Limited.

bob World





2º









भारतीय विशिष्ट पहचान प्राधिकरण

Address:

अर्धांगिनी: दिलीप कुमार मिश्रा, कुवर सिंह कॉलोनी नास, मल्लिच्क प्रिटिंग वॉर्कस के पास, पोस्ट ऑफीस- चास, चास,

WFO: Dilip Kumar Mishra, Kuwar Singh Colony Chas, Near Mallick Printing Workas, post office chas, Chas, Bokaro, Jharkhand - 827013

3391 0725 0081

बोकारों,

आरखण्डी 8270.13 🖂 1800 300 1947



सुमन भिषा Suman Mishra जन्म तिथि/ DOB: 20/12/1981 महिला / FEMALE

3391 0725 0081


मेरा आधार, मेरी पहचान



दिलीप कुमार मिश्रा Dilip Kumar Mishra









Asarfi Hospital Limited.

Baramuri, P.O.-Bishunpur Polytechnic, Dhanbad(Jharkhand)

Phone: 03262295147 Fax: 08817844529

Email: asarfihospital@hotmail com

Medi Wheel Full Body Health Checkup

Bill No: AHL/Medi Wheel/2022/54

TIN NO.20861605701

Patient Details

Registration no : AUG22-24394 Patient Name

MR DILIP KUMAR MISHRA Age

50 Yrs


Address : CHAS BOKARO, JHARKHAND, INDIA

Bill Date : 20.08.2022

Gende: MALE Phone No.

Mobile No : 8102265035

SI.No.	Service(s) Name	Mobi	le No : 8100	2285035	
	Service(s) Name	Rate	Quantity	Discount	Total.
1	Medi Wheel Full Body Health Checkup abhove 40 Years (PACKAGE)	2100.00	1	0.00	2100.00
(Rupees	wo Thousand One Hundred Only)			Total Rs.	2100.00
	Prepared By :		Mr. Anikesi	Amount.	2100.00





Regd. No.

Examination:

Follow up:

Date :

Time :

OUT PATIENT DEPARTMENT

असर्फी हॉस्पीटल

: AUG22-24394

: MR. DILIP KUMAR MISHRA Mobile Patient Name 20-Aug-2022 1:47 pm Age/Sex

: CHAS , BOKARO - Jharkhand , INDIA Address : Dr. Uday Shankar MBBS, MD, D. Cardio., FCCS OPD Timing Doctor

Allergies :

History and complaints :

Ho head hauma No head ansight

Diagnosis:

MAI ARCHOH

Medicines Prescribed: Investigations:

T. Tonact 10 y 00 0 - 1 x 2 Month.
T. B-28 00 0 - 1 x 20 day.

Cashing tiped profile (Diet/ Lifestyle / Rehab)

*Prescription to be valid for 7 Days only.





© AHL/D/0085/2545/July/22

Signature of Doctor





(A Unit of Asarfi Hospital Ltd.) Baramuri, Bishnupur Polytechnic, Dhanbad 828 130 Ph. No. 7808368888.9297862282.9234681514





Annual Contract	

Name MR. DILIP KUMAR	MISHRA	Lab No:	1,845
Age 50 Yrs Sex	Male	Collection Date:	13-Aug-2022
Doctor Self-Walkin		Collection Time	1:59:15PM
Reg. No. : AUG22-24394		Reporting Date :	20-Aug-2022
Sub Dept. : Clinical Patholo	оду	Reporting Time :	3:06:55PM
Test	Result	Reference	Range
Ro	outine Examination Of Urin	<u>e</u>	
Appearance	CLEAR		
Colour	STRAW		
Quantity	30 ml(Approx)		
Specific Gravity	1.015		
Albumin.	NIL		
Bile Pigments	XX		
Bile Salts	XX		
Ketone Bodies	XX		
Reaction (pH)	ACIDIC		
Sugar	NIL		
Bacteria	NOT SEEN /hpf.	/hpf.	
Casts	NOT SEEN /hpf.	/hpf.	
Crystals	NOT SEEN /hpf.	/hpf.	
Epithelial Cells	5-6		

Dhanbad's 1st NABH & NABL Certified Hospital & Lab

4-5 /hpf

NIL /hpf

PATHOLOGIST

/hpf

Typed by:

Pus Cells

RBC

Checked by:

Condition of Laboratory Testing & Reporting
(1)th experimental the testis) performed are on the specimen(s) (Sample(s) belonging to the patient named or identified and the verification of the particulars have been carried out by we place (3) lies to receive a control of the patient named or identified and the verification of the particulars have been carried out by we place (3) lies to require the point of generation of the said specimen(s) Sample(s)(2) Laboratory investigations are only tool to facilitate in amining at disagnosis and should be distributed (3) lies to require the point of generation of the said specimen received is insufficient or inappropriate. (haemolysed clothed liperim etc.) (b) the control to reduce the specimen container and the Name on the test requisition from. (5) The Results operation by the label on the specimen container and the Name on the test requisition from (7) the Results operation by the label on the specimen container and the Name on the test requisition from the label from time to to the form the specimen of patients of a laboratory test are dependent on the quality of the sample as well as the assay technology. (7) in case of queries label on the specimen of also from time to time for the same patient. (6) The results of a laboratory test are dependent on the quality of the sample as well as the assay technology. (7) in case of queries the label on the sample as well as the assay technology. (7) in case of queries are dependent on the quality of the sample as well as the assay technology. (7) in case of queries are dependent on the quality of the sample as well as the assay technology. (7) in case of queries are dependent on the quality of the sample as well as the assay technology. (7) in case of queries are dependent on the quality of the sample as well as the assay technology. (7) in case of queries are dependent on the quality of the sample as well as the assay technology.



(A Unit of Asarfi Hospital Ltd.)

Baramuri, Bishnupur Polytechnic, Dhanbad 828-130 Ph No. 7808368888.9207862282.9234681614

Male





Reference Range



Madi wheel

Name	MR.	DILIP	KUMAR	MISHRA
------	-----	-------	-------	--------

Lab No:

1,848

Age

50 Yrs Sex

Collection Date:

13-Aug-2022

Doctor

Self-Walkin

Collection Time:

1:59:28PM

Reg. No. : AUG22-24394

Reporting Date :

20-Aug-2022

Sub Dept. : Clinical Pathology

Reporting Time :

3:07:12PM

Test	Result
	Stool - Routine
Form & Consistency	SEMISOLID
Colour	YELLOWISH
Reaction (pH)	ALKALINE
Occult Blood	NEGATIVE

Protozoa

Ova

NOT FOUND PRESENT

Epithelial Cells

2 - 3

Pus Cells (Stool)

1 - 2

NIL

Red Blood Cells (Stool) Vegetable Cells

NOT SEEN

Yeast Cells

NOT SEEN

Cyst (stool)

NOT SEEN

Thyroid Harmones T3 T4 TSH (Enzyme Immunoassay)

T3, Total, Serum

0.95 ng/ml

0.74-1.79 ng/ml

T4, Total, Serum

7.34 ng/dl

4.7-12.8 ng/dl

TSH, SERUM (Enzyme Immunoas: 2.22 $\mu\text{IU/ml}$

 $0.25-5.00 \mu IU/ml$

PSA (Prostatic Specific Antigen Test Total)

P.S.A.

0.86 ng/ml.

0.0 - 4.0

Border line 4.0 -

10.0 ng/ml.

HbA1C (Glycosylated Hb)

glycosylated Hb

5.1 %

4.6-6.2 %



Euronius III. Basturius Espanius Viumain phallisanii (BBII); Bago (ABIsa Pusadiaus Kronsusii Viumain (Aarisinii (BBII)); Bay (1923-1989)

THE BUTTLE STREET SECTION

RADIOLOGY REPORT



M

Patient Information			The second of th
Patient Name	INP OILIP KUMAP MISHPA	Paterr ID	WAN.
Age Gender	SOY/MALE	10 100	AV 9 2122
Referring Doctor	DP SELF	Resylve Date	A15 13 2022

X RAY CHEST

POINGS:

Both para hilar shadow in few nodules are seen.

Both costophrenic angles appear normal.

The tracheal lucency is centrally placed.

The mediastinal and diaphragmatic outlines appear normal.

The heart shadow is normal.

The bony thoracic cage and soft tissues are normal.

IMPRESSION:

Both para hilar shadow in few nodules are seen.

Bjel

∠r. Kajal Agarwal

MD Radiology(MPMC-18472)

Consultant Radiologist

MR DILP GUMAR MISHRA 50HM DR 38JF





(A Unit of Asarfi Hospital Ltd.)

Baramuri, Bishnupur Polytechnic, Dhanbad 828 130 Ph. No. 7808368888.9297862282.9234681514



		245		Madi wasari
1377	MR. DILIP KUM		Lab No:	1,840
	50 Yrs Sex	Male	Collection Date .	13-Aug-2022
veter	Self-Walkin		Collection Time	1:58:48PM
_	AUG22-24394		Reporting Date	14-Aug-2022
	Clinical Patho	logy	Reporting Time :	10:51:27AM
ish Tept.	st	Result	Refere	nce Range
	31	Liver Function Test	(LFT)	
Bilirub	in (Total)	0.4 mg/dl	0.2 -	1.0 mg/dl
Filirubi	in (Direct)	0.2 mg/dl	0 - 0.	2 mg/dl
Bilirubi	in (Indirect)	0.2 mg/dl	0.2 -	0.8 mg/dl
SGOT		24.9 IU/L	< 40 I	J/L
SGPT		17.5 IU/L	< 49 I	J/L
Alkaline	Phosphatase	217.5 IU/L	70-306	IU/L
Total Pr	oteins	8.5 g/dl	6.5 - 8	3.5 g/dl
A.bumin		4.8 g/dl	3.5 - 5	.5 g/dl
Globulin		3.7 g/dl	1.5 - 3	.5 g/dl
Gamma-GT		37.1 U/L	0-55 U/	L
	Blood	Glucose - Fasting, Pos	tprandial	
Blood Glu	cose Fasting	113.9 mg/dl	60 - 11	0 mg/dl
Blood Glu	cose Postpranc	dial 118.6 mg/dl	70-140	mg/dl
	Thuroid Hari	mones T3 T4 TSH (Enzyme	e Immunoassay)	
T3, Total		0.95 ng/ml	0.74-1.	79 ng/ml
T4, Total	, Serum	7.34 ng/dl	4.7-12.	B ng/dl
TSH, SERU	M (Enzyme Immu	noas: 2.22 µIU/ml	0.25-5.	00 μIU/ml
	DGA (Pros	tatic Specific Antigen	Test Total)	
≥.S.A.	1011 (1200	0.86 ng/ml.	0.0 - 4.	ine 4.0 -
		HbA1C (Glycosylated Hb	<u>)</u>	
ycosylat		5.1 %	4.6-6.2	8 .

Condition of Laboratory Testing & Reporting

I this presumed that the test's) performed are on the speciment's (Sample(s) belonging to the patient named or identified and the verification of the particulars have been carried out by the patient or his her expectation at the test's performed are on the said speciment's (Sample(s)) aboratory investigations are only tool to facilitate in arriving at diagnosis and should be clinically correlated. (S) Tests results are only tool to facilitate in arriving at diagnosis and should be clinically correlated. (S) Tests results are only tool to facilitate in arriving at diagnosis and should be clinically correlated. (S) Tests results of a laboratory investigations are only tool to facilitate in arriving at diagnosis and should be clinically correlated. (S) Tests results of a laboratory less than the specimen container and the Name on the test requisition form. (5) The Results of the same to the facilitate of the same to the same patient. (6) The results of a laboratory test are dependent on the quality of the sample as well as the assay technology. (7) In case of queries the same to the same patient.)



(A Unit of Asarft Hospital Ltd.) Baramun, Bishnupur Polytechnic, Dhanbad 828 130 Ph. No. 7808366668,9297862282,9234661614





Madiwheel

1,911	MR. DILIP KUMAR MISHRA	Lab No:	1,832
, ge	50 Yrs Sex Male	Collection Date	13-Aug-2022
10 f 10.	Self-Walkin	Collection Time	1:58:07PM
neg. No.	AUG22-24394	Reporting Date	14-Aug-2022
- In Control			

ub	Dept.	Haematology		Reporting	Time	10:51:27A
	Ter	s t	Result		Reference Rai	nge
	E.S.R.(W	lestergren)	ESR 27 mm/hr		0 - 20 mm/hr	
	Haemoglo	bin	<u>свс</u> 17.0 g/dl		13 - 18 g/dl	
	Red Bloc	d Cells Count	5.90 / cumm		4.0 - 6.0 /	cumm
	TOTAL CO	OUNT OF PLATELET	1.77 lakhs/cumm		1 - 4 lakhs/	cumm
	Total WE	C Count	7,900 /cumm		4000 - 11000	/cumm
	Neutroph	ils	68 %		55 - 75 %	
	Lymphocy	tes	28 %		15 - 30 %	
	Eosinoph	ils	01 %		1 - 6 %	
	Monocyte	s	03 %		2 - 10 %	
	Basophi 1	s	00 %		0 - 1 %	
	PCV,		50.1 %		40 - 54 %	
	MCV		84.8 cu-microns	<i>P</i>	80 - 99 cu-mi	crons
	MCHC		34.0 %		32 - 38 %	
ū	ABO Grou	р	Blood Grouping			1.
	Rh (Fact	or)	POSITIVE			
	Blood Ur	ea Nitrogen	Blood Urea Nitrogen 6.5 mg/dl		5 - 20 mg/dl	

Condition of Laboratory Testing & Reporting

(1)It is presumed that the test(s) performed are on the specimen(s) /Sample(s) belonging to the patient named or identified and the verification of the particulars have been carried out by the patient or his/her representative at the point of generation of the said specimen(s) /Sample(s) (2) Laboratory investigations are only tool to facilitate in arriving at diagnosis and should be clinically correlated. (3) Tests regulates results are not valid for medicine legal Purposes (4) (Float requested might not be performed due to following Reason: (a) Specimen received is insufficient or inappropriate. (haemotysed/clotted/lipemic etc.) (b) Incorrect specimen type for requested test. (c) Specimen quality is unsatisfactory. (d) There is a discrepancy between the label on the specimen container and the Name on the test requisition form. (5) The Results of the Test May vary from tab and also from time to time for the same patient. (6) The results of aboratory test are dependent on the quality of the sample as well as the assay technology. (7) In case of queries the present of the second of the patient of the



(A Unit of Asarfi Hospital Ltd.)

Baramuri, Bishnupur Polytechnic, Dhanbad 828 130 Ph. No.: 7808368888,9297862282,9234681514



£	/				Mediwheel
P	vanic		MR. DILIP KUMAR MISHRA	Lab No:	1,840
	Nge		50 Yrs Sex Male	Collection Date	13-Aug-2022
	octor		Self-Walkin	Collection Time	1:58:48PM
	Reg. No.	;	AUG22-24394	Reporting Date :	14-Aug-2022
	Sub Dept.	÷	Biochemistry	Reporting Time :	10:51:27AM

	Test	Result	Reference Range
		Lipid Profile	
	Serum Cholesterol	212.0 mg/dl	150 - 250 mg/dl
	Sorum Triglyceride	272.0 mg/dl	50-190 mg/dl
7	HDL Cholesterol	67.0 mg/dl	, 35 - 55 mg/dl
	LDL Cholesterol	91.0 mg/dl	Upto 160 mg/dl
	VLDL Cholesterol	54.0 mg/dl	Upto 60 mg/dl

Dhanbad's 1st NABH & NABL Certified Hospital & Lab

PATHOLOGIST

yped by:

Checked by:

(1) It is presumed that the test(s) performed are on the specimen(s)/Sample(s) belonging to the patient named or identified and the verification of the particulars have been carried out by the patient or his/her representative at the point of generation of the said specimen(s)/Sample(s)/2/Laboratory investigations are only tool to facilitate in arriving at diagnosis and should be clinically correlated. (3) Tests results and valid for medicio legal Purposes (4) February representative at the point of generation of the said specimen in eight not be performed due to following Reason: (a)Specimen received is insufficient or inappropriate. (naemolysed/cotted/lipermic etc.) (b) lincorned speciment type for requested test. (c)Specimen quality is unsatisfactory. (d) There is a discrepancy between the label on the specimen container and the Name on the test requisition form. (5) The Results of the Test May vary from this bind also from time to time for the same patient. (i) The results of a laboratory test are dependent on the quality of the sample as well as the assay technology. (7) in case of querier or unexpected test results please call at ±15 12/97/86/2762. Email-tabasarifi@gmail.com



(A Unit of Asarfi Hospital Ltd.)

Baramuri, Bishnupur Polytechnic, Dhanbad 828 130 Ph. No.: 7808368888,9297862282,9234681514







MR. DILIP KUMAR MISHRA	Lab No:	1,840
50 Yrs Sex: Male	Collection Date	13/8/2022
Self-Walkin	Collection Time	1:58 pm
AUG22-24394	Reporting Date	14/8/2022
	Reporting Time	10:53 am

		KFT Panel	
		Blood Urea	
	Blood Urea	14.7 mg/dl	10-40 mg/dl
	i i	Serum Uric Acid	
	Uric Acid	5.6 mg/dl	3.0 - 7.0 mg/dl
7		Serum Calcium	
1	Calcium	10.6 mg/dl	8.7 - 11 mg/dl
		Serum Potassium(K), Sodium (Na)	- /-
	Sodium	143.6 mmol/L	133 - 155 mmol/L
	Potassium	3.9 mmol/L	3.5 - 5.5 mmol/L
		Serum Choride (Cl)	
	Chlorides	109.6 mmol/L	96 - 108 mmol/L
		Serum Creatinine	
	·S.Creatinine	0.4 mg/dl	0.7-1.4 mg/dl
		Serum Phosphorus	
	Phosphorus	3.9 mg/dl	2.5 - 5.5 mg/dl
	Ellospiloras		Log

Dr.N.N.SINGH MD(PATH)
PATHOLOGIST

Condition of Laboratory Testing & Reporting

(1) it is presumed that the test(s) performed are on the speciment(s) /Sample(s) belonging to the patient name or identified and the Vertical-Not vita positions and should be clinically correlated. (3) Tests results are representative at the point of generation of the said speciment(s) / Sample(s)(2)L aboratory investigations are only tool to facilitate in arriving at disapposis and should be clinically correlated. (3) Tests requested in the same patient of the performed due to following Reason: (a) Specimen received is if sufficient or inappropriate. (haemolysed/clotted-lipemic etc.) (b) Incorrect not valid for medical legal Purposes; (4) Fest requested might not be performed due to following Reason: (a) Specimen received is if sufficient or inappropriate. (haemolysed/clotted-lipemic etc.) (b) Incorrect not valid for medical legal Purposes; (4) Fest requested might not be performed due to following Reason: (a) Specimen received is if sufficient or inappropriate. (haemolysed/clotted-lipemic etc.) (b) Incorrect not valid for medical part of the same of the same of the same patient. (b) There is a discrepancy between the label on the specimen; and the Name on the test requisition form. (5) The Results of specimen type for requested test. (c) Specimen quality is unsatisfactory. (d) There is a discrepancy between the label on the specimen; and the Name on the test requisition form. (5) The Results of specimen type for requested test. (c) Specimen quality is unsatisfactory. (d) There is a discrepancy between the label on the specimen; and the Name on the test requisition form. (5) The Results of specimen type for requisition form.

A	7/	A	
		2	
31		हॉस्पीटर भारतालय)
	लशक कि	भग्न स्वारक्त	

Reg. No.	24394	Ref. Dr.	SELF
Name	MR. DILIP KR MISHRA	Study	USG WHOLE ABDOMEN
Age & Sex	50Y/M	Rep Date	20.08.2022

USG WHOLE ABDOMEN

: Liver is enlarged in size and measures 16.6cm. It appears normal LIVER

in echotexture. No obvious focal lesion is seen. IHBR are not

dilated.

: GB is well distended. No obvious calculus or mass lesion is seen. GALL BLADDER

The wall thickness is normal.

: CBD is normal in course & caliber. **CBD**

: PV is normal in course & caliber. PV

: Pancreas is normal in size, shape & echotexture. Peripancreatic **PANCREAS**

soft tissues appear normal. MPD is not dilated.

: Spleen is normal in shape, size & echotexture. It measures 11.7 cm **SPLEEN**

in size.

: The right kidney measures 10.8 x 4.1cm. The left kidney measures KIDNEYS

11.5 x 5.5cm. Both kidneys are normal in shape, size & position. Corticomedullary normal. system is pelvicalyceal

differentiation is maintained. No focal lesion is seen.

: Urinary bladder is well distended. No obvious calculus or mass URINARY BLADDER

lesion is seen. The wall thickness is normal.

: Prostate is normal in size, shape & echotexture. It measures 3.3 x **PROSTATE**

3.9 x 3.1cm in size (volume – 21.8gram).

No ascites or retroperitoneal lymphadenopathy is seen. OTHERS

Hepatomegaly. **IMPRESSION**

Clinical correlation is suggested.

Dr. VAISHALI PATEL MBBS, DNB (Radio-diagnosis) Consultant Radiologist



MEDICA Heart Institute

A Unit of Asarfi Hospital Limited, Dhanbad



ECHOCARDIOGR

Name: MR DILIP KUMAR MISHRA

Sex: Male

Date: 08/13/2022

2D & M-MODE	MEASUREMENTS	2D & M-MOD	E CALCULATIONS
IVSd LVIDd LVPWd IVSs LVIDs	1.0 cm 4.9 cm 1.0 cm 1.5 cm 3.2 cm 3.3 cm	EDV(Teich) ESV(Teich) EF(Teich) %FS SV(Teich) LVd Mass	112 ml 40 ml 64 % 35 % 72 ml 195.78 g
Ao Diam LA Diam	3.3 cm	RWT	0.40 1.00

MITRAL VALVE

TRICUSPID VALVE

 $0.80 \, \text{m/s}$ MV E Vel 192 ms MV DecT 4.2 m/s2 MV Dec Slope $0.80\,\mathrm{m/s}$ MV A Vel 1.00 MV E/A Ratio $0.08\,\mathrm{m/s}$ E' 9.96

AORTIC VALVE

PULMONARY VALVE

PV Vmax PV maxPG

1.20 m/s 5.74 mmHg

COMMENTS:

E/E'

- NORMAL SIZE CARDIAC CHAMBERS
- NO LVRWMA
- NORMAL LV SYSTOLIC FUNCTION (EF-65%)
- GRADE I DIASTOLIC DYSFUNCTION
- NO MR, AR, NO TR
- IAS, IVS INTACT
- NO CLOT, PE
- IVC NORMAL

IMPRESSION:

- NORMAL SIZE CARDIAC CHAMBERS
- NO LVRWMA
- NORMAL LV SYSTOLIC FUNCTION (EF-65%)
- GRADE I DIASTOLIC DYSFUNCTION

DR.S.H CHAVAN (CONSULTANT CARDIOLOGIST)

TECH. SIG

ME ATTP KUMAR, MISHRA		YI	DULAK SUM	ADULAR SUMMARY KEPOKI	KT	A control			
MIK GILLII MIK			98	LUCE	10001	Total Exercise time:	time: 6:14		25.0 mm/s
(I): 000024054	30years Caucasian	Male	Ma Wa	x BP: ***/**	m100% of max	Max BP ***/*** Max BP ***/*** Maximum workload:		7.3METS	10.0 mm/m/v 100hz
13.Aug-2022 16.59:00			Cor	Comments:		Leg discomfort			
	Referred by. DR S H CHAVAN								
	75								
Phase	Stage	Time in	Speed	Grade	WorkLoad	H.	ВР	КРР	
Name	Name	Stage	(mph)	13,		(pbm)	mmHg	x100)	
PRETEST	SUPINE	1:18	0.8	0.0	1.3	109			
EXERCISE	STAGE 1	3.00	1.7	10.0	4.6	137			
	STAGE 2	3:00	2.5	12.0	7.0	164			
	STAGE 3	0:14	3.4	14.0	7.3	167			
RECOVERY	Post	1.16	H .	* *	1.0	118			
					7		1 1 1 1 1 1 1 1 1 1 1 1 1 1 1 1 1 1 1		
			7	morem	رق				
				25.	Simes				
			o se so						
			1						
			THU ON THE						
		10)	1						
Technician:				Unconfirmed					
J. N 2905	1828.021	Withol Cin	W. C.	_	PRIN	PRINTED IN U.S.A.	MAC55 0106		





Fwd: Health Check up Booking Request(bobE14903), Package Code(PKG10000236), Beneficiary Code(53191)

1 message

Mishra Dilip Kumar < Dilip. Mishra@bankofbaroda.com> To: "sajalpratap1993@gmail.com" < sajalpratap1993@gmail.com> Sat, Aug 13, 2022 at 11:15 AM

Get Outlook for Android

From: Mediwheel < customercare@policywheel.com>

Sent: Wednesday, August 10, 2022 12:46:58 PM

To: Mishra Dilip Kumar < Dilip. Mishra@bankofbaroda.com>

Cc: Mediwheel CC <customercare@mediwheel.in>; Mediwheel CC <mediwheelwellness@gmail.com>
Subject: Health Check up Booking Request(bobE14903),Package Code(PKG10000236),Beneficiary Code(53191)

**सावधान: यह मेल बैंक डोमेन के बाहर से आया है. अगर आप प्रेषक को नहीं जानते तो मेल में दी गयी लिंक पर क्लिक ना करें या अटैचमेंट ना खोलें.

**CAUTION: THIS MAIL IS ORIGINATED FROM OUTSIDE OF THE BANK'S DOMAIN. DO NOT CLICK ON LINKS OR OPEN ATTACHMENTS UNLESS YOU KNOW THE SENDER.



011-41195959

Email:wellness@mediwheel.in

Dear MR. MISHRA DILIP KUMAR,

Thanks for booking Health Checkup and we have required following document for confirmation of booking health checkup.

- 1. HRM Letter
- 2. Bank of Baroda Employee ID
- 3. Your photo ID

Please note following instruction for HRM letter.

- 1. For generating permission letter for cashless health check-up in the HR Connect, the path to be followed is given below:
- a) Employee Self Service-> Reimbursement-> Reimbursement application -> Add New value -> Reimbursement Type: Mandatory Health Check-up Click Add
- b) Select Financial Year 2021-22, Self or Spouse, Claim Type Cashless and Submit
- c) After submission, click print button to generate 'Permission Letter'

Booking Date : 10-08-2022

Health Check up Name: Medi-Wheel Full Body Health Checkup Male Above 40

Health Check Code : PKG10000236

Name of : Asarfi Hospital LimitedDhanbad

Diagnostic/Hospital

Address of Diagnostic/Hospital-

Baramuri, P.O. - Bishunpur Polytechnic

Appointment Date

13-08-2022

Preferred Time

09 15:AM

	Member Inform	nation	To the same
Booked Member Name	Age	Gender	Cost(In INR)
MR. MISHRA DILIP KUMAR	48	Male	Cashless
Total a	mount to be paid	Cashless	

We will get back to you with confirmation update shortly. Please find the package details as attached for your reference.

Package Name

Medi-Wheel Full Body Health Checkup Male Above 40 - Includes (40

Tests included in this Package Ecg. TSH, X-ray Chest, Stress Test (tmt)/ 2d Echo, Blood Sugar Postprandial, Psa(for Male), Dental Consultation, Creatinine, Serum, A:g Ratio, Blood Group, Total Cholesterol, Triglycerides, Fasting Blood Sugar, Ultrasound Whole Abdomen, Glycosylated Haemoglobin (hba1c), Hdl, Vldl, Urine Analysis, LDL, Total Protine, General Consultation, HDL/ LDL ratio, GGT(Gamma-glutamyl Transferase), Eye Check-up consultation, ALP (ALKALINE PHOSPHATASE), Uric Acid, AS1/ALT Ratio, Serum Protein, CBC with ESR, Stool Analysis, Urine Sugar Fasting, Urine Sugar PP, T3, T4, Cholesterol Total / HDL Ratio, BUN, BUN/Creatinine Ratio, Bilirubin Total & Direct and Indirect, Albumin, Globulin

V21-2022, Arcofemi Healthcare Limited.

bob World





2º









भारतीय विशिष्ट पहचान प्राधिकरण

Address:

अर्धांगिनी: दिलीप कुमार मिश्रा, कुवर सिंह कॉलोनी नास, मल्लिच्क प्रिटिंग वॉर्कस के पास, पोस्ट ऑफीस- चास, चास,

WFO: Dilip Kumar Mishra, Kuwar Singh Colony Chas, Near Mallick Printing Workas, post office chas, Chas, Bokaro, Jharkhand - 827013

3391 0725 0081

बोकारों,

आरखण्डी 8270.13 🖂 1800 300 1947



सुमन भिषा Suman Mishra जन्म तिथि/ DOB: 20/12/1981 महिला / FEMALE

3391 0725 0081


मेरा आधार, मेरी पहचान



दिलीप कुमार मिश्रा Dilip Kumar Mishra









Asarfi Hospital Limited.

Baramuri, P.O.-Bishunpur Polytechnic, Dhanbad(Jharkhand)

Phone: 03262295147 Fax: 08817844529

Email: asarfihospital@hotmail com

Medi Wheel Full Body Health Checkup

Bill No: AHL/Medi Wheel/2022/54

TIN NO.20861605701

Patient Details

Registration no : AUG22-24394 Patient Name

MR DILIP KUMAR MISHRA Age

50 Yrs


Address : CHAS BOKARO, JHARKHAND, INDIA

Bill Date : 20.08.2022

Gende: MALE Phone No.

Mobile No : 8102265035

SI.No.	Service(s) Name	Mobi	le No : 8100	2285035	
	Service(s) Name	Rate	Quantity	Discount	Total.
1	Medi Wheel Full Body Health Checkup abhove 40 Years (PACKAGE)	2100.00	1	0.00	2100.00
(Rupees	wo Thousand One Hundred Only)			Total Rs.	2100.00
	Prepared By :		Mr. Anikesi	Amount.	2100.00





Regd. No.

Examination:

Follow up:

Date :

Time :

OUT PATIENT DEPARTMENT

असर्फी हॉस्पीटल

: AUG22-24394

: MR. DILIP KUMAR MISHRA Mobile Patient Name 20-Aug-2022 1:47 pm Age/Sex

: CHAS , BOKARO - Jharkhand , INDIA Address : Dr. Uday Shankar MBBS, MD, D. Cardio., FCCS OPD Timing Doctor

Allergies :

History and complaints :

Ho head hauma No head ansight

Diagnosis:

MAI ARCHOH

Medicines Prescribed: Investigations:

T. Tonact 10 y 00 0 - 1 x 2 Month.
T. B-28 00 0 - 1 x 20 day.

Cashing tiped profile (Diet/ Lifestyle / Rehab)

*Prescription to be valid for 7 Days only.





© AHL/D/0085/2545/July/22

Signature of Doctor





(A Unit of Asarfi Hospital Ltd.)
Baramuri, Bishnupur Polytechnic, Dhanbad 828 130
Ph. No. 7808368888.9297862282.9234681514





	724	4-1-
	,	0/
T.		
		Medivheel

Name	MR. DILIP KUMAR MISHRA	Lab No:	1,845
Age	50 Yrs Sex Male	Collection Date:	13-Aug-2022

Doctor : Self-Walkin Collection Time : 1:59:15PM

Reg. No. : AUG22-24394 Reporting Date : 20-Aug-2022

Sub Dept. : Clinical Pathology Reporting Time : 3:06:55PM

Test Reference Range Result Routine Examination Of Urine CLEAR Appearance STRAW Colour 30 ml (Approx) Quantity 1.015 Specific Gravity NIL Albumin. XXBile Pigments XXBile Salts Ketone Bodies XXACIDIC Reaction (pH) NIL Sugar /hpf. NOT SEEN /hpf. Bacteria /hpf. NOT SEEN /hpf. Casts /hpf. NOT SEEN /hpf. Crystals 5-6 Epithelial Cells

Dhanbad's 1st NABH & NABL Certified Hospital & Lab

4-5 /hpf

NIL /hpf

PATHOLOGIST

/hpf

Typed by:

Pus Cells

RBC

Checked by:

Condition of Laboratory Testing & Reporting

1 (if is presumed that the testis) performed are on the specimen(s) (Sample(s) belonging to the patient named or identified and the verification of the particulars have been carried out by the patient or half the patient that the testis) performed are on the specimen(s) (Sample(s)/2)Laboratory investigations are only tool to facilitate in amining at diagnosis and should be clinically considered. (3) Testis results are possible to the point of generation of the said specimen(s) (Sample(s)/2)Laboratory investigations are only tool to facilitate in amining at diagnosis and should be clinically considered to the point of generation of the sample of the sample distribution from the particular to the point of generation form (5) The Fossible of the requested less (c)Specimen quality is unsatisfactory. (d) There is a discrepancy between the label on the specimen outsides and the last the assay technology. (7) in case of query powers that and also from time to time for the same patient. (6) The results of a laboratory test are dependent on the quality of the sample as well as the assay technology. (7) in case of query testing the patient of the patien



(A Unit of Asarfi Hospital Ltd.)

Baramuri, Bishnupur Polytechnic, Dhanbad 628 130 Ph No 7808368888.9297862282.9234681514







Madiwheel

			Stool - Routine		-
	Test		Result	Reference	Range
		al Pathology		Reporting Time :	3:07:12PM
Reg. No.				Reporting Date :	20-Aug-2022
Doctor	Self-W			Collection Time:	1:59:28PM
Age	50 Yrs		ale	Collection Date:	13-Aug-2022
			вика	Lab No:	1,848
Name	MR. DI	LIP KUMAR MI	aun s	- Figure	Address

Sub Dept. : Clinical Pathology	Rep	orting	Time :	3:07:12P
Test	Result		Reference	Range
Form & Consistency	Stool - Routine SEMISOLID			
Colour	YELLOWISH			
Reaction (pH)	ALKALINE			
Occult Blood	NEGATIVE			
Protozoa	NOT FOUND			
Ova	PRESENT			
Epithelial Cells	2-3			
Pus Cells (Stool)	1-2			
Red Blood Cells (Stool)	NIL			
Vegetable Cells	NOT SEEN			
Yeast Cells	NOT SEEN			
Cyst (stool)	NOT SEEN			
Thyroid Harmones	T3 T4 TSH (Enzyme Immunoas	say)		
rs, rotal, Serum	0.95 ng/ml		0.74-1.79	ng/ml
T4, Total, Serum	7.34 ng/dl	,	4.7-12.8 n	g/dl
TSH, SERUM (Enzyme Immunoas:	2.22 µIU/ml	(0.25-5.00	μΙU/ml
PSA (Prostatic	Specific Antigen Test Tota	11)		
P.S.A.	0.86 ng/ml.	 C E	0.0 - 4.0 Border line 0.0 ng/ml	e 4.0 -
W M A C	4			•

HbA1C (Glycosylated Hb)

glycosylated Hb

5.1 %

4.6-6.2 %



Euronius III. Basturius Espanius Viumain phallisanii (BBII); Bago (ABIsa Pusadiaus Kronsusii Viumain (Aarisinii (BBII)); Bay (1923-1989)

THE BUTTLE STREET SECTION

RADIOLOGY REPORT



M

Patient Information			and the second of the second of
Patient Name	IMP DILLIP KLUMAF MISHRA	Patient ID	W44
Age Gender	SOY/MALE	IN Me	AV4 13 2522
Referring Doctor	DR SELF	Restor Date	AV 4.2022

X RAY CHEST

DINGS:

Both para hilar shadow in few nodules are seen.

Both costophrenic angles appear normal.

The tracheal lucency is centrally placed.

The mediastinal and diaphragmatic outlines appear normal

The heart shadow is normal.

The bony thoracic cage and soft tissues are normal.

IMPRESSION:

Both para hilar shadow in few nodules are seen.

Byl

∠r. Kajal Agarwal

MD Radiology(MPMC-18472)

Consultant Radiologist

MR DILP GUMAR MISHRA 50HM DR 38JF





(A Unit of Asart Hospital Ltd.)

Baramuri, Bishnupur Polytechnic, Dhanbad 828 130 Ph. No. 7808368888.9297862282.9234681514



7		245		MBG1 William
	MR. DILIP KUMP		Lab No:	1,840
	50 Yrs Sex	Male	Collection Date	13-Aug-2022
	Self-Walkin		Collection Time	1:58:48PM
Req. No.	AUG22-24394		Reporting Date	14-Aug-2022
			Reporting Time	10:51:27AM
	Clinical Patho	Result		ce Range
Te	st	Liver Function Test ((LFT)	
Bilirub	in (Total)	0.4 mg/dl	0.2 - 1	.0 mg/dl
	in (Direct)	0.2 mg/dl	0 - 0.2	mg/dl
	in (Indirect)	0.2 mg/dl	0.2 - 0	.8 mg/dl
SGOT		24.9 IU/L	< 40 IU,	/L
SGPT		17.5 IU/L	< 49 IU/	[/] L
	Phosphatase	217.5 IU/L	70-306]	IU/L
Total Pr		8.5 g/dl	6.5 - 8.	5 g/dl
A.bumin		4.8 g/dl	3.5 - 5.	5 g/dl
Globulin		3.7 g/dl	1.5 - 3.	5 g/dl
- Gamma-GT		37.1 U/L	0-55 U/L	
	Blood	Glucose - Fasting, Post	tprandial	
Blood Glu	cose Fasting	113.9 mg/dl	60 - 110	mg/dl •
Blood Glu		lial 118.6 mg/dl	70-140 m	g/dl
the state of the s		nones T3 T4 TSH (Enzyme	Immunoassay)	
T3, Total		0.95 ng/ml	0.74-1.79	9 ng/ml
T4, Total	, Serum	7.34 ng/dl	4.7-12.8	ng/dl
TSH, SERU	M (Enzyme Immu	noas: 2.22 µIU/ml	0.25-5.00	μIU/ml
	DEA / Pros	tatic Specific Antigen	Test Total)	
e.S.A.	73R (1103	0.86 ng/ml.	0.0 - 4.0 Border li 10.0 ng/m	ne 4.0 -
, ycosylat		HbA1C (Glycosylated Hb)	<u>)</u> 4.6-6.2 ક	

Condition of Laboratory Testing & Reporting

This presented that the test(s) performed are on the specimen(s) (Sample(s) belonging to the patient named or identified and the verification of the particulars have been carried out by the patient or his her patient has been patient or his her patient or his her patient or his her patient or his her patient has been patient (f). The results of a laboratory test are dependent on the quality of the sample as well as the assay technology. (7) In case of queries her patient his her patient or his her patient has been patient (f). The results of a laboratory test are dependent on the quality of the sample as well as the assay technology. (7) In case of queries have been patient of his her patient has her patient his her patient has her patient has her patient her his her patient has her patient his her patient has her patient his her patient has her patient her patient has her patient his her patient his her patient has her patient his her pati



(A Unit of Asarft Hospital Ltd.) Baramun, Bishnupur Polytechnic, Dhanbad 828 130 Ph. No. 7808366668,9297862282,9234661614





Madiwheel

1901	MR. DILIP KUMAR MISHRA	Lab No:	1,832
, de	50 Yrs Sex Male	Collection Date	13-Aug-2022
outor	Self-Walkin	Collection Time	1:58:07PM
Reg. No.	AUG22-24394	Reporting Date	14-Aug-2022

ub	Dept. Haemato	logy	Reporting	Time	10:51:27A
	Test	Result		Reference Ra	nge
	E.S.R. (Westergre	en) ESR 27 mm/hr		0 - 20 mm/hr	
	Haemoglobin	<u>свс</u> 17.0 g/dl		13 - 18 g/dl	
	Red Blood Cells	Count 5.90 / cumm		4.0 - 6.0 /	cumm
	TOTAL COUNT OF	PLATELET 1.77 lakhs/cumm	ı	1 - 4 lakhs/	cumm
	Total WBC Count	7,900 /cumm		4000 - 11000	/cumm
	Neutrophils	68 %		55 - 75 %	
	Lymphocytes	28 %		15 - 30 %	
	Eosinophils	01 %		1 - 6 %	
	Monocytes	03 %		2 - 10 %	
	Basophils	00 %		0 - 1 %	
	PCV,	50.1 %		40 - 54 %	
	MCV	84.8 cu-microns	,	80 - 99 cu-m	icrons
7	MCHC	34.0 %		32 - 38 %	
		Blood Grouping			
,	ABO Group	"O"			
	Rh (Factor)	POSITIVE			
	Blood Urea Nitro	bgen 6.5 mg/dl		5 - 20 mg/dl	

Condition of Laboratory Testing & Reporting

(1)It is presumed that the test(s) performed are on the specimen(s) /Sample(s) belonging to the patient named or identified and the verification of the particulars have been carried out by the patient or his/her representative at the point of generation of the said specimen(s) /Sample(s) (2) Laboratory investigations are only tool to facilitate in arriving at diagnosis and should be clinically correlated. (3) Tests regulates results are not valid for medicine legal Purposes (4) (Float requested might not be performed due to following Reason: (a) Specimen received is insufficient or inappropriate. (haemotysed/clotted/lipemic etc.) (b) Incorrect specimen type for requested test. (c) Specimen quality is unsatisfactory. (d) There is a discrepancy between the label on the specimen container and the Name on the test requisition form. (5) The Results of the Test May vary from tab and also from time to time for the same patient. (6) The results of aboratory test are dependent on the quality of the sample as well as the assay technology. (7) In case of queries the present of the second of the patient of the



(A Unit of Asarfi Hospital Ltd.)

Baramuri, Bishnupur Polytechnic, Dhanbad 828 130 Ph. No.: 7808368888,9297862282,9234681514



1	7				Mediwheel
-	vanic		MR. DILIP KUMAR MISHRA	Lab No:	1,840
,	Vde		50 Yrs Sex Male	Collection Date	13-Aug-2022
	octor		Self-Walkin	Collection Time	1:58:48PM
	Reg. No.	:	AUG22-24394	Reporting Date	14-Aug-2022
	Bub Dept.	÷	Biochemistry	Reporting Time :	10:51:27AM
		To	s+		

	Test	Result	Reference Range
		Lipid Profile	
	Serum Cholesterol	212.0 mg/dl	150 - 250 mg/dl
	Sorum Triglyceride	272.0 mg/dl	50-190 mg/dl
8	HDL Cholesterol	67.0 mg/dl	. 35 - 55 mg/dl
	HDL Cholesterol	91.0 mg/dl	Upto 160 mg/dl
	VLDL Cholesterol	54.0 mg/dl	Upto 60 mg/dl

Dhanbad's 1st NABH & NABL Certified Hospital & Lab

PATHOLOGIST

yped by:

Checked by:

(1) It is presumed that the test(s) performed are on the specimen(s)/Sample(s) belonging to the patient named or identified and the verification of the particulars have been carried out by the patient or his/her representative at the point of generation of the said specimen(s)/Sample(s)/2/Laboratory investigations are only tool to facilitate in arriving at diagnosis and should be clinically correlated. (3) Tests results and valid for medicio legal Purposes (4) February representative at the point of generation of the said specimen in eight not be performed due to following Reason: (a)Specimen received is insufficient or inappropriate. (naemolysed/cotted/lipermic etc.) (b) lincorned speciment type for requested test. (c)Specimen quality is unsatisfactory. (d) There is a discrepancy between the label on the specimen container and the Name on the test requisition form. (5) The Results of the Test May vary from this bind also from time to time for the same patient. (i) The results of a laboratory test are dependent on the quality of the sample as well as the assay technology. (7) in case of querier or unexpected test results please call at ±15 12/97/86/2762. Email-tabasarifi@gmail.com



(A Unit of Asarfi Hospital Ltd.)

Baramuri, Bishnupur Polytechnic, Dhanbad 828 130 Ph. No.: 7808368888,9297862282,9234681514







MR. DILIP KUMAR MISHRA	Lab No:	1,840
50 Yrs Sex: Male	Collection Date	13/8/2022
Self-Walkin	Collection Time	1:58 pm
AUG22-24394	Reporting Date	14/8/2022
	Reporting Time	10:53 am

		KFT Panel	
		Blood Urea	
	Blood Urea	14.7 mg/dl	10-40 mg/dl
	¥	Serum Uric Acid	
	Uric Acid	5.6 mg/dl	3.0 - 7.0 mg/dl
7		Serum Calcium	
1	Calcium	10.6 mg/dl	8.7 - 11 mg/dl
		Serum Potassium(K), Sodium (Na)	- /-
	Sodium	143.6 mmol/L	133 - 155 mmol/L
	Potassium	3.9 mmol/L	3.5 - 5.5 mmol/L
		Serum Choride (Cl)	
	Chlorides	109.6 mmol/L	96 - 108 mmol/L
		Serum Creatinine	
	·S.Creatinine	0.4 mg/dl	0.7-1.4 mg/dl
		Serum Phosphorus	
	Phosphorus	3.9 mg/dl	2.5 - 5.5 mg/dl
	Ellospiloras		Lag

Dr.N.N.SINGH MD(PATH)
PATHOLOGIST

Condition of Laboratory Testing & Reporting

(1) it is presumed that the test(s) performed are on the speciment(s) /Sample(s) belonging to the patient name or identified and the Vertical-Not vita positions and should be clinically correlated. (3) Tests results are representative at the point of generation of the said speciment(s) / Sample(s)(2)L aboratory investigations are only tool to facilitate in arriving at disapposis and should be clinically correlated. (3) Tests requested in the same patient of the performed due to following Reason: (a) Specimen received is if sufficient or inappropriate. (haemolysed/clotted-lipemic etc.) (b) Incorrect not valid for medical legal Purposes; (4) Fest requested might not be performed due to following Reason: (a) Specimen received is if sufficient or inappropriate. (haemolysed/clotted-lipemic etc.) (b) Incorrect not valid for medical legal Purposes; (4) Fest requested might not be performed due to following Reason: (a) Specimen received is if sufficient or inappropriate. (haemolysed/clotted-lipemic etc.) (b) Incorrect not valid for medical part of the same of the same of the same patient. (b) There is a discrepancy between the label on the specimen; and the Name on the test requisition form. (5) The Results of specimen type for requested test. (c) Specimen quality is unsatisfactory. (d) There is a discrepancy between the label on the specimen; and the Name on the test requisition form. (5) The Results of specimen type for requested test. (c) Specimen quality is unsatisfactory. (d) There is a discrepancy between the label on the specimen; and the Name on the test requisition form. (5) The Results of specimen type for requisition form.

CBN - U85110.JH2805PUC0118

Reg. No.	24394	Ref. Dr.	SELF
Name	MR. DILIP KR MISHRA	Study	USG WHOLE ABDOMEN
Age & Sex	50Y/M	Rep Date	20.08.2022

USG WHOLE ABDOMEN

: Liver is enlarged in size and measures 16.6cm. It appears normal LIVER

in echotexture. No obvious focal lesion is seen. IHBR are not

dilated.

: GB is well distended. No obvious calculus or mass lesion is seen. GALL BLADDER

The wall thickness is normal.

: CBD is normal in course & caliber. **CBD**

: PV is normal in course & caliber. PV

: Pancreas is normal in size, shape & echotexture. Peripancreatic **PANCREAS**

soft tissues appear normal. MPD is not dilated.

: Spleen is normal in shape, size & echotexture. It measures 11.7 cm **SPLEEN**

in size.

: The right kidney measures 10.8 x 4.1cm. The left kidney measures KIDNEYS

11.5 x 5.5cm. Both kidneys are normal in shape, size & position. Corticomedullary normal. system is pelvicalyceal

differentiation is maintained. No focal lesion is seen.

: Urinary bladder is well distended. No obvious calculus or mass URINARY BLADDER

lesion is seen. The wall thickness is normal.

: Prostate is normal in size, shape & echotexture. It measures 3.3 x **PROSTATE**

3.9 x 3.1cm in size (volume – 21.8gram).

No ascites or retroperitoneal lymphadenopathy is seen. OTHERS

Hepatomegaly. **IMPRESSION**

Clinical correlation is suggested.

Dr. VAISHALI PATEL MBBS, DNB (Radio-diagnosis) Consultant Radiologist



MEDICA Heart Institute

A Unit of Asarfi Hospital Limited, Dhanbad



ECHOCARDIOGR

Name: MR DILIP KUMAR MISHRA

Sex: Male

Date: 08/13/2022

2D & M-MODE	MEASUREMENTS	2D & M-MOD	E CALCULATIONS
IVSd LVIDd LVPWd IVSs LVIDs Ao Diam	1.0 cm 4.9 cm 1.0 cm 1.5 cm 3.2 cm 3.3 cm	EDV(Teich) ESV(Teich) EF(Teich) %FS SV(Teich) LVd Mass RWT	112 ml 40 ml 64 % 35 % 72 ml 195.78 g 0.40
LA Diam	3.3 cm	I A/Ao	1.00

MITRAL VALVE

TRICUSPID VALVE

 $0.80 \, \text{m/s}$ MV E Vel 192 ms MV DecT 4.2 m/s2 MV Dec Slope $0.80\,\mathrm{m/s}$ MV A Vel 1.00 MV E/A Ratio $0.08\,\mathrm{m/s}$ E' 9.96 E/E'

AORTIC VALVE

PULMONARY VALVE

PV Vmax PV maxPG

1.20 m/s 5.74 mmHg

COMMENTS:

- NORMAL SIZE CARDIAC CHAMBERS
- NO LVRWMA
- NORMAL LV SYSTOLIC FUNCTION (EF-65%)
- GRADE I DIASTOLIC DYSFUNCTION
- NO MR, AR, NO TR
- IAS, IVS INTACT
- NO CLOT, PE
- IVC NORMAL

IMPRESSION:

- NORMAL SIZE CARDIAC CHAMBERS
- NO LVRWMA
- NORMAL LV SYSTOLIC FUNCTION (EF-65%)
- GRADE I DIASTOLIC DYSFUNCTION

DR.S.H CHAVAN (CONSULTANT CARDIOLOGIST)

TECH. SIG

ME ALLED KUMAR, MISHRA		YI	DULAK SUM	ADULAR SUMMARY KEPOKI	KT	A control of			
APR GOODS AT				CCE	70001	Total Exercise time:	time: 6:14	2	25.0 mm/s
(i): 000024054	30years Caucasian	Male		X BP. *** **	m100% of ma.	Max BP *** *** Max BP *** *** Maximum workload:	bpm kload: 7.3METS		10.0 mm m v 100hz
13.Aug-2022 16:59:00			Cor	Comments:		Leg discomint			
	Referred by. DR S H CHAVAN								
	752								
Phase	Stage	Time in	Speed	Grade	WorkLoad			RPP	
Name	Name	Stage	(mph)	3,		(pbm)	mmHg	(x100)	
PRETEST	SUPINE	1:18	0.8	0.0	1.3	109			
EXERCISE	STAGE 1	3.00	1.7	10.0	4.6	137			
	STAGE 2	3:00	2.5	12.0	0.7	164			
	STAGE 3	0:14	3.4	14.0	7.3	167			
RECOVERY	1800	1.16	ж. ж	* *	1.0	118			
					0				
			7	morphin	رق				
				05.7	Lemis				
			of second						
					J				
			1						
			THU ON THE						
		131							
			-						
Techmeian:				Unconfirmed					
J. N 205	1828.021	Wibel Cie	MI CE	_		PRINTED IN U.S.A.	MAC55 010B		

