

Name :Mr SREEDHAR J S

Age / Sex :45 Years/Male

Ref. Dr :

**Reg.Location** :G B Road, Thane West Main Centre

p

 $\mathbf{E}$ 

R

P

:27-Nov-2021 / 09:51

O

R

:27-Nov-2021 / 12:26 :27-Nov-2021 / 12:26

### X-RAY CHEST PA VIEW

Reg.Date

Reported

Printed

Both lung fields are clear.

Both costo-phrenic angles are clear.

The cardiac size and shape are within normal limits.

The domes of diaphragm are normal in position and outlines.

The skeleton under review appears normal.

### **IMPRESSION:**

NO SIGNIFICANT ABNORMALITY IS DETECTED.

----End of Report----

Dr. Devendra Patil MBBS, MD ( Radio-Diagnosis) Consultan Radiologist MMC - 2013/02/0165

http://202.143.96.162/Suburban/Viewer?ViewerType=3&AccessionNo=2021112709050854 Page 1 to 1



Name : MR. SREEDHAR J S

Age / Gender : 45 Years / Male

Consulting Dr. : -

Reg. Location

• -

: G B Road, Thane West (Main Centre)



Use a QR Code Scanner Application To Scan the Code

: 27-Nov-2021 / 09:04

Hexokinase

**Reported** :27-Nov-2021 / 11:15

## MEDIWHEEL FULL BODY HEALTH CHECKUP MALE ABOVE 40/TMT BLOOD SUGAR REPORT

<u>PARAMETER</u> <u>RESULTS</u> <u>BIOLOGICAL REF RANGE</u> <u>METHOD</u>

GLUCOSE (SUGAR) FASTING, 127.8 Non-Diabetic: < 100 mg/dl Impaired Fasting Glucose:

100-125 mg/dl

Collected

Diabetic: >/= 126 mg/dl

\*Sample processed at SUBURBAN DIAGNOSTICS (INDIA) PVT. LTD G B Road Lab, Thane West
\*\*\* End Of Report \*\*\*









ADDRESS: 2<sup>nd</sup> Floor, Aston, Sundervan Complex, Above Mercedes Showroom, Andheri West - 400053

HEALTHLINE - MUMBAI: 022-6170-0000 | OTHER CITIES: 1800-266-4343

For Feedback - customerservice@suburbandiagnostics.com | www.suburbandiagnostics.com

Page 1 of 2



Name : MR.SREEDHAR J S

: 45 Years / Male Age / Gender

Consulting Dr. : -

Reg. Location

: G B Road, Thane West (Main Centre)

Authenticity Check

Use a OR Code Scanner Application To Scan the Code

: 27-Nov-2021 / 09:04

:27-Nov-2021 / 11:09

Westergren

#### MEDIWHEEL FULL BODY HEALTH CHECKUP MALE ABOVE 40/TMT **ERYTHROCYTE SEDIMENTATION RATE (ESR)**

**RESULTS PARAMETER** 

**BIOLOGICAL REF RANGE METHOD** 

Collected

Reported


ESR, EDTA WB-ESR 3 2-15 mm at 1 hr. \*Sample processed at SUBURBAN DIAGNOSTICS (INDIA) PVT. LTD G B Road Lab, Thane West

\*\*\* End Of Report \*\*\*









ADDRESS: 2nd Floor, Aston, Sundervan Complex, Above Mercedes Showroom, Andheri West - 400053

HEALTHLINE - MUMBAI: 022-6170-0000 | OTHER CITIES: 1800-266-4343

For Feedback - customerservice@suburbandiagnostics.com | www.suburbandiagnostics.com

Page 2 of 2



Name : MR.SREEDHAR J S

Age / Gender : 45 Years / Male

Consulting Dr.

Reg. Location

: G B Road, Thane West (Main Centre)

Authenticity Check

Use a OR Code Scanner Application To Scan the Code

Collected

Reported

: 27-Nov-2021 / 09:04

:27-Nov-2021 / 12:04

#### MEDIWHEEL FULL BODY HEALTH CHECKUP MALE ABOVE 40/TMT

CBC (Complete Blood Count), Blood			
<u>PARAMETER</u>	<b>RESULTS</b>	<b>BIOLOGICAL REF RANGE</b>	<u>METHOD</u>
RBC PARAMETERS			
Haemoglobin	13.3	13.0-17.0 g/dL	Spectrophotometric
RBC	5.01	4.5-5.5 mil/cmm	Elect. Impedance
PCV	40.1	40-50 %	Measured
MCV	80	80-100 fl	Calculated
MCH	26.6	27-32 pg	Calculated
MCHC	33.2	31.5-34.5 g/dL	Calculated
RDW	15.1	11.6-14.0 %	Calculated
WBC PARAMETERS			
WBC Total Count	7400	4000-10000 /cmm	Elect. Impedance
WBC DIFFERENTIAL AND A	BSOLUTE COUNTS		
Lymphocytes	32.1	20-40 %	
Absolute Lymphocytes	2375.4	1000-3000 /cmm	Calculated
Monocytes	6.3	2-10 %	
Absolute Monocytes	466.2	200-1000 /cmm	Calculated
Neutrophils	59.1	40-80 %	
Absolute Neutrophils	4373.4	2000-7000 /cmm	Calculated
Eosinophils	2.5	1-6 %	
Absolute Eosinophils	185.0	20-500 /cmm	Calculated
Basophils	0.0	0.1-2 %	
Absolute Basophils	0.0	20-100 /cmm	Calculated

WBC Differential Count by Absorbance & Impedance method/Microscopy.

#### **PLATELET PARAMETERS**

Platelet Count	222000	150000-400000 /cmm	Elect. Impedance
MPV	9.3	6-11 fl	Calculated
PDW	16.8	11-18 %	Calculated

#### **RBC MORPHOLOGY**

Immature Leukocytes

Hypochromia	-
Microcytosis	-
Macrocytosis	-

ADDRESS: 2nd Floor, Aston, Sundervan Complex, Above Mercedes Showroom, Andheri West - 400053

HEALTHLINE - MUMBAI: 022-6170-0000 | OTHER CITIES: 1800-266-4343

For Feedback - customerservice@suburbandiagnostics.com | www.suburbandiagnostics.com



Name : MR.SREEDHAR J S

Age / Gender : 45 Years / Male

Consulting Dr. : - Collected : 27-Nov-2021 / 09:04

Reg. Location : G B Road, Thane West (Main Centre) Reported :27-Nov-2021 / 11:09

Anisocytosis -

Poikilocytosis -

Polychromasia -

Target Cells -

Basophilic Stippling -

Normoblasts -

Others Normocytic, Normochromic

WBC MORPHOLOGY -

PLATELET MORPHOLOGY -

COMMENT -

Specimen: EDTA Whole Blood


ESR, EDTA WB-ESR 3 2-15 mm at 1 hr. Westergren

\*Sample processed at SUBURBAN DIAGNOSTICS (INDIA) PVT. LTD G B Road Lab, Thane West
\*\*\* End Of Report \*\*\*









Authenticity Check

Use a OR Code Scanner

Application To Scan the Code

ADDRESS: 2<sup>rd</sup> Floor, Aston, Sundervan Complex, Above Mercedes Showroom, Andheri West - 400053

HEALTHLINE - MUMBAI: 022-6170-0000 | OTHER CITIES: 1800-266-4343

For Feedback - customerservice@suburbandiagnostics.com | www.suburbandiagnostics.com

Page 2 of 13



Name : MR.SREEDHAR J S

Age / Gender : 45 Years / Male

Consulting Dr. : -

• - - . \_ . \_ .

**Reg. Location**: G B Road, Thane West (Main Centre)



Use a QR Code Scanner Application To Scan the Code

: 27-Nov-2021 / 09:04

Hexokinase

Hexokinase

**Reported** :27-Nov-2021 / 12:32

#### MEDIWHEEL FULL BODY HEALTH CHECKUP MALE ABOVE 40/TMT

<u>PARAMETER</u> <u>RESULTS</u> <u>BIOLOGICAL REF RANGE</u> <u>METHOD</u>

GLUCOSE (SUGAR) FASTING, 127.8 Non-Diabetic: < 100 mg/dl Impaired Fasting Glucose:

100-125 mg/dl

Diabetic: >/= 126 mg/dl

Collected

GLUCOSE (SUGAR) PP, Fluoride 144.4 Non-Diabetic: < 140 mg/dl

Plasma PP/R Impaired Glucose Tolerance:

140-199 mg/dl

Diabetic: >/= 200 mg/dl


Urine Sugar (Fasting)AbsentAbsentUrine Ketones (Fasting)AbsentAbsent

\*Sample processed at SUBURBAN DIAGNOSTICS (INDIA) PVT. LTD G B Road Lab, Thane West  $^{***}$  End Of Report  $^{***}$ 









ADDRESS: 2<sup>rd</sup> Floor, Aston, Sundervan Complex, Above Mercedes Showroom, Andheri West - 400053

HEALTHLINE - MUMBAI: 022-6170-0000 | OTHER CITIES: 1800-266-4343

For Feedback - customerservice@suburbandiagnostics.com | www.suburbandiagnostics.com

Page 3 of 13



Name : MR.SREEDHAR J S

Age / Gender : 45 Years / Male

Consulting Dr. : -Collected : 27-Nov-2021 / 09:04

: G B Road, Thane West (Main Centre) Reported :27-Nov-2021 / 16:26 Reg. Location

Authenticity Check

Use a OR Code Scanner Application To Scan the Code

Calculated

#### MEDIWHEEL FULL BODY HEALTH CHECKUP MALE ABOVE 40/TMT **GLYCOSYLATED HEMOGLOBIN (HbA1c)**

mg/dl

#### **BIOLOGICAL REF RANGE PARAMETER RESULTS** METHOD Glycosylated Hemoglobin **HPLC** 6.9 Non-Diabetic Level: < 5.7 % (HbA1c), EDTA WB - CC Prediabetic Level: 5.7-6.4 % Diabetic Level: >/= 6.5 %

Estimated Average Glucose (eAG), EDTA WB - CC

#### Intended use:

In patients who are meeting treatment goals, HbA1c test should be performed at least 2 times a year

151.3

- In patients whose therapy has changed or who are not meeting glycemic goals, it should be performed quarterly
- For microvascular disease prevention, the HbA1C goal for non pregnant adults in general is Less than 7%.

#### Clinical Significance:

- HbA1c, Glycosylated hemoglobin or glycated hemoglobin, is hemoglobin with glucose molecule attached to it.
- The HbA1c test evaluates the average amount of glucose in the blood over the last 2 to 3 months by measuring the percentage of glycosylated hemoglobin in the blood.

#### Test Interpretation:

- The HbA1c test evaluates the average amount of glucose in the blood over the last 2 to 3 months by measuring the percentage of Glycosylated hemoglobin in the blood.
- HbA1c test may be used to screen for and diagnose diabetes or risk of developing diabetes.
- To monitor compliance and long term blood glucose level control in patients with diabetes.
- Index of diabetic control, predicting development and progression of diabetic micro vascular complications.

#### Factors affecting HbA1c results:

Increased in: High fetal hemoglobin, Chronic renal failure, Iron deficiency anemia, Splenectomy, Increased serum triglycerides, Alcohol ingestion, Lead/opiate poisoning and Salicylate treatment.

Decreased in: Shortened RBC lifespan (Hemolytic anemia, blood loss), following transfusions, pregnancy, ingestion of large amount of Vitamin E or Vitamin C and Hemoglobinopathies

Reflex tests: Blood glucose levels, CGM (Continuous Glucose monitoring)

References: ADA recommendations, AACC, Wallach's interpretation of diagnostic tests 10th edition.

\*Sample processed at SUBURBAN DIAGNOSTICS (INDIA) PVT. LTD CPL, Andheri West \*\*\* End Of Report \*\*\*







L C. Salvin Dr.LEENA SALUNKHE M.B.B.S, DPB (PATH) **Pathologist** 

ADDRESS: 2nd Floor, Aston, Sundervan Complex, Above Mercedes Showroom, Andheri West - 400053

HEALTHLINE - MUMBAI: 022-6170-0000 | OTHER CITIES: 1800-266-4343

For Feedback - customerservice@suburbandiagnostics.com | www.suburbandiagnostics.com



Name : MR. SREEDHAR J S

Age / Gender : 45 Years / Male

Consulting Dr. : -

Reg. Location

: G B Road, Thane West (Main Centre)

Authenticity Check

Use a QR Code Scanner Application To Scan the Code

Application To Scan the Code : 27-Nov-2021 / 09:04

**Reported** :27-Nov-2021 / 14:39

# MEDIWHEEL FULL BODY HEALTH CHECKUP MALE ABOVE 40/TMT PROSTATE SPECIFIC ANTIGEN (PSA)

<u>PARAMETER</u>

**RESULTS** 

0.279

BIOLOGICAL REF RANGE

0.03-2.5 ng/ml

Collected

METHOD ECLIA

TOTAL PSA, Serum

PSA is detected in the serum of males with normal, benign hyper-plastic, and malignant prostate tissue.

- 2. The percentage of Free PSA (FPSA) in serum is described as being significantly higher in patients with BPH than in patients with prostate cancer.
- Calculation of the ratio of Free to Total PSA (ie. FPSA/TPSA), has been suggested as way of improving the differentiation of BPH and Prostate cancer.

\*Sample processed at SUBURBAN DIAGNOSTICS (INDIA) PVT. LTD CPL, Andheri West
\*\*\* End Of Report \*\*\*







Dr.ANUPA DIXIT
M.D.(PATH)
Consultant Pathologist & Lab Director

ADDRESS: 2<sup>nd</sup> Floor, Aston, Sundervan Complex, Above Mercedes Showroom, Andheri West - 400053

HEALTHLINE - MUMBAI: 022-6170-0000 | OTHER CITIES: 1800-266-4343

For Feedback - customerservice@suburbandiagnostics.com | www.suburbandiagnostics.com

Page 5 of 13



Name : MR.SREEDHAR J S

: 45 Years / Male Age / Gender

Consulting Dr. Collected Reported

: G B Road, Thane West (Main Centre) Reg. Location



Use a OR Code Scanner Application To Scan the Code

: 27-Nov-2021 / 09:04

:27-Nov-2021 / 14:26

#### MEDIWHEEL FULL BODY HEALTH CHECKUP MALE ABOVE 40/TMT **EXAMINATION OF FAECES**

#### **BIOLOGICAL REF RANGE RESULTS PARAMETER**

#### PHYSICAL EXAMINATION

Colour Brown Brown Form and Consistency Semi Solid Semi Solid Mucus Absent Absent Blood Absent Absent

**CHEMICAL EXAMINATION** 

Reaction (pH) Acidic (6.0)

Occult Blood Absent Absent


#### **MICROSCOPIC EXAMINATION**

Protozoa Absent Absent Flagellates **Absent** Absent Ciliates Absent Absent **Parasites** Absent Absent Macrophages Absent Absent Mucus Strands Absent Absent Fat Globules Absent Absent RBC/hpf Absent Absent WBC/hpf Absent Absent Yeast Cells Absent **Absent Undigested Particles** Present + Concentration Method (for ova) No ova detected Absent Reducing Substances Absent









ADDRESS: 2nd Floor, Aston, Sundervan Complex, Above Mercedes Showroom, Andheri West - 400053

HEALTHLINE - MUMBAI: 022-6170-0000 | OTHER CITIES: 1800-266-4343

For Feedback - customerservice@suburbandiagnostics.com | www.suburbandiagnostics.com

Page 6 of 13

<sup>\*</sup>Sample processed at SUBURBAN DIAGNOSTICS (INDIA) PVT. LTD G B Road Lab, Thane West \*\*\* End Of Report \*\*\*



Name : MR.SREEDHAR J S

: 45 Years / Male Age / Gender

Consulting Dr. Collected

Reported : G B Road, Thane West (Main Centre) Reg. Location



Use a OR Code Scanner Application To Scan the Code

: 27-Nov-2021 / 09:04

:27-Nov-2021 / 12:43

### MEDIWHEEL FULL BODY HEALTH CHECKUP MALE ABOVE 40/TMT **URINE EXAMINATION REPORT**

<u>PARAMETER</u>	<u>RESULTS</u>	BIOLOGICAL REF RANGE	<u>METHOD</u>
PHYSICAL EXAMINATION			
Color	Pale yellow	Pale Yellow	-
Reaction (pH)	Acidic (5.0)	4.5 - 8.0	Chemical Indicator
Specific Gravity	1.020	1.010-1.030	Chemical Indicator
Transparency	Clear	Clear	-
Volume (ml)	20	-	-
<b>CHEMICAL EXAMINATION</b>			
Proteins	Absent	Absent	pH Indicator
Glucose	Absent	Absent	GOD-POD
Ketones	Absent	Absent	Legals Test
Blood	Absent	Absent	Peroxidase
Bilirubin	Absent	Absent	Diazonium Salt
Urobilinogen	Normal	Normal	Diazonium Salt
Nitrite	Absent	Absent	Griess Test
MICROSCOPIC EXAMINATION			
Leukocytes(Pus cells)/hpf	1-2	0-5/hpf	
Red Blood Cells / hpf	Absent	0-2/hpf	

Epithelial Cells / hpf 0-1


Casts Absent Absent Crystals **Absent Absent** Amorphous debris **Absent** Absent

Bacteria / hpf 1-2 Less than 20/hpf









ADDRESS: 2nd Floor, Aston, Sundervan Complex, Above Mercedes Showroom, Andheri West - 400053

HEALTHLINE - MUMBAI: 022-6170-0000 | OTHER CITIES: 1800-266-4343

For Feedback - customerservice@suburbandiagnostics.com | www.suburbandiagnostics.com

Page 7 of 13

<sup>\*</sup>Sample processed at SUBURBAN DIAGNOSTICS (INDIA) PVT. LTD G B Road Lab, Thane West \*\*\* End Of Report \*\*\*



Name : MR.SREEDHAR J S

Age / Gender : 45 Years / Male

Consulting Dr. : - Collected : 27-Nov-2021 / 09:04

Reg. Location : G B Road, Thane West (Main Centre) Reported :27-Nov-2021 / 12:54

# Use a QR Code Scanner Application To Scan the Code ected : 27-Nov-2021 / crted :27-Nov-2021 /

Authenticity Check

## MEDIWHEEL FULL BODY HEALTH CHECKUP MALE ABOVE 40/TMT BLOOD GROUPING & Rh TYPING

PARAMETER RESULTS

ABO GROUP AB

Rh TYPING Positive

NOTE: Test performed by Semi- automated column agglutination technology (CAT)

Specimen: EDTA Whole Blood and/or serum

#### Clinical significance:

ABO system is most important of all blood group in transfusion medicine

#### Limitations:

- ABO blood group of new born is performed only by cell (forward) grouping because allo antibodies in cord blood are of maternal origin.
- Since A & B antigens are not fully developed at birth, both Anti-A & Anti-B antibodies appear after the first 4 to 6 months of life. As a result, weaker reactions may occur with red cells of newborns than of adults.
- Confirmation of newborn's blood group is indicated when A & B antigen expression and the isoagglutinins are fully developed at 2 to 4 years of age & remains constant throughout life.
- Cord blood is contaminated with Wharton's jelly that causes red cell aggregation leading to false positive result
- The Hh blood group also known as Oh or Bombay blood group is rare blood group type. The term Bombay is used to refer the phenotype that lacks normal expression of ABH antigens because of inheritance of hh genotype.

#### Refernces:

- 1. Denise M Harmening, Modern Blood Banking and Transfusion Practices- 6th Edition 2012. F.A. Davis company. Philadelphia
- 2. AABB technical manual

\*Sample processed at SUBURBAN DIAGNOSTICS (INDIA) PVT. LTD G B Road Lab, Thane West
\*\*\* End Of Report \*\*\*







Dr.AMIT TAORI M.D ( Path ) Pathologist

ADDRESS: 2" Floor, Aston, Sundervan Complex, Above Mercedes Showroom, Andheri West - 400053

HEALTHLINE - MUMBAI: 022-6170-0000 | OTHER CITIES: 1800-266-4343

For Feedback - customerservice@suburbandiagnostics.com | www.suburbandiagnostics.com

Page 8 of 13



Name : MR.SREEDHAR J S

Age / Gender : 45 Years / Male

Consulting Dr. : -

Reg. Location

: G B Road, Thane West (Main Centre)

Authenticity Check

Use a QR Code Scanner Application To Scan the Code

Collected

Reported

: 27-Nov-2021 / 09:04

:27-Nov-2021 / 12:54

# MEDIWHEEL FULL BODY HEALTH CHECKUP MALE ABOVE 40/TMT LIPID PROFILE

<u>PARAMETER</u>	RESULTS	BIOLOGICAL REF RANGE	<u>METHOD</u>
CHOLESTEROL, Serum	165.7	Desirable: <200 mg/dl Borderline High: 200-239mg/dl High: >/=240 mg/dl	Enzymatic
TRIGLYCERIDES, Serum	62.9	Normal: <150 mg/dl Borderline-high: 150 - 199 mg/dl High: 200 - 499 mg/dl Very high:>/=500 mg/dl	GPO-POD
HDL CHOLESTEROL, Serum	42.1	Desirable: >60 mg/dl Borderline: 40 - 60 mg/dl Low (High risk): <40 mg/dl	Homogeneous enzymatic colorimetric assay
NON HDL CHOLESTEROL, Serum	123.6	Desirable: <130 mg/dl Borderline-high:130 - 159 mg/dl High:160 - 189 mg/dl Very high: >/=190 mg/dl	Calculated
LDL CHOLESTEROL, Serum	111.0	Optimal: <100 mg/dl Near Optimal: 100 - 129 mg/dl Borderline High: 130 - 159 mg/dl High: 160 - 189 mg/dl Very High: >/= 190 mg/dl	Homogeneous enzymatic colorimetric assay
VLDL CHOLESTEROL, Serum	12.6	< /= 30 mg/dl	Calculated
CHOL / HDL CHOL RATIO, Serum	3.9	0-4.5 Ratio	Calculated
LDL CHOL / HDL CHOL RATIO, Serum	2.6	0-3.5 Ratio	Calculated

<sup>\*</sup>Sample processed at SUBURBAN DIAGNOSTICS (INDIA) PVT. LTD G B Road Lab, Thane West  $^{***}$  End Of Report  $^{***}$ 









Dr.AMIT TAORI M.D ( Path ) Pathologist

ADDRESS: 2" Floor, Aston, Sundervan Complex, Above Mercedes Showroom, Andheri West - 400053

HEALTHLINE - MUMBAI: 022-6170-0000 | OTHER CITIES: 1800-266-4343

For Feedback - customerservice@suburbandiagnostics.com | www.suburbandiagnostics.com

Page 9 of 13



Name : MR. SREEDHAR J S

Age / Gender : 45 Years / Male

Consulting Dr. : -

**Reg. Location**: G B Road, Thane West (Main Centre)



Use a QR Code Scanner Application To Scan the Code

Collected

Reported

:27-Nov-2021 / 09:04

:27-Nov-2021 / 13:24

# MEDIWHEEL FULL BODY HEALTH CHECKUP MALE ABOVE 40/TMT KIDNEY FUNCTION TESTS


<u>PARAMETER</u>	<u>RESULTS</u>	BIOLOGICAL REF RANGE	<u>METHOD</u>
BLOOD UREA, Serum	24.8	12.8-42.8 mg/dl	Urease & GLDH
BUN, Serum	11.6	6-20 mg/dl	Calculated
CREATININE, Serum	0.67	0.67-1.17 mg/dl	Enzymatic
eGFR, Serum	136	>60 ml/min/1.73sqm	Calculated
TOTAL PROTEINS, Serum	6.9	6.4-8.3 g/dL	Biuret
ALBUMIN, Serum	4.6	3.5-5.2 g/dL	BCG
GLOBULIN, Serum	2.3	2.3-3.5 g/dL	Calculated
A/G RATIO, Serum	2.0	1 - 2	Calculated
URIC ACID, Serum	5.8	3.5-7.2 mg/dl	Uricase
PHOSPHORUS, Serum	3.9	2.7-4.5 mg/dl	Ammonium molybdate
CALCIUM, Serum	9.3	8.6-10.0 mg/dl	N-BAPTA
SODIUM, Serum	141	135-148 mmol/l	ISE
POTASSIUM, Serum	5.3	3.5-5.3 mmol/l	ISE
CHLORIDE, Serum	103	98-107 mmol/l	ISE

<sup>\*</sup>Sample processed at SUBURBAN DIAGNOSTICS (INDIA) PVT. LTD G B Road Lab, Thane West
\*\*\* End Of Report \*\*\*









Dr.AMIT TAORI M.D ( Path ) Pathologist

ADDRESS: 2nd Floor, Aston, Sundervan Complex, Above Mercedes Showroom, Andheri West - 400053

HEALTHLINE - MUMBAI: 022-6170-0000 | OTHER CITIES: 1800-266-4343

For Feedback - customerservice@suburbandiagnostics.com | www.suburbandiagnostics.com

Page 10 of 13



Name : MR. SREEDHAR J S

Age / Gender : 45 Years / Male

Consulting Dr. Collected : 27-Nov-2021 / 09:04

:27-Nov-2021 / 12:07 : G B Road, Thane West (Main Centre) Reported Reg. Location



Use a OR Code Scanner Application To Scan the Code

#### MEDIWHEEL FULL BODY HEALTH CHECKUP MALE ABOVE 40/TMT **THYROID FUNCTION TESTS**

<u>PARAMETER</u>	<u>RESULTS</u>	BIOLOGICAL REF RANGE	<u>METHOD</u>
Free T3, Serum	5.3	3.5-6.5 pmol/L	ECLIA
Free T4, Serum	17.5	11.5-22.7 pmol/L	ECLIA
sensitiveTSH, Serum	6.91	0.35-5.5 microIU/ml	ECLIA

#### Kindly correlate clinically.

A thyroid panel is used to evaluate thyroid function and/or help diagnose various thyroid disorders.

#### Clinical Significance:

- 1)TSH Values between 5.5 to 15 microIU/ml should be correlated clinically or repeat the test with new sample as physiological factors
- 2)TSH values may be trasiently altered becuase of non thyroidal illness like severe infections liver disease, renal and heart severe burns, trauma and surgery etc.

TSH	FT4 / T4	FT3 / T3	Interpretation
High	Normal	Normal	Subclinical hypothyroidism, poor compliance with thyroxine, drugs like amiodarone, Recovery phase of non-thyroidal illness, TSH Resistance.
High	Low	Low	Hypothyroidism, Autoimmune thyroiditis, post radio iodine Rx, post thyroidectomy, Anti thyroid drugs, tyrosine kinase inhibitors & amiodarone, amyloid deposits in thyroid, thyroid tumors & congenital hypothyroidism.
Low	High	High	Hyperthyroidism, Graves disease, toxic multinodular goiter, toxic adenoma, excess iodine or thyroxine intake, pregnancy related (hyperemesis gravidarum, hydatiform mole)
Low	Normal	Normal	Subclinical Hyperthyroidism, recent Rx for Hyperthyroidism, drugs like steroids & dopamine), Non thyroidal illness.
Low	Low	Low	Central Hypothyroidism, Non Thyroidal Illness, Recent Rx for Hyperthyroidism.
High	High	High	Interfering anti TPO antibodies, Drug interference: Amiodarone, Heparin, Beta Blockers, steroids & anti epileptics.

Diurnal Variation: TSH follows a diurnal rhythm and is at maximum between 2 am and 4 am, and is at a minimum between 6 pm and 10 pm. The variation is on the order of 50 to 206%. Biological variation: 19.7% (with in subject variation)

Reflex Tests: Anti thyroid Antibodies, USG Thyroid , TSH receptor Antibody. Thyroglobulin, Calcitonin

Limitations: Samples should not be taken from patients receiving therapy with high biotin doses (i.e. >5 mg/day) until atleast 8 hours following the last biotin administration.

#### Reference:

- 1.O.koulouri et al. / Best Practice and Research clinical Endocrinology and Metabolism 27(2013)
- 2.Interpretation of the thyroid function tests, Dayan et al. THE LANCET . Vol 357
- 3. Tietz , Text Book of Clinical Chemistry and Molecular Biology -5th Edition
- 4. Biological Variation: From principles to Practice-Callum G Fraser (AACC Press)

'Sample processed at SUBURBAN DIAGNOSTICS (INDIA) PVT. LTD G B Road Lab, Thane West







Amit Taon Dr.AMIT TAORI M.D (Path) **Pathologist** 

ADDRESS: 2nd Floor, Aston, Sundervan Complex, Above Mercedes Showroom, Andheri West - 400053

HEALTHLINE - MUMBAI: 022-6170-0000 | OTHER CITIES: 1800-266-4343

For Feedback - customerservice@suburbandiagnostics.com | www.suburbandiagnostics.com

Page 11 of 13



Name : MR. SREEDHAR J S

Age / Gender : 45 Years / Male

Consulting Dr. : -

**Reg. Location**: G B Road, Thane West (Main Centre)

Authenticity Check

Use a QR Code Scanner Application To Scan the Code

Collected:

Reported :

\*\*\* End Of Report \*\*\*

ADDRESS: 2nd Floor, Aston, Sundervan Complex, Above Mercedes Showroom, Andheri West - 400053

HEALTHLINE - MUMBAI: 022-6170-0000 | OTHER CITIES: 1800-266-4343

For Feedback - customerservice@suburbandiagnostics.com | www.suburbandiagnostics.com

Page 12 of 13



Name : MR. SREEDHAR J S

:45 Years / Male Age / Gender

Consulting Dr.

Reg. Location : G B Road, Thane West (Main Centre)



Use a OR Code Scanner Application To Scan the Code

Collected

Reported

:27-Nov-2021 / 09:04

:27-Nov-2021 / 12:36

### MEDIWHEEL FULL BODY HEALTH CHECKUP MALE ABOVE 40/TMT **LIVER FUNCTION TESTS**


<u>PARAMETER</u>	<u>RESULTS</u>	BIOLOGICAL REF RANGE	<u>METHOD</u>
BILIRUBIN (TOTAL), Serum	0.38	0.1-1.2 mg/dl	Diazo
BILIRUBIN (DIRECT), Serum	0.19	0-0.3 mg/dl	Diazo
BILIRUBIN (INDIRECT), Serum	0.19	0.1-1.0 mg/dl	Calculated
TOTAL PROTEINS, Serum	6.9	6.4-8.3 g/dL	Biuret
ALBUMIN, Serum	4.6	3.5-5.2 g/dL	BCG
GLOBULIN, Serum	2.3	2.3-3.5 g/dL	Calculated
A/G RATIO, Serum	2.0	1 - 2	Calculated
SGOT (AST), Serum	17.9	5-40 U/L	IFCC without pyridoxal phosphate activation
SGPT (ALT), Serum	18.7	5-45 U/L	IFCC without pyridoxal phosphate activation
GAMMA GT, Serum	25.2	3-60 U/L	IFCC
ALKALINE PHOSPHATASE, Serum	93.6	40-130 U/L	PNPP

<sup>\*</sup>Sample processed at SUBURBAN DIAGNOSTICS (INDIA) PVT. LTD G B Road Lab, Thane West \*\*\* End Of Report \*\*\*









M.D (Path) **Pathologist** 

ADDRESS: 2nd Floor, Aston, Sundervan Complex, Above Mercedes Showroom, Andheri West - 400053

HEALTHLINE - MUMBAI: 022-6170-0000 | OTHER CITIES: 1800-266-4343

For Feedback - customerservice@suburbandiagnostics.com | www.suburbandiagnostics.com

Page 13 of 13