



Rama Krishna Multispeciality Hospital

257-A, TALWANDI, KOTA (RAJ.) • Tel : 0744-3562955, M. 9414227325
www.ramakrishnahospital.com | Email : rxkota@gmail.com

Jaiira Banu

15/1/23

P-82

DoA - 1/1/79

AP-138/90

Mob 9680 27 7082

bt 140g

wt 48kg

Bmr 24.5

SpO₂ 98%

Chol I 300g
FF 75g

Abd - 76g

Vis 6/6 Color @

Test by

ENT-NAD

Skex - no color

JT Jaisankar

m. Jaisankar

डॉ. मानिका भार्गव
एम.बी.बी.एस., एम.डी.
रामाकृष्णा हॉस्पिटल
रजि. नं. 006313/22544


 भारत सरकार
 Government of India


 जतिनाबानो
 Jatinabano
 जन्म तिथि / DOB : 01/01/1979
 महिला / FEMALE



8589 7575 5917

जतिनाबानो

Yes
 डॉ. चंद्रा भागवत
 एम.बी.बी.एस.
 रामायणूष्मा हॉस्पिटल
 रजि. नं. 20382

Unique Identification Authority of India

8589 7575 5917



13 अम्बेडकर चौराहे पास, नावा, बूंदी, राजस्थान - 323801
 Address: Nahwa, Bundi, Rajasthan - 323801
 13 अम्बेडकर चौराहे पास, नावा, बूंदी, राजस्थान - 323801
 Telephone: - 323801



GOOD HEALTH LAB

RAMAKRISHNA HOSPITAL

(UNIT OF DR. L.K. BHARGAVA & SONS HUF)

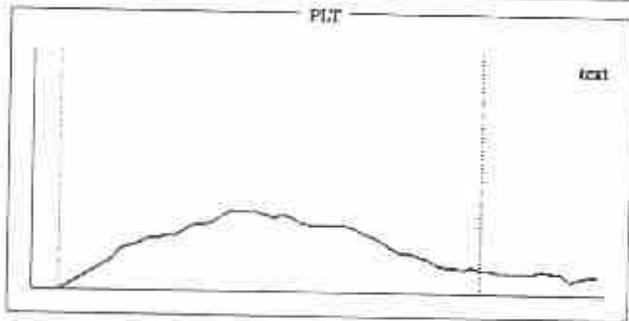
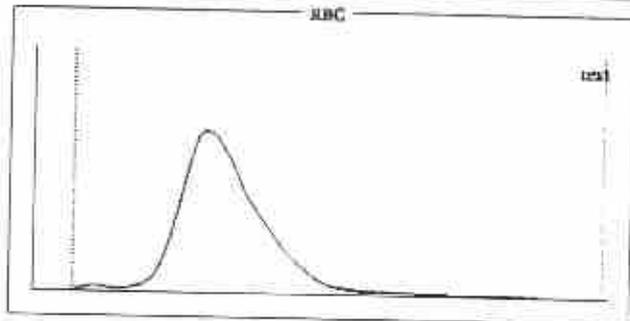



Name: JARINA BANO	Patient Report	PID: 16
Age: 43 Years	Gender: Female	Sample Mode: Whole Blood
Dr. Name: DR YASH		Sequence ID: 202301150013

Run Date: 15/01/2023

Printed ON: 15/01/2023 01:51:02 pm

Parameter	Result	Flags	Units	Limits
WBC	8		$\times 10^3 / \mu\text{L}$	4-10
LYMP#	3.2		$\times 10^3 / \mu\text{L}$	1-5
MID#	0.7		$\times 10^3 / \mu\text{L}$	0.1-1.5
GRAN#	4.1		$\times 10^3 / \mu\text{L}$	2-7
LYMP%	41.1	H	%	20-40
MID%	9.8		%	3-15
GRAN%	49.1		%	40-60
RBC	3.8	L	$\times 10^6 / \mu\text{L}$	3.8-4.8
HGB	14.4		g/dL	12-15
HCT	42		%	36.1-44.3
MCV	110.5	H	fL	83-103
MCH	37.8	H	pg	27-32
MCHC	34.2		g/dL	31.5-34.5
RDW-CV	15.7	H	%	11.6-15.4
RDW-SD	45.4		fL	39-46
PLT	266		$\times 10^3 / \mu\text{L}$	150-410
MPV	10.7		fL	5.9-12.3
PCT	0.284		%	0.22-0.44
PDW	16.1		%	8.3-25
PLCR	53.4	H	%	16.3-36.3
PLCC	142		$\times 10^3 / \mu\text{L}$	--



Histogram Flags:

?Monocytosis, ?Macrocytosis

Comments:

Dr. Preeti Pathak
 MD (Pathology)
 Reg. No: 24703/15880

Signature of Technician

Conditions of Reporting :

We use best of the kits from international Market & the quality control is done by putting up Fresh standard/Control with each running.
 The reported result are for information and for interpretation of the Referring Doctor only
 Results of tests may vary from laboratory to laboratory and also in some parameters time to time for the same patient.
 This report is not valid for any medico-legal purposes.
 Result of card test are limited by time of Reading the card.

Reg. 24703/15880

Signature of Pathologist

257-A, Sheela Chaudhary Road, Talwandi, KOTA-5 (Raj.)

Tel 0744-3562955, Mob.: 9414227325, 9610209797 | E-mail : rxkota@gmail.com



GOOD HEALTH LAB

RAMAKRISHNA HOSPITAL

(UNIT OF DR. L.K. BHARGAVA & SONS HUF)



PATIENT'S NAME: JARINA BANO

AGE/SEX : 43 Years/Female

LAB NO. : 0203

DATE : 15/01/2023

REF. BY : Dr. YASH BHARGAVA

HAEMATOTOLOGY

Test Name	Test Results	Normal Range
ESR	10 MM in 1st hr.	0-20 MM in 1st hr.
Blood Group Rh Factor		
TEST	RESULT	
BLOOD GROUP	= "AB	
Rh FACTOR	= POSITIVE	

BIO-CHEMISTRY

Test Name	Test Results	Normal Range
Blood Sugar Fasting	72.00 mg/dL	70.00-110.00 mg/dL
Blood Sugar PP 2 Hours	105.00 mg/dL	75.00-140.00 mg/dL
Blood Sugar Random	105.00 mg/dL	70.00-140.00 mg/dL
Aspartate-Aminotransferase (AST/SGOT)	22.00 IU/L	0.00-38.00 IU/L
Alanine-Aminotransferase (ALT/SGPT)	14.00 IU/L	0.00-40.00 IU/L
Serum for Gamma Glutamyl Transferase	30.00 U/L	9.00-52.00 U/L
Creatinine	0.76 mg/dL	0.70-1.30 mg/dL
Urea	18.00 mg/dL	15.00-39.00 mg/dL

URIC ACID 3.9 mg/dl

2.3 - 6.1 (Female)

3.6 - 8.2 (Male)

Signature of Technician

Conditions of Reporting :

We use best of the kits from international Market & the quality control is done by putting up Fresh standard/Control with each running.

The reported result are for information and for interpretation of the Referring Doctor only.

Results of tests may vary from laboratory to laboratory and also in some parameters time to time for the same patient.

This report is not valid for any medico-legal purposes.

Result of card test are limited by time of Reading the card.

257-A, Sheela Chaudhary Road, Talwandi, KOTA-5 (Raj.)

Tel: 0744-3562955, Mob.: 9414227325, 9610209797 | E-mail : rxkota@gmail.com


Dr. Preeti Pathak
MD (Pathology)
Reg. 24703/15880

Dr. Preeti Pathak, MD. (Path.)
Reg. 24703/15880

Signature of Pathologist



GOOD HEALTH LAB

RAMAKRISHNA HOSPITAL

(UNIT OF DR. L.K. BHARGAVA & SONS HUF)



PATIENT'S NAME: JARINA BANO

AGE/SEX : 43 Years/Female

LAB NO. : 0203

DATE : 15/01/2023

REF. BY : Dr. YASH BHARGAVA

BIO-CHEMISTRY

Test Name	Test Results	Normal Range
Serum Bilirubin		
Test Interval	Test Value	Unit Typical Reference
Total Bilirubin	0.60	mg/dL 0.0 - 1.0
Direct Bilirubin	0.10	mg/dL 0.0 - 0.25
Indirect Bilirubin	0.50	mg/dL 0.2 - 1.0
Serum Total Protein A/G Ratio		
Total Proteins	7.20 g/dL	6.0-8.5
Albumin	4.20 g/dL	3.4-5.0
Globulin	3.00 g/dL	2.3-3.5
A/G Ratio	1.44:1	1.0-2.3

OTHER

Glycosylated Hb (HbA1C)

TEST	VALUE	REFERENCE VALUE
HBA1C	5.5 %	Excellent Control < 5.5% Good Control : 5.5 to 7.00% Fair Control : 7.00 to 8.00% Poor Control : > 8.0 %

NOTE :-

HbA1C is done on the spot with the latest Nycocard Reader 2, a test based on spectral reflectance. The assay used here is boronate affinity. Remember, the HbA1C is not the same as the glucose level. It is far superior to the blood glucose reading & it gives an average reading for the past 8-12 weeks.

Signature of Technician

Conditions of Reporting :

We use best of the kits from international Market & the quality control is done by putting up Fresh standard/Control with each running.
The reported result are for information and for interpretation of the Referring Doctor only.
Results of tests may vary from laboratory to laboratory and also in some parameters time to time for the same patient.
This report is not valid for any medico-legal purposes.
Result of card test are limited by time of Reading the card.

257-A, Sheela Chaudhary Road, Talwandi, KOTA-5 (Raj.)

Tel: 0744-3562955, Mob: 9414227325, 9610209797 | E-mail: rzkota@gmail.com

PS
Dr. Preeti Pathak
MD (Pathology)
Reg. 24703/15880

Signature of Pathologist



GOOD HEALTH LAB

RAMAKRISHNA HOSPITAL

(UNIT OF DR. L.K. BHARGAVA & SONS HUF)



PATIENT'S NAME: JARINA BANO

AGE/SEX : 43 Years/Female

LAB NO. : 0203

DATE : 15/01/2023

REF. BY : Dr. YASH BHARGAVA

ORGAN PANEL

Lipid Profile

TEST	TEST VALUE	UNIT	NORMAL VALUE
Serum Cholesterol	182.0	mg/dL	130-200 mg%
Triglyceride	103.0	mg/dL	Up to 150 mg%
HDL Cholesterol	41.0	mg/dL	30-70 mg%
LDL Cholesterol	121.0	mg/dL	Up to 150 mg%
VLDL Cholesterol	20.0	mg/dL	Up to 80 mg %
Total Cholesterol/HDL Ratio	4.43		0.0-4.97
LDL/HDL Cholesterol Ratio	2.95		0.0-3.55

Signature of Technician

Conditions of Reporting :

We use best of the kits from International Market & the quality control is done by putting up Fresh standard/Control with each running.
The reported result are for information and for interpretation of the Referring Doctor only.
Results of tests may vary from laboratory to laboratory and also in some parameters time to time for the same patient.
This report is not valid for any medico-legal purposes.
Result of card test are limited by time of Reading the card.

257-A, Sheela Chaudhary Road, Talwandi, KOTA-5 (Raj.)

Tel 0744-3562955, Mob.: 9414227325, 9610209797 | E-mail : rxkota@gmail.com


Dr. Preeti Pathak
MD (Pathology)
Reg. No. - 24703/15880
Dr. Preeti Pathak, MD. (Path.)
Reg. 24703/15880

Signature of Pathologist



GOOD HEALTH LAB

RAMAKRISHNA HOSPITAL

(UNIT OF DR. L.K. BHARGAVA & SONS HUF)



PATIENT'S NAME: JARINA BANO

AGE/SEX : 43 Years/Female

LAB NO. : 0203

DATE : 15/01/2023

REF. BY : Dr. YASH BHARGAVA

CHEMILUMINECENCE BY CENTAUR CP

TEST	OBSERVED VALUE	NORMAL RANGE
Tri Iodothyronine (T3)	1.10 ng/ml	0.60-1.81 ng/ml
Total Thyronine (T4)	8.20 ug/dl	3.20-12.6 ug/dl
Thyroid Stimulating Hormone (TSH)	2.90 uIU/ml	Adults: 0.5 - 5.50 uIU/ml 1- 30 days : 0.52 - 16.00 1mo - 5yrs: 0.46 - 8.10 6 - 18 yrs : 0.36 - 6.00

SUMMARY:

T3 & T4 : Primary malfunction of the thyroid gland may result in excessive (hyper) or below normal (hypo) release of

_____ T3 & T4. Disease in any portion of the thyroid - pituitary-hypothalamus system may influence the levels of

T3 & T4.

T4 levels are sensitive and superior indicator of hypothyroidism.

T3 levels better define hyperthyroidism, is an excellent indicator of the ability of thyroid to respond to both stimulatory and suppressive tests.

TSH : Circulating TSH levels are important in evaluating thyroid function. TSH is used in the differential diagnosis

_____ of primary (thyroid) from secondary (pituitary) and tertiary (hypothalamus) hypothyroidism. In primary

hypothyroidism, TSH levels are elevated, while in secondary and tertiary hypothyroidism, TSH levels are low.

In primary hyperthyroidism, T3 & T4 levels are elevated and low or undetectable TSH.

Signature of Technician

Conditions of Reporting :

We use best of the kits from international Market & the quality control is done by putting up Fresh standard/Control with each running.

The reported result are for information and for interpretation of the Referring Doctor only

Results of tests may vary from laboratory to laboratory and also in some parameters time to time for the same patient.

This report is not valid for any medico-legal purposes.

Result of card test are limited by time of Reading the card.

257-A, Sheela Chaudhary Road, Talwandi, KOTA-5 (Raj.)

Tel 0744-3562955, Mob.: 9414227325, 9610209797 | E-mail : rxkota@gmail.com

Dr. Preeti Pathak
MD (Pathology)
Reg. No. - 24703/15880

Dr. Preeti Pathak, MD. (Path.)
Reg. 24703/15880

Signature of Pathologist



GOOD HEALTH LAB

RAMAKRISHNA HOSPITAL

(UNIT OF DR. L.K. BHARGAVA & SONS HUF)



PATIENT'S NAME: JARINA BANO

AGE/SEX : 43 Years/Female

LAB NO. : 0203

DATE : 15/01/2023

REF. BY : Dr. YASH BHARGAVA

CLINICAL PATHOLOGY

Urine-Routine Examination

PHYSICAL & CHEMICAL

REFERENCE VALUE

Colour	: Pale Yellow	
Apperance	: Clear	Clear
Reaction (pH)	: 5.8	4.5 - 6.5
Sp. Gravity	: 1.016	1.000 - 1.035
Albumin	: Nil	Negative
Glucose	: Nil	Negative

MICROSCOPIC

RBC	: Absent	1-2 /HPF
WBC	: Absent	1-2 /HPF
Epit. Cells	: Absent	1-2 /HPF
Crystals	: Nil	
Cast	: Nil	
Other	: Nil	

Signature of Technician

Conditions of Reporting :

We use best of the kits from International Market & the quality control is done by putting up Fresh standard/Control with each running.
The reported result are for information and for interpretation of the Referring Doctor only
Results of tests may vary from laboratory to laboratory and also in some parameters time to time for the same patient.
This report is not valid for any medico-legal purposes.
Result of card test are limited by time of Reading the card.

257-A, Sheela Chaudhary Road, Talwandi, KOTA-5 (Raj.)

Tel 0744-3562955, Mob.: 9414227325, 9610209797 | E-mail : rxkota@gmail.com

Dr. Preeti Pathak
MD (Pathology)
Reg. No. - 24703/15880

Dr. Preeti Pathak, MD. (Path.)
Reg. 24703/15880

Signature of Pathologist



GOOD HEALTH LAB RAMAKRISHNA HOSPITAL

(UNIT OF DR. L.K. BHARGAVA & SONS HUF)



PATIENT'S NAME: JARINA BANO

LAB NO. : 0203

REF. BY : Dr. YASH BHARGAVA

AGE/SEX : 43 Years/Female

DATE : 15/01/2023

RADIO-DIAGNOSIS

X-RAY CHEST PA VIEW

1. Both the lung fields are clear. Bronchovascular markings are within normal limits.
2. Both the hilar shadows are of normal size and shape, density.
3. Heart shadows appears central, normal in size and shape.
4. Trachea is in midline.
5. Both the domes of diaphragm are clear and sharp.
6. Both the C.P. angles are clear.
7. Bony cage and soft tissue shadows are normal.

IMPRESSION : Normal chest radiograph.

Jyoti
Dr. Jyoti Bano
M.B.B.S. D.M.B.

Signature of Technician

Conditions of Reporting :

We use best of the kits from international Market & the quality control is done by putting up Fresh standard/Control with each running.
The reported result are for information and for interpretation of the Referring Doctor only.
Results of tests may vary from laboratory to laboratory and also in some parameters time to time for the same patient.
This report is not valid for any medico-legal purposes.
Result of card test are limited by time of Reading the card.

257-A, Sheela Chaudhary Road, Talwandi, KOTA-5 (Raj.)

Tel 0744-3562955, Mob.: 9414227325, 9610209797 | E-mail : rxkota@gmail.com

Dr. Preeti Pathak, MD. (Path.)
Reg. 24703/15880

Signature of Pathologist



GOOD HEALTH LAB

RAMAKRISHNA HOSPITAL

(UNIT OF DR. L.K. BHARGAVA & SONS HUP)



PATIENT'S NAME: JARINA BANO

AGE/SEX : 43 Years/Female

LAB NO. : 0203

DATE : 15/01/2023

REF. BY : Dr. YASH BHARGAVA

ULTRA SONOGRAPHY

SONOGRAPHY FOR WHOLE ABDOMEN

LIVER: Appears normal in size, non-tender with smooth & regular contour. Parenchymal echopattern appears homogeneous. The IHBR & hepatic vein radicals are not dilated. No Evidence of focal echopoor / echorich lesion. Portal vein diameter is normal 10 mm. Lumen appears echofree with normal wall echoes. CBD diameter is normal 03 mm.

GALL BLADDER: Gall bladder is physiologically distended & is normal in size, shape & contour. Walls are smooth & regular with Normal thickness. There is no evidence of cholelithiasis. The Murphy's sign is negative.

PANCREAS: Normal in size, shape, contour there is no evidence of focal lesion. Pancreatic duct is not dilated. Pancreatic substance show homogeneous parenchymal echopattern. Paraortic lymph nodes & SMA appear normal.

SPLEEN: Normal in size & echopattern. Vessels seen in Splenic hilum are not dilated.

KIDNEYS: Appear normal in size, shape, position, contour, cortical echogenicity & pelvi calyceal system. The corticomedullary demarkation is fair & ratio appears normal. There is no evidence of hydronephrosis / nephrolithiasis.

Size right kidney 100 mm. X 77 mm.

Size left kidney 101 mm. X 79 mm.

Signature of Technician

Conditions of Reporting :

We use best of the kits from international Market & the quality control is done by putting up Fresh standard/Control with each running. The reported result are for information and for interpretation of the Referring Doctor only. Results of tests may vary from laboratory to laboratory and also in some parameters time to time for the same patient. This report is not valid for any medico-legal purposes. Result of card test are limited by time of Reading the card.

257-A, Sheela Chaudhary Road, Talwandi, KOTA-5 (Raj.)

Tel 0744-3562955, Mob.: 9414227325, 9610209797 | E-mail : rxkota@gmail.com

Dr. Preeti Pathak, MD. (Path.)
Reg. 24703/15880

Signature of Pathologist



GOOD HEALTH LAB

RAMAKRISHNA HOSPITAL

(UNIT OF DR. L.K. BHARGAVA & SONS HUF)



PATIENT'S NAME: JARINA BANO

LAB NO. : 0203

REF. BY : Dr. YASH BHARGAVA

AGE/SEX : 43 Years/Female

DATE : 15/01/2023

URINARY BLADDER: Bladder walls are smooth & normal in thickness.

----- There is no evidence of mass/stone in the lumen. Bladder Capacity appears normal & post void Residual volume is not significant.

UTERUS: NOT SEEN *n/o hydrosalpinx*

ADNEXAE: There is no evidence of mass/cystic lesion.

OVARIES: not seen

SPECIFIC: No evidence of retroperitoneal mass or free fluid in
----- peritoneal cavity and cul de sac.

IMPRESSION: Ultrasonographic findings are suggestive of normal
===== study.

Signature of Technician

Conditions of Reporting :

We use best of the kits from international Market & the quality control is done by putting up Fresh standard/Control with each running.
The reported result are for information and for interpretation of the Referring Doctor only
Results of tests may vary from laboratory to laboratory and also in some parameters time to time for the same patient.
This report is not valid for any medico-legal purposes.
Result of card test are limited by time of Reading the card.

257-A, Sheela Chaudhary Road, Talwandi, KOTA-5 (Raj.)

Tel 0744-3562955, Mob.: 9414227325, 9610209797 | E-mail : rxkota@gmail.com

M. S. K.
डॉ. मोनिका भार्गव
एम.बी.बी.एस., एम.डी.
रामाकृष्णा हॉस्पिटल
Dr. ~~Monika~~ Pathak, MD. (Path.)
Reg. 24703/15880

Signature of Pathologist



212307 / JARINA BANO / 44 Yrs / F / 165 Cms / 48 Kg Date: 15-Jan-2023 Refd By: DR MONIKA Examined By:

Stage	Time	Duration	Speed(mph)	Elevation	METS	Rate	% THR	BP	RR	PVC	Comments
Supine	00:23	0:23	00.0	00.0	01.0	087	49%	120/82	104	00	
Standing	00:58	0:35	00.0	00.0	01.0	081	46%	120/82	097	00	
HV	01:31	0:33	00.0	00.0	01.0	079	45%	120/82	094	00	
Warm Up	02:10	0:39	00.0	00.0	01.0	080	45%	120/82	096	00	
ExStart	02:28	0:18	01.0	00.0	01.0	103	59%	120/82	123	00	
BRUCE Stage 1	05:28	3:00	01.7	10.0	04.7	124	70%	130/86	161	00	
BRUCE Stage 2	08:28	3:00	02.5	12.0	07.1	149	85%	136/88	205	00	
PeakEX	09:05	0:37	03.4	14.0	07.8	165	94%	138/89	227	00	
Recovery	10:05	1:00	01.1	00.0	01.1	142	81%	140/90	198	00	
Recovery	11:05	2:00	00.0	00.0	01.0	110	62%	130/88	143	00	
Recovery	12:05	3:00	00.0	00.0	01.0	103	59%	130/88	133	00	
Recovery	13:05	4:00	00.0	00.0	01.0	094	53%	130/88	122	00	
Recovery	14:05	5:00	00.0	00.0	01.0	091	52%	130/88	118	00	
Recovery	14:39	5:35	00.0	00.0	01.0	096	55%	130/98	124	00	

FINDINGS :

Exercise Time : 06:37
 Max HR Attained : 165 bpm 94% of Target 176
 Max BP Attained : 140/90
 Max Workload Attained : 7.8 Fair response to induced stress
 Test End Reasons : Test Complete, Leg Pain, Heart Rate Achieved, Test Complete, Heart Rate Achieved, Test Complete, Leg

REPORT :

Dr. Yash Bhargava

CTMT IA in conclusion

डॉ. मोनिका भार्गव
 M. Bluff
 रामकृष्ण हॉस्पिटल
 कोटा

Doctor: DR YASH BHARGAVA

15/01/2023/212307

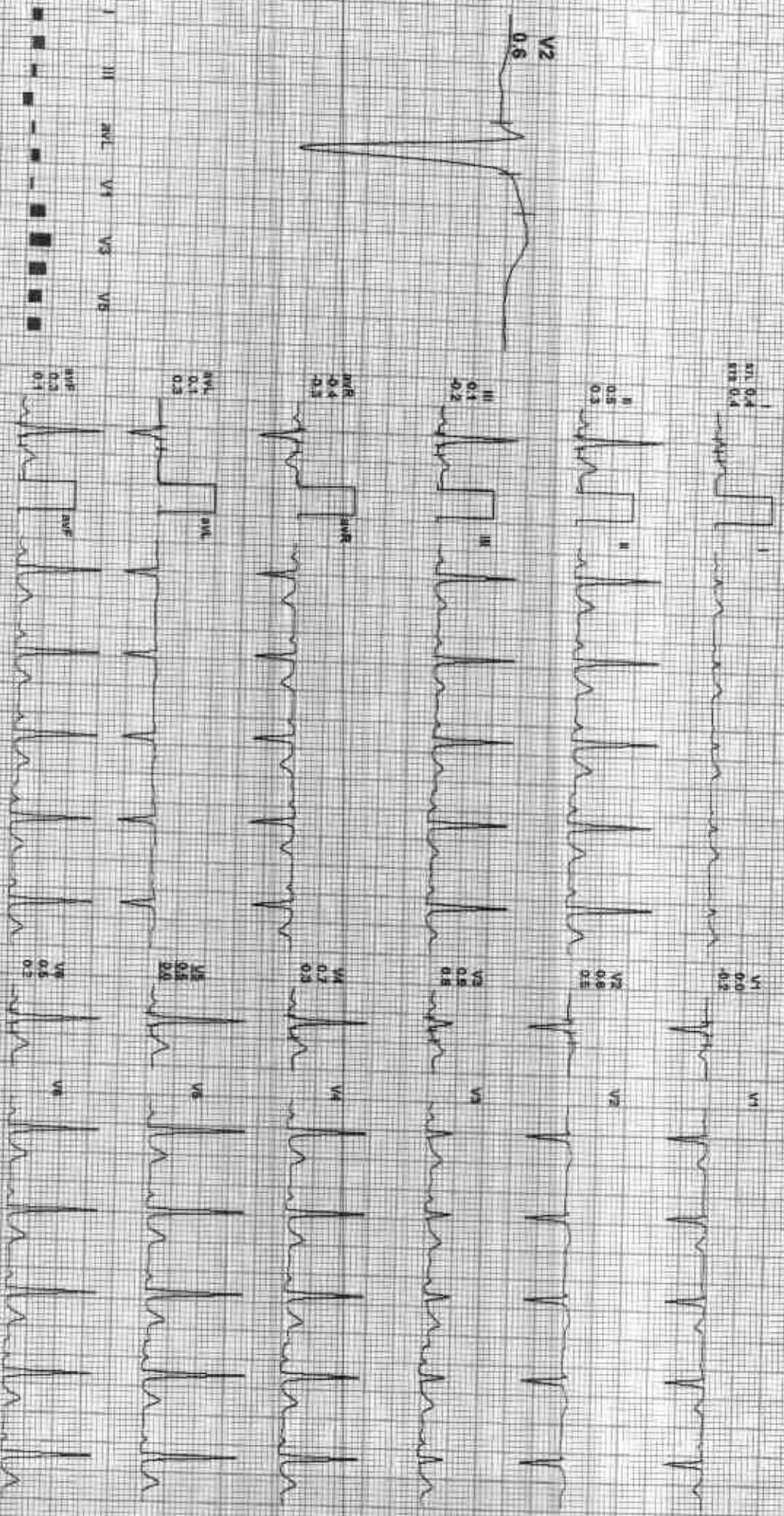


212307 / JARINA BANO / 44 Yrs / F / 165 Cms / 48 Kg / HR : 87

Date: 15-Jun-2023 08:23:24 PM METS: 101.87 bpm 19% of THP BP: 120/82 mmHg Combined Medicine: B.L.C 01r Metast Or: HR 0:05 H/L F 35 Hz

ExTime: 00:00 0.0 mph 0.0%
25 mm/Sec: 1.0 Cm/mV

4X 80 ms/Post J



REMARKS: I II aVR aVL V1 V2 V3 V4 V5 V6 V7 V8 V9

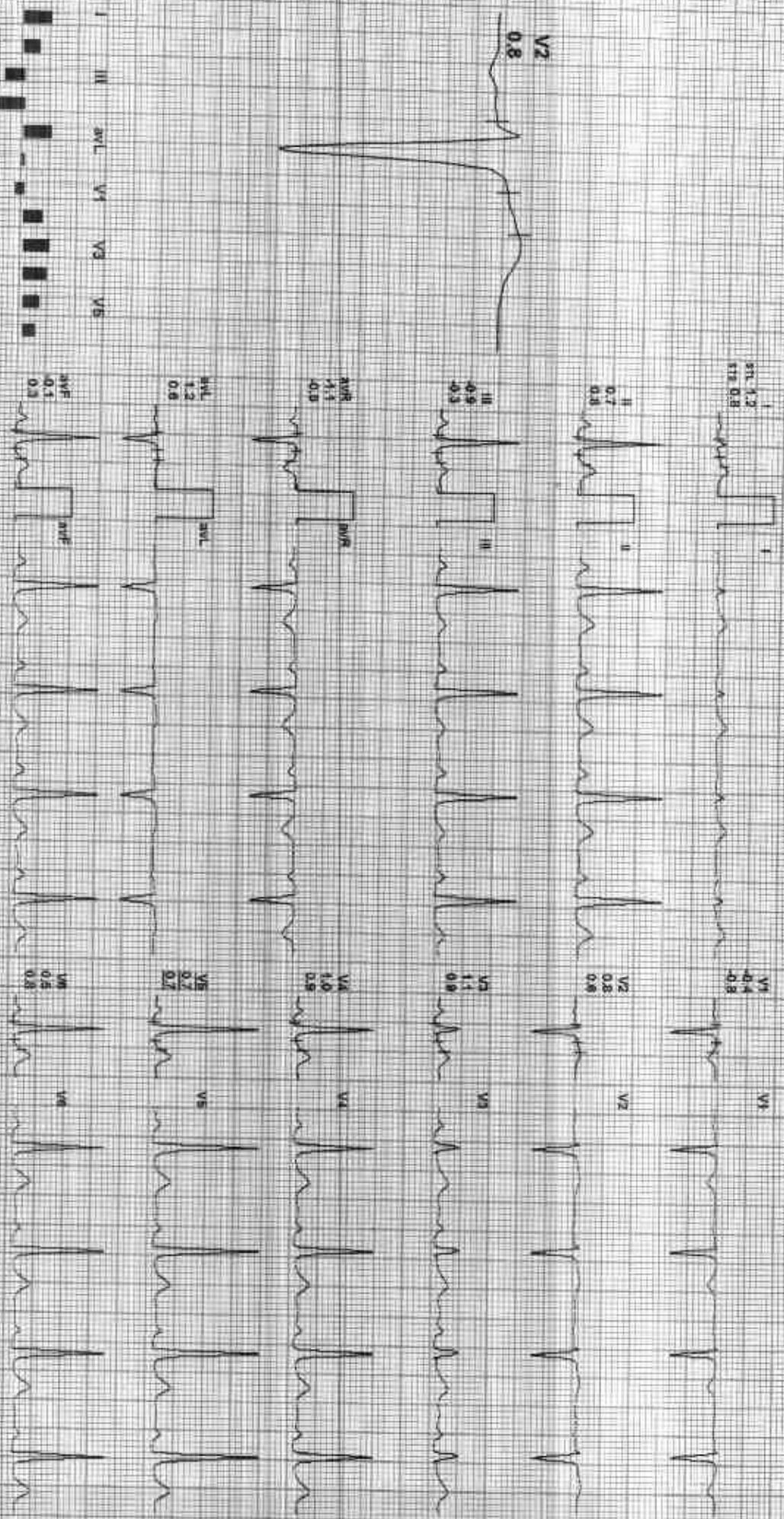


212307 / JARINA BANO / 44 Yrs / F / 165 Cms / 48 Kg / HR : 81

Date: 16-Jan-2023 03:23:24 PM METS: 1.0781 bpm 46% of THR BP: 120/82 mmHg Continued Medication: B/C On/ N/A On/ HF 0.05 Hz/ LF 35 Hz

4X 90 MS Post J

EXTime: 00:00 0.0 mph 0.0%
28mm/Sec 1.0 Cm/mV



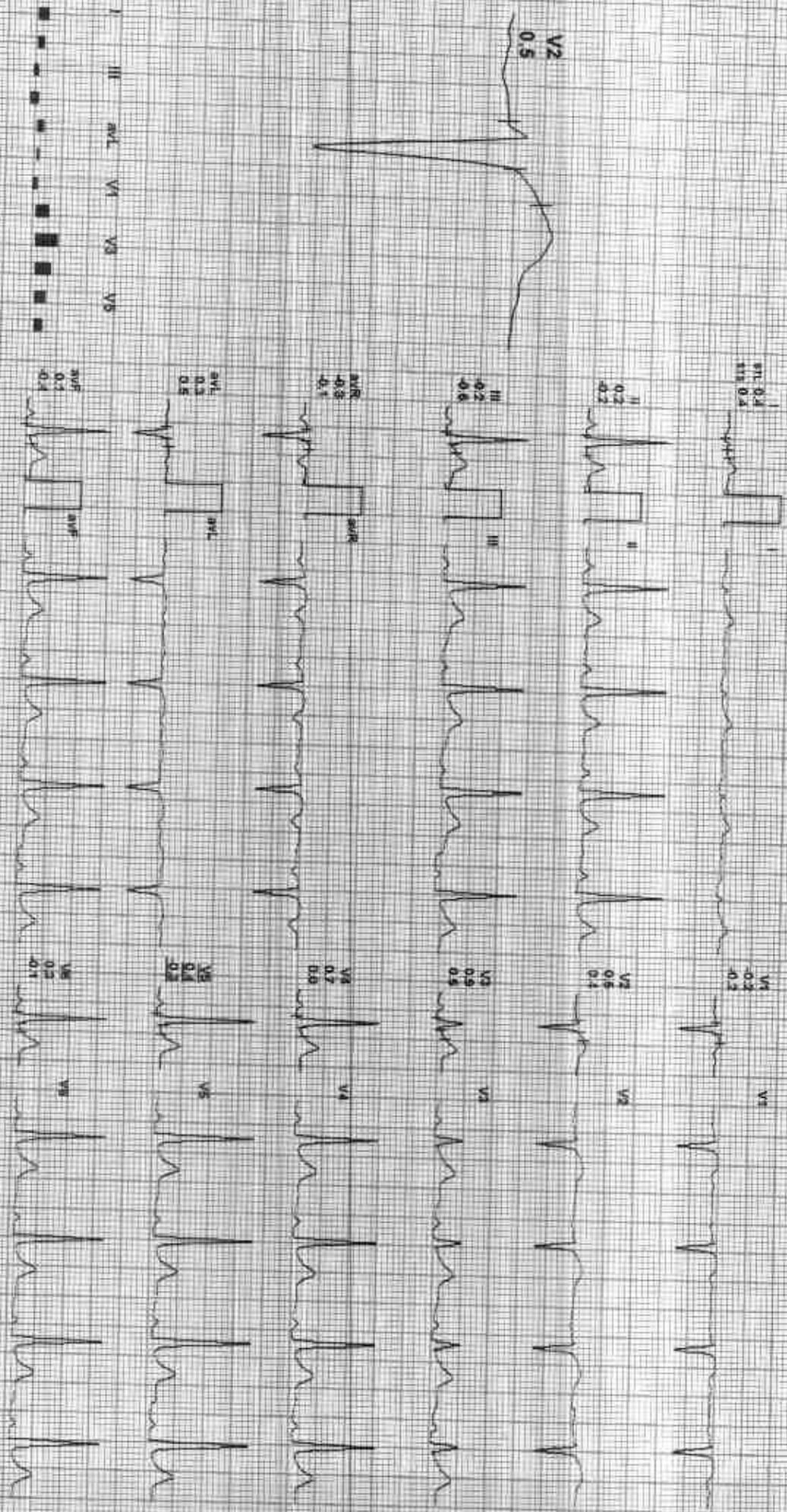
REMARKS:
I II aVR aVL V1 V2 V3 V4 V5 V6 V7 V8 V9



Date: 15-Jan-2023 03:23:24 PM
4X 88 ms Post U

METS: 1.07/79 bpm 45% of THR BP: 120/82 mmHg Combined Modals B/C On Nech-Cov HE 0.05 HzTLF 35 Hz

Ex Time: 00:00 0.0 mph 0.0%
25 mm/Sec 1.0 cm/mV

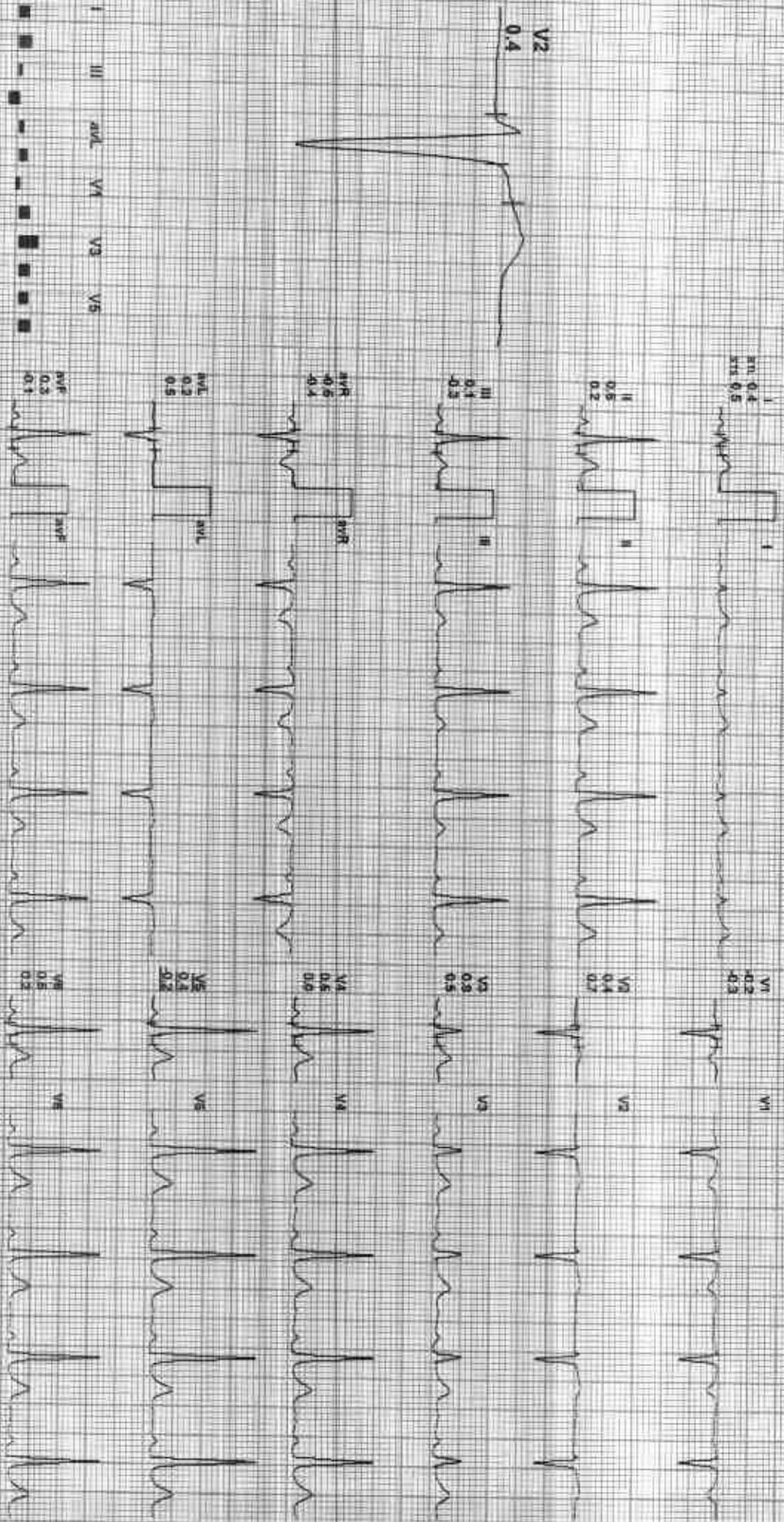


REMARKS:
I aVR aVF V2 V4 V6
II aVL V1 V3 V5

212307 / JARINA BANO / 44 Yrs / F / 165 Cms / 48 Kg / HR : 80

Date: 15-Jan-2023 03:23:24 PM METS: 1.0/ 80 bpm 45% at THR BP: 120/82 mmHg
4X 90 ms Post U

Est Time: 00:00 0.0 mph 0.0%
25 mm/Sec 1.0 cm/mV



REMARKS:
I aVR aVL V2 V4 V6

(ADD: GEM2 163011250RJA@engr.com)

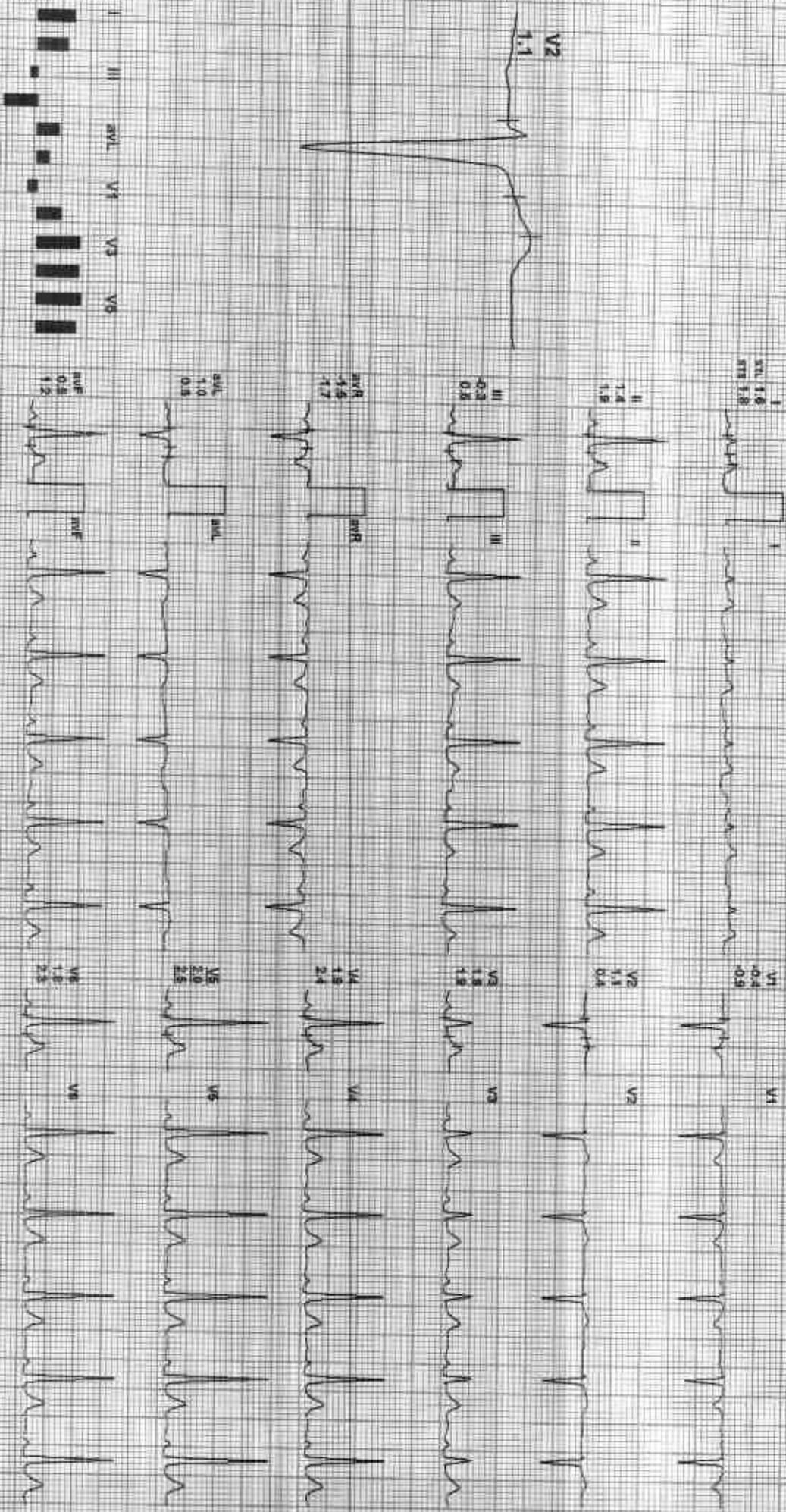


212307 / JARINA BANO / 44 Yrs / F / 165 CMS / 48 Kg / HR : 103

Date: 15-Jan-2023 03:23:24 PM METS: 1.07/103 bpm 99% of THR BP: 120/92 mmHg Combined Medicns: BLD OK, NATION OK, HF 0.05 Hz, JF 35 Hz

4X 30 MS Post-E

E-Time: 08:00 1.0 mph 0.0% 25 mm/Sec 1.0 CM/TV



REMARKS:

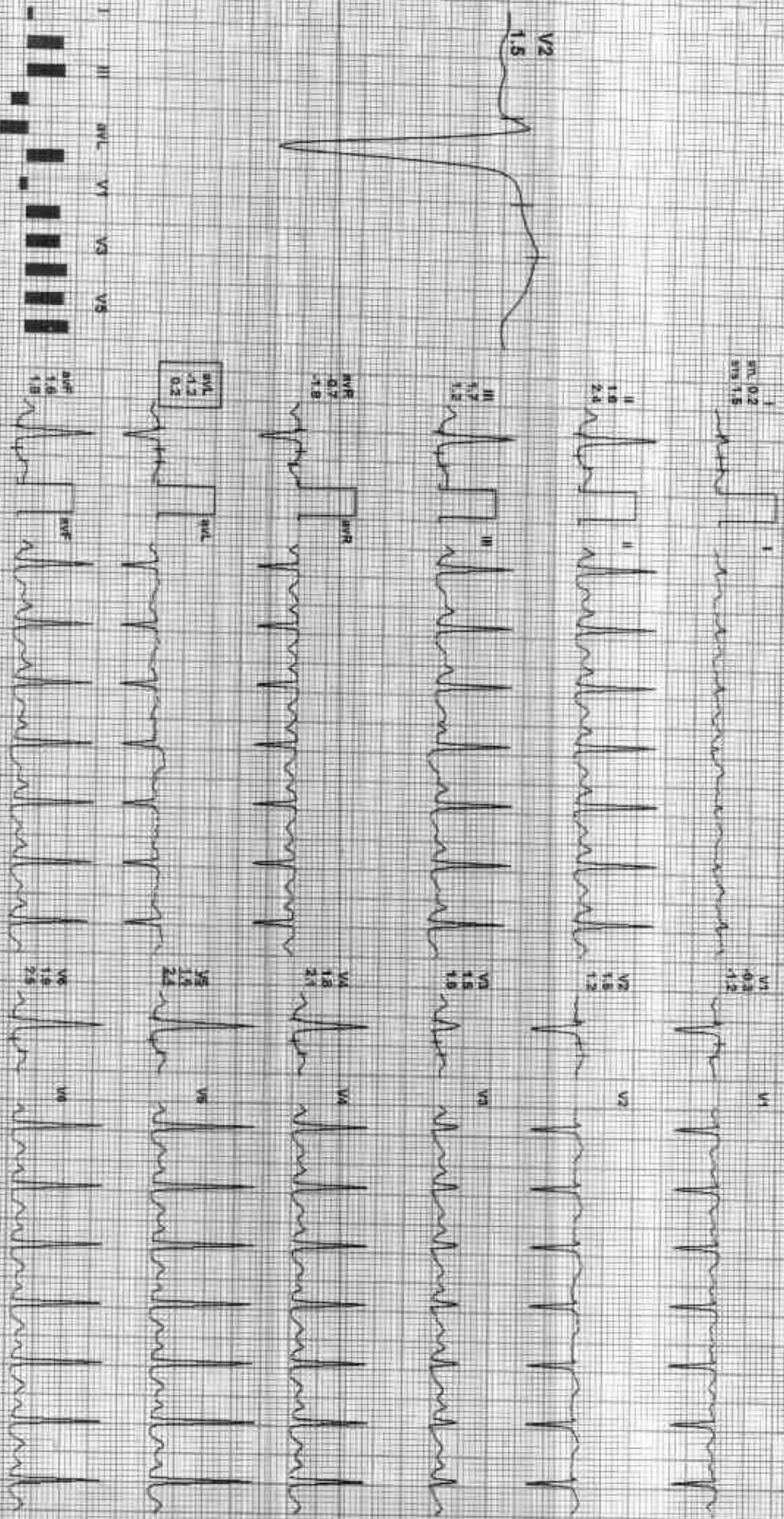
ADX_GEM2152011251RJALengem

2/2307 / JARINA BANO / 44 Yrs / F / 165 Cms / 48 Kg / HR : 124

Date: 15-Jan-2023 05:33:24 PM METS: 4.7/ 124 bpm 70% of THR BP: 130/85 mmHg Combined Medicine: BLC On/ Nalix On/ HF 0.05 Hz/LF 35 Hz

ECG Time: 03:00 4.7 mph 10.0%
25 mm/Sec. 1.0 Cm/mV

4X 70 ms Post J



REMARKS: I, II, aVR, aVL, aVF, V1, V2, V3, V4, V5, V6

ADY: GEM1601125/RVALL/engns



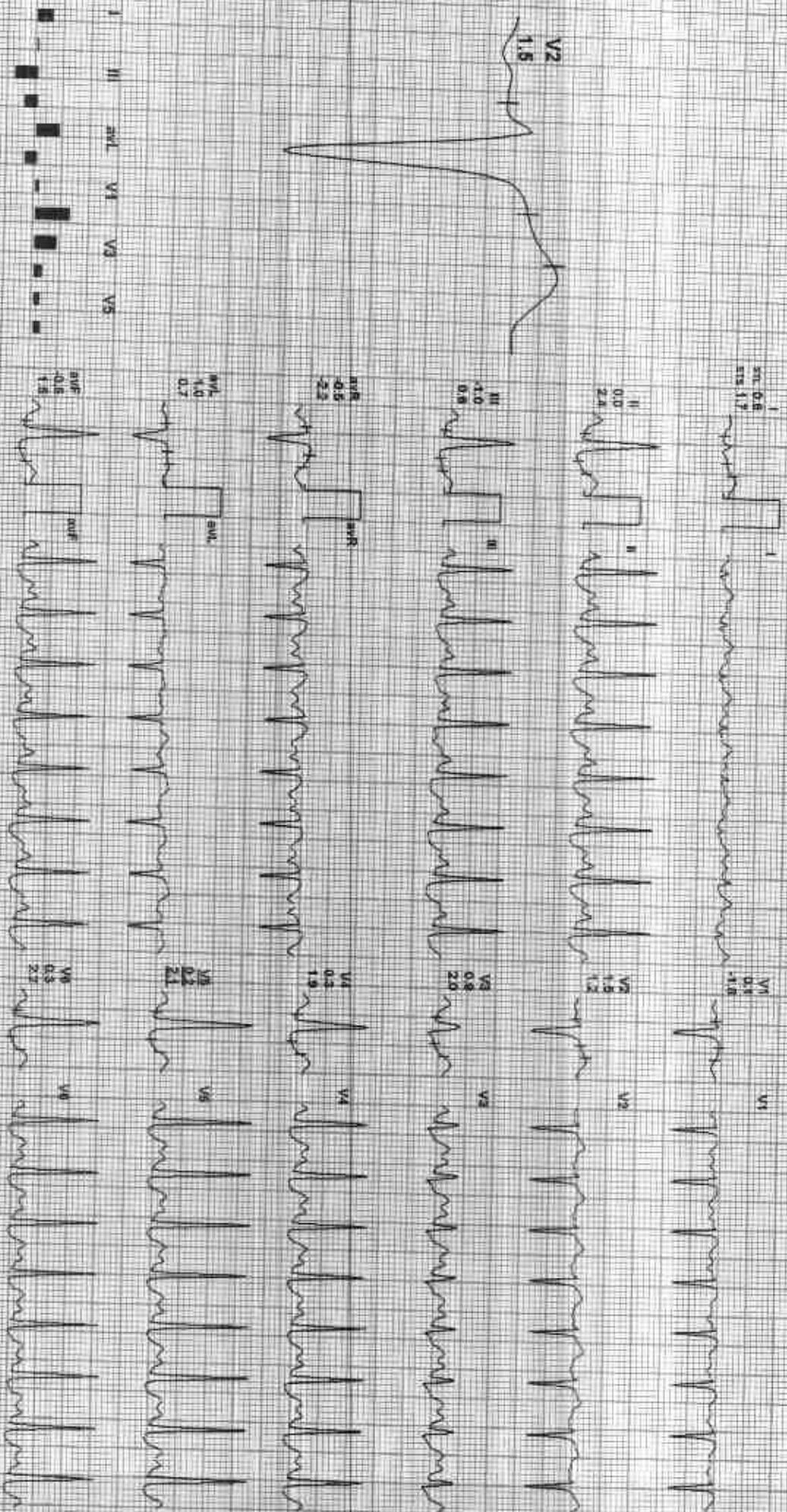


212307 / JARINA BANO / 44 Yrs / F / 165 Cms / 48 Kg / HR : 149

Date: 15-Jan-2023 03:23:24 PM METS: T/M/149 bpm 82% of HR BP: 138/88 mmHg Combined Medicine: BLOCIN/NOCTON/HF 0.05 HELL 35 HE

4X 90 ms Post J

EXTIME: 05:00 2.5 mph 12.0%
25 mm/Sec 1.0 cm/mV



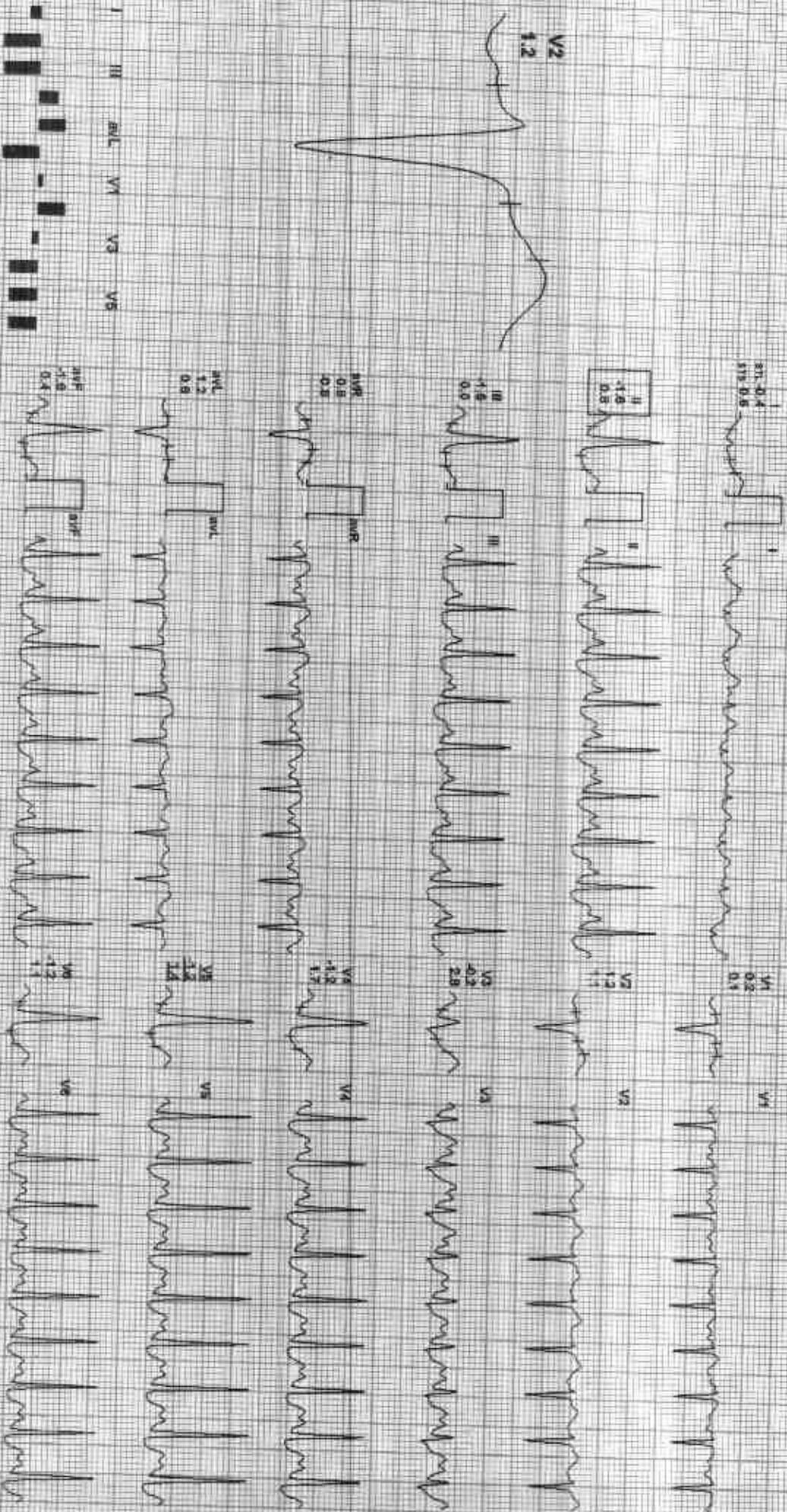
REMARKS: I, II, III, aVR, aVL, aVF, V1, V2, V3, V4, V5, V6



Date: 15-Jan-2023 03:23:24 PM
4X 80 ms Post J

METS: 7.37 165 bpm 94% of THR ECG: 138/98 mmHg Combined Mediators: B/C On Notch On JAF 0.05 Hz LFP 35 Hz

E Time 06:37 3.4 min 14.0%
28 min/sec 1.2 C/minv

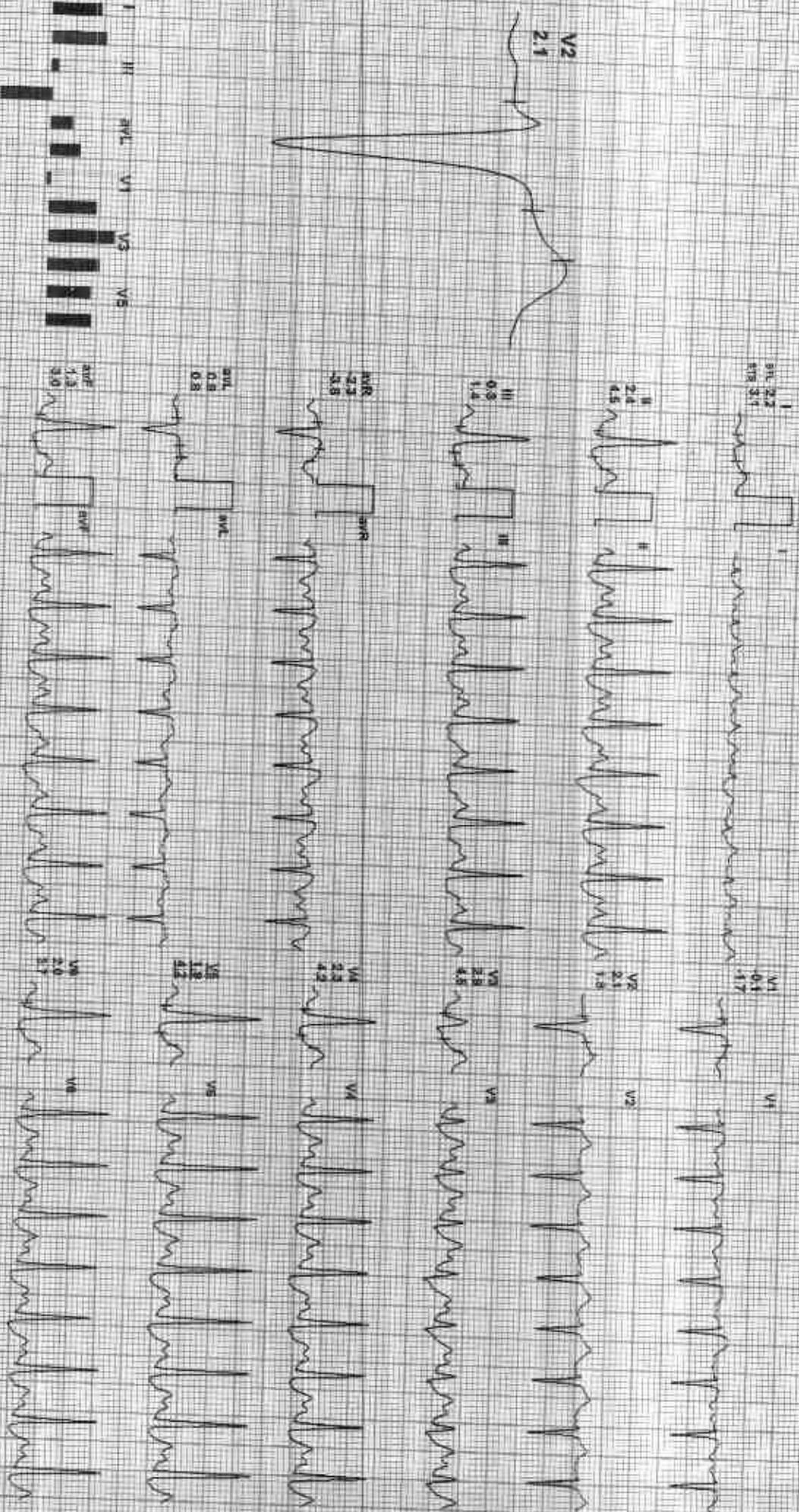


REMARKS:
I II III aVR aVL aVF V1 V2 V3 V4 V5 V6



Date: 15-Jan-2023 03:23:24 PM METS: 1.1/142 bpm 81% of THR BP: 140/90 mmHg
 4X 40 MS Foc: J
 Comment: Mediana, B.C. On/ Naphi On/ HF 0.05 Hz/Lf 35 Hz

ExTime: 08:37 1.1 mph, 0.0%
 25 min/Sec, 5.0 Cal/Min



REMARKS: I II aVR aVL V1 V2 V3 V4 V6

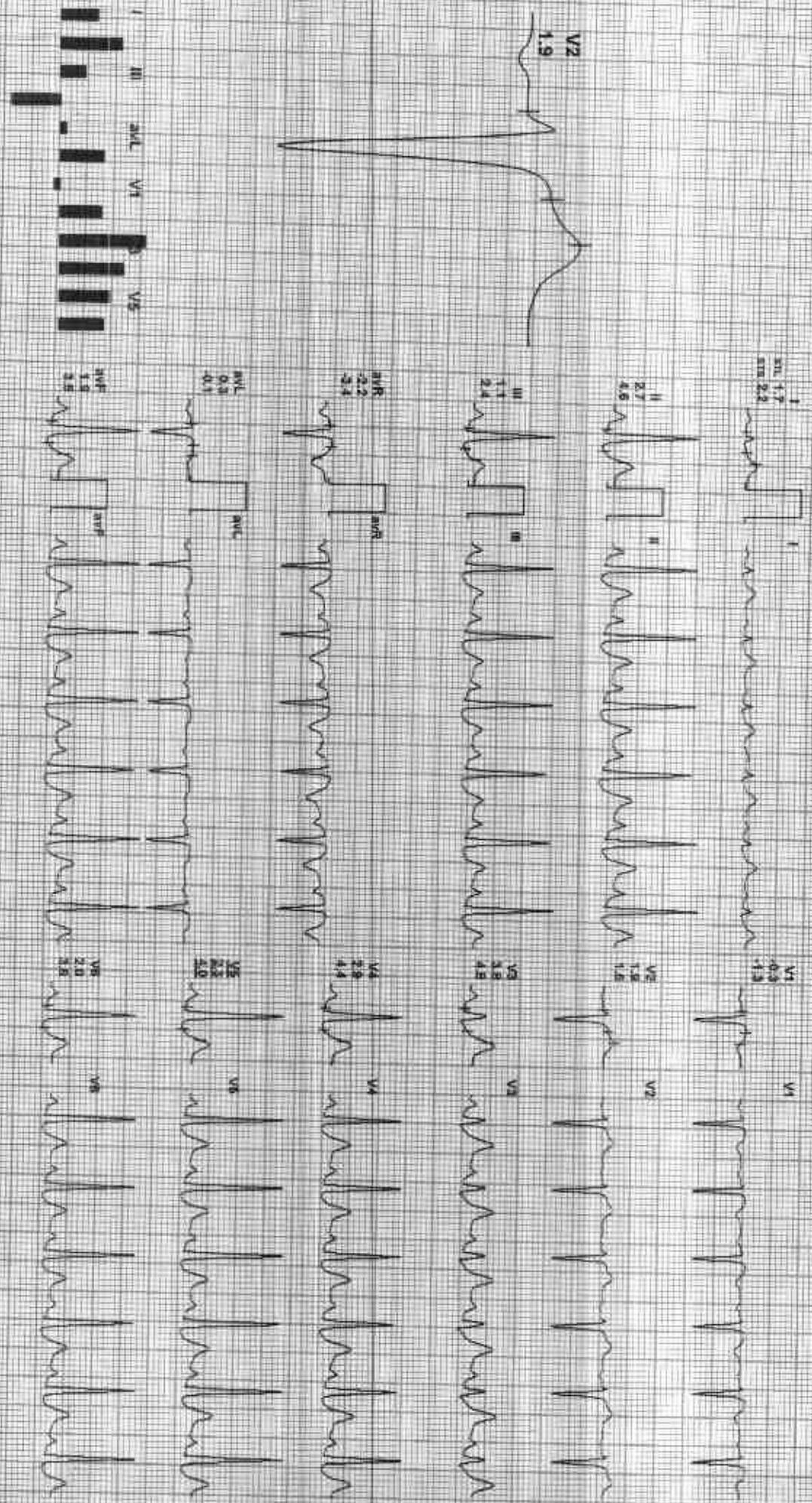


212307 / JARINA BANO / 44 Yrs / F / 165 Cms / 48 Kg / HR : 110

Date: 15-Jan-2023 09:23:24 PM METS: 1.0/ 110 bpm/ 52% of THR BP: 130/88 mmHg Continued Moderate B.L.C On Mouth On HR: 0.05 Hz/ 5.36 Hz

4X 70 ms Post J

Ex Time: 06:37 @ 0 mph 0.0%
25 mm/Sec 1.0 Cm/mV



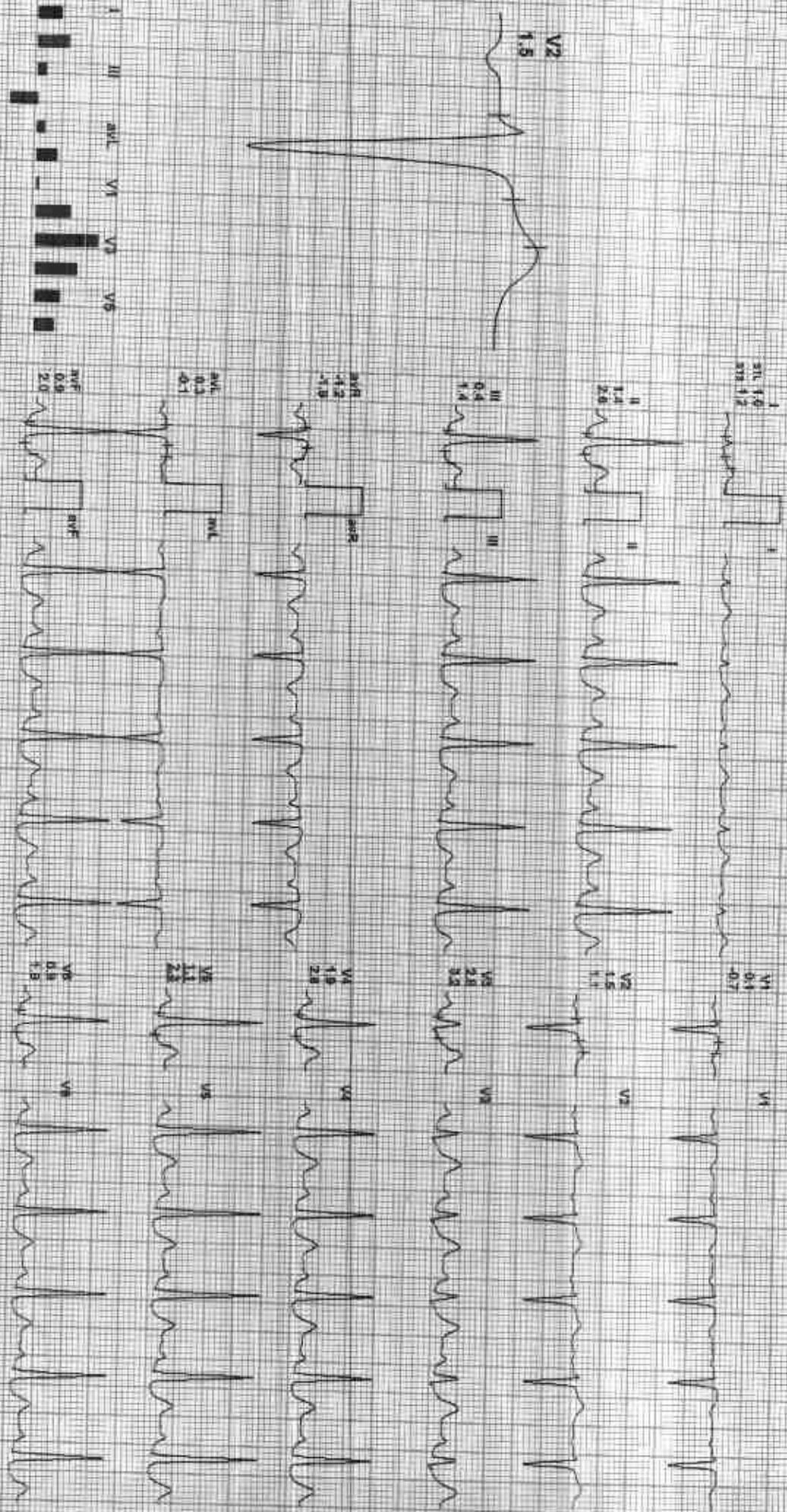
REMARKS: I aVR aVL V1 V2 V3 V4 V5 V6



Date: 15-Jan-2023 03:23:24 PM
4X 30 ms Post V

WE: S - 1.07 103 bpm 55w at THR BP: 120/88 mmHg
Combined Medians B/C On/Notch On/HP: 0.05 Hz LFL: 35 Hz

E: Tm: 05:37 0.0 mV, 0.0%
25 mm/Sec, 1.0 cm/mV

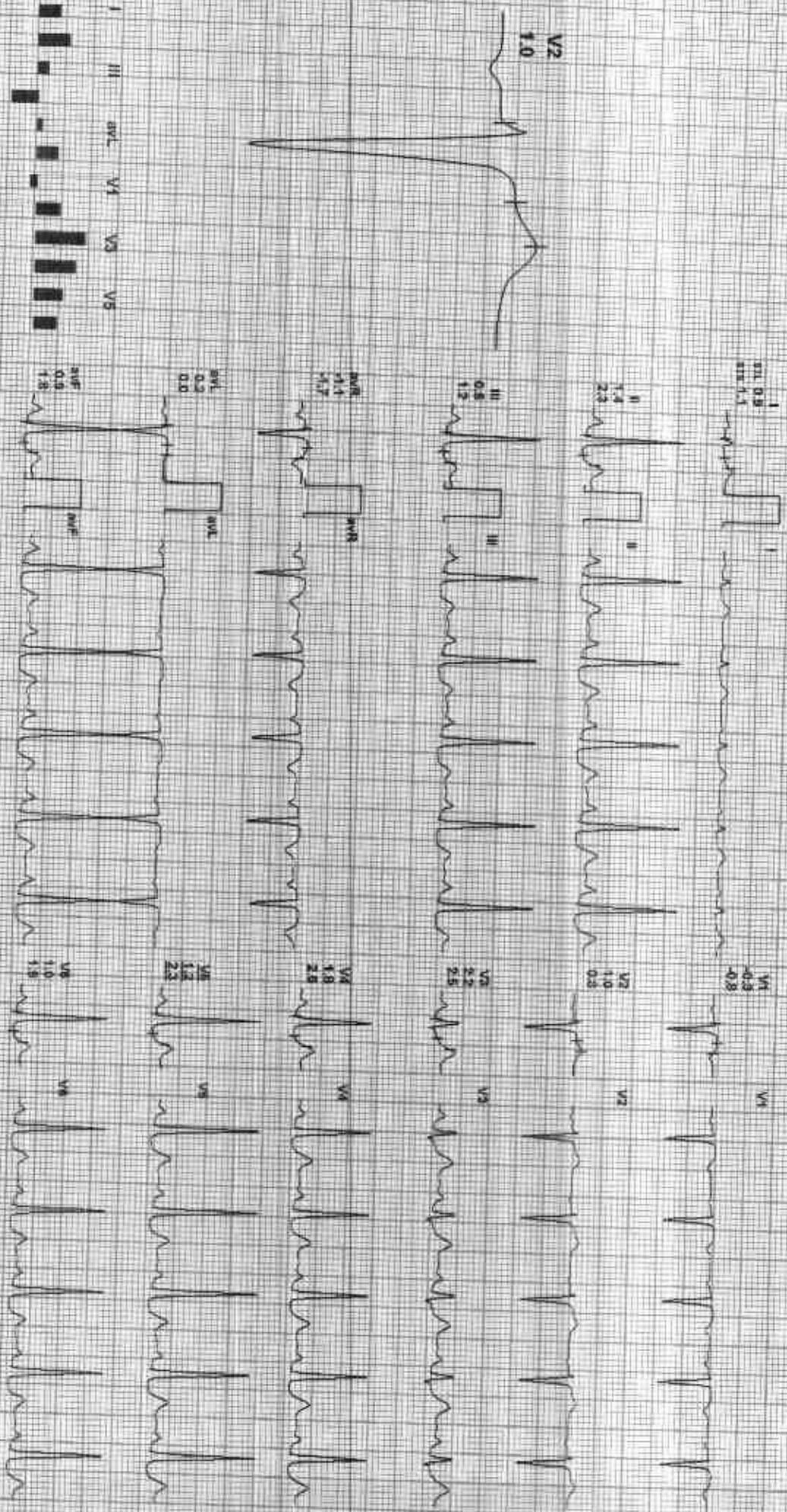


REMARKS: I aVR aVL V1 V2 V3 V4 V5 V6



Date: 15-Jan-2023 03:23:24 PM MS: S: 101 94 bpm 53% of Thir BP: 130/88 mmHg Combined Meds: BLC On: Nolein OM HF 0.05 Hz/LF 95 Hz
4X 80 ms Posit J

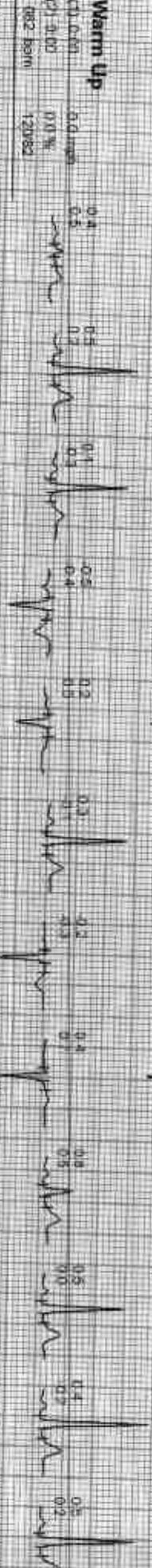
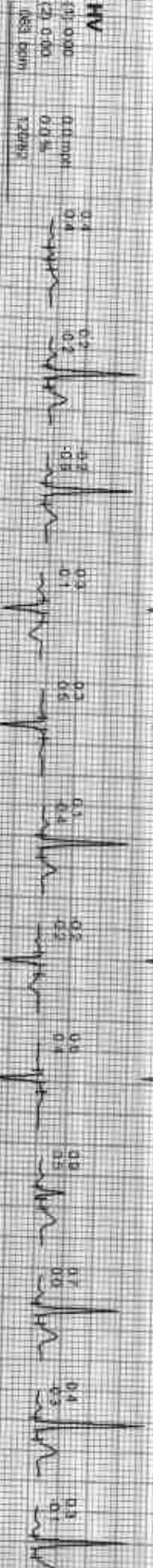
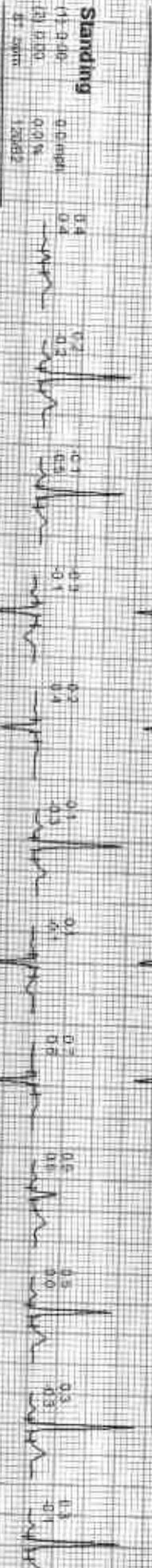
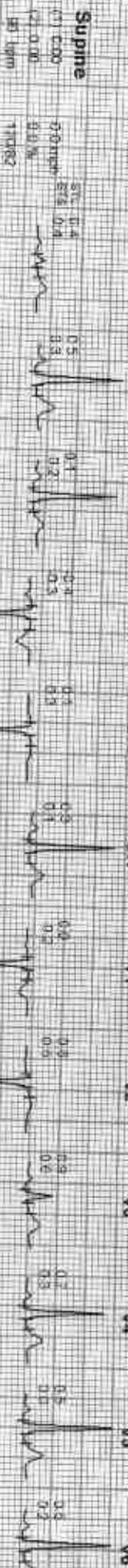
ExTime: 06:37 0.0 mVh 0.0%
28 min/Sec: 1.0 Cm/mV



REMARKS:
I aVR aVL aVF V1 V2 V3 V4 V5 V6




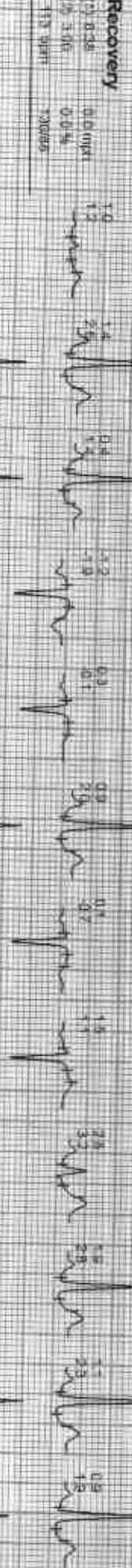
Date: 15-Jan-2023 09:23:24 PM





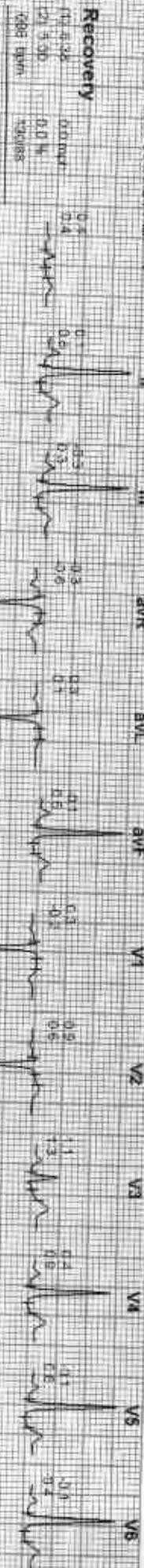
212307 / JARINA BANO / 44 Yrs / F / 165 Cms / 48 Kg / HR : 63

Date: 15-Jan-2023 08:23:24 PM





Date: 15-Jan-2023 03:28:24 PM



Recovery



Rate: 63 bpm

PR: 160 ms

QRS: 80 ms

QT: 380 ms

QTc: 360 ms

QT/QTc: 1.03

QT/QTc: 1.03

QT/QTc: 1.03

QT/QTc: 1.03

QT/QTc: 1.03

QT/QTc: 1.03

QT/QTc: 1.03

QT/QTc: 1.03

QT/QTc: 1.03

QT/QTc: 1.03

QT/QTc: 1.03

QT/QTc: 1.03

QT/QTc: 1.03

QT/QTc: 1.03

QT/QTc: 1.03

QT/QTc: 1.03

R

7



JARINA DR. YASHI F. 2677 1/15/2023 CHEST FRN P->A
RAMA KRISHNA HOSPITAL, 257-A, SHEELA CHAUDRY ROAD, TALWANDI, KOTA (RAJ.)

GOOD HEALTH LAB

3344 RR. SHERA HOSPITAL, KONA

Patient Information

ID: 000802

Name: GARINA

Sex: F

Height: N

Weight: N

Registration: 13-26-81

15-01-23

ECG Settings

Strip Size: 3mm

Speed: 10 mm/s

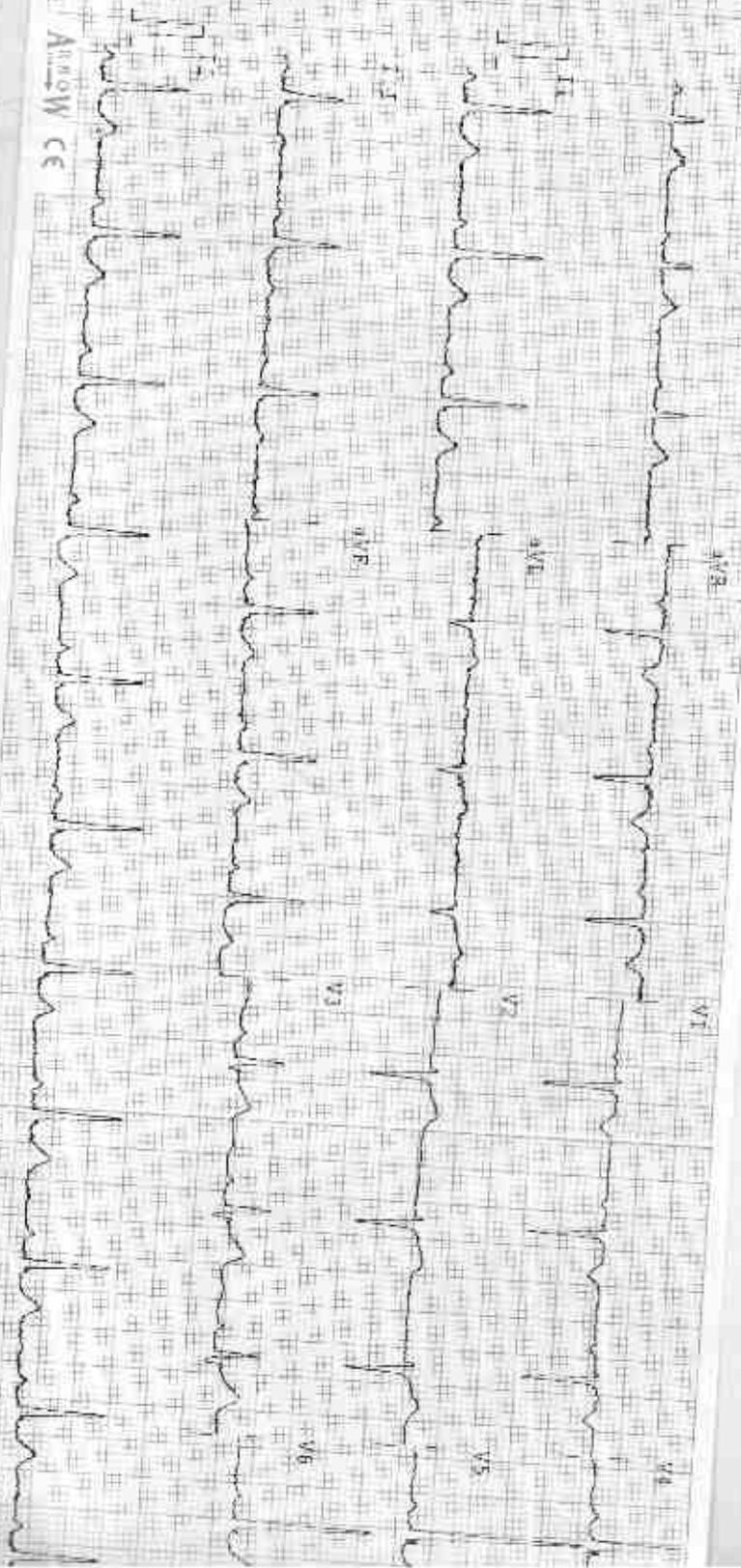
Filter: 30 Hz

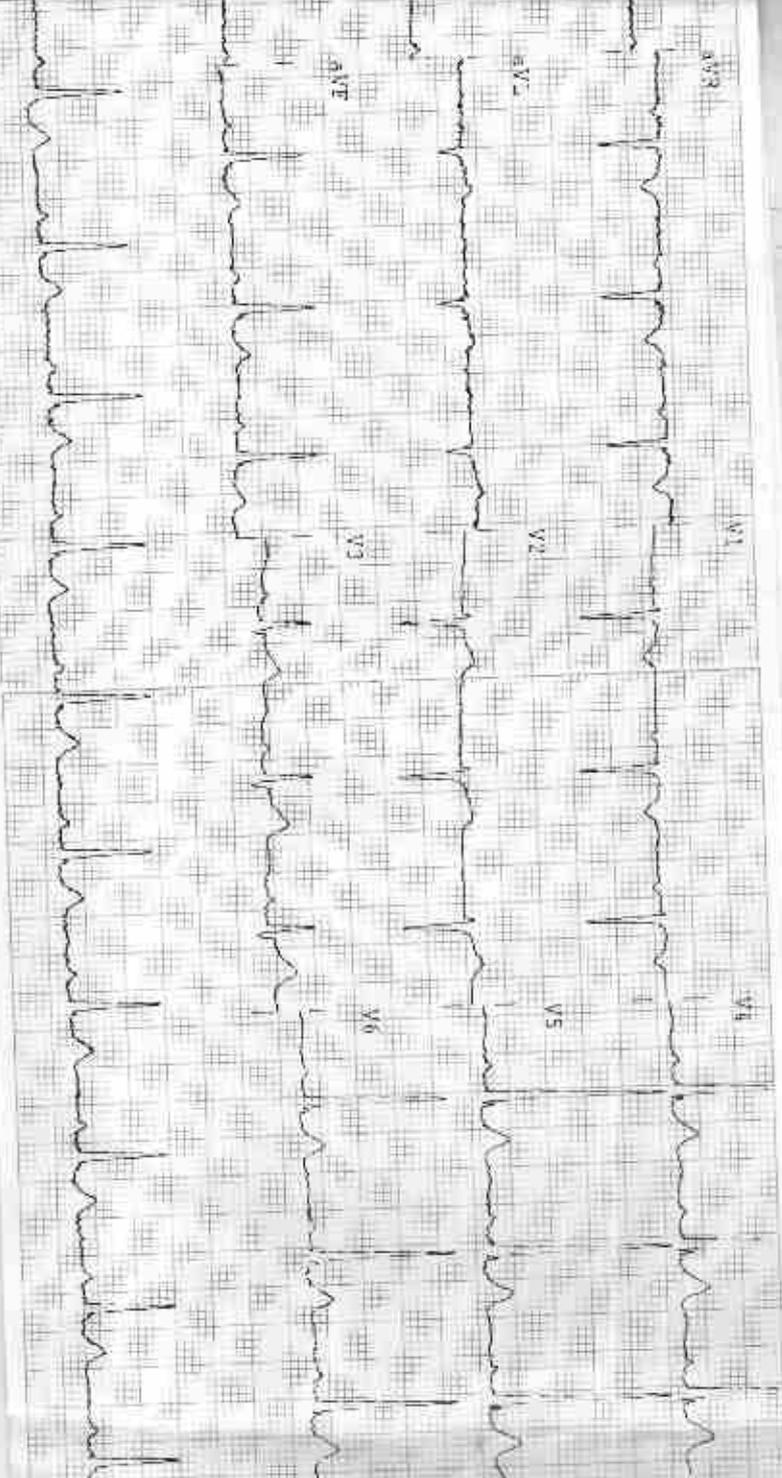
ECG Lead: II

ECG Lead: II

ALLIANCE PAPER-A-103 Test-1 ON

Arrow CE





Observations

HR 75 bpm
 P-R 100 ms
 QRS 118 ms
 QT/QTc 353/394 ms
 Axis: 48°
 T Axis: 46°
 T Axis: 51°

Indications

HR Normal
 Directional Rhythm
 Normal Electric Heart Axis

Remarks

Handwritten notes:
 Normal
 TROM
 mblp as
 2/25/20

ACORN/STAD THERM

ACORN CC



GPS Map Camera

Kota, Rajasthan, India

1A6, SFS Colony Road, New Rajeev Gandhi Nagar, VIP Colony, Talwandi, Kota, Rajasthan 324005, India

Lat 25.152726°

Long 75.851068°

15/01/23 01:23 PM