भारत सरकार



अजय रायकवार Ajay Raikwar जन्म निथि/ DOB: 29/09/1986 पुरुष / MALE

7340 4777 4405 मेरा आधार, मेरी पहचान

भारतीय विशिष्ट पहचान प्राधिकरण

पताः

S/O जम्ना प्रसाद, म. न. 419, नगर निगम कालोनी, अशोका गार्डन, हजुर, भोषाल, मध्य प्रदेश - 462023

Address:

8/O Jamuna Prasad, H., No. 419, nagar nigam colony, astjoka garden, Huzur, Bhopal, Madnya Pradesh - 462023

7340 4777 4406

MERA AADHAAR, MERI PEHACHAN





Reg. No. NH/6333/DEC-2017

GREEN CITY HOSPITAL

Near V-Mart, DIG Bungalow, Berasia Road, Bhopal Ph.: 0755-2733323



AN ISO 2015-9001 & NABH CERTIFIED HOSPITAL

Pt. Name AJAY RAIKWAR

Age 3.3. Sex. M. Date |211/22

BR-100/60 SR-100/60 SR-100/60 PUISE- 977. PUISE- 80/M HICHT -WET - ECG JUNI

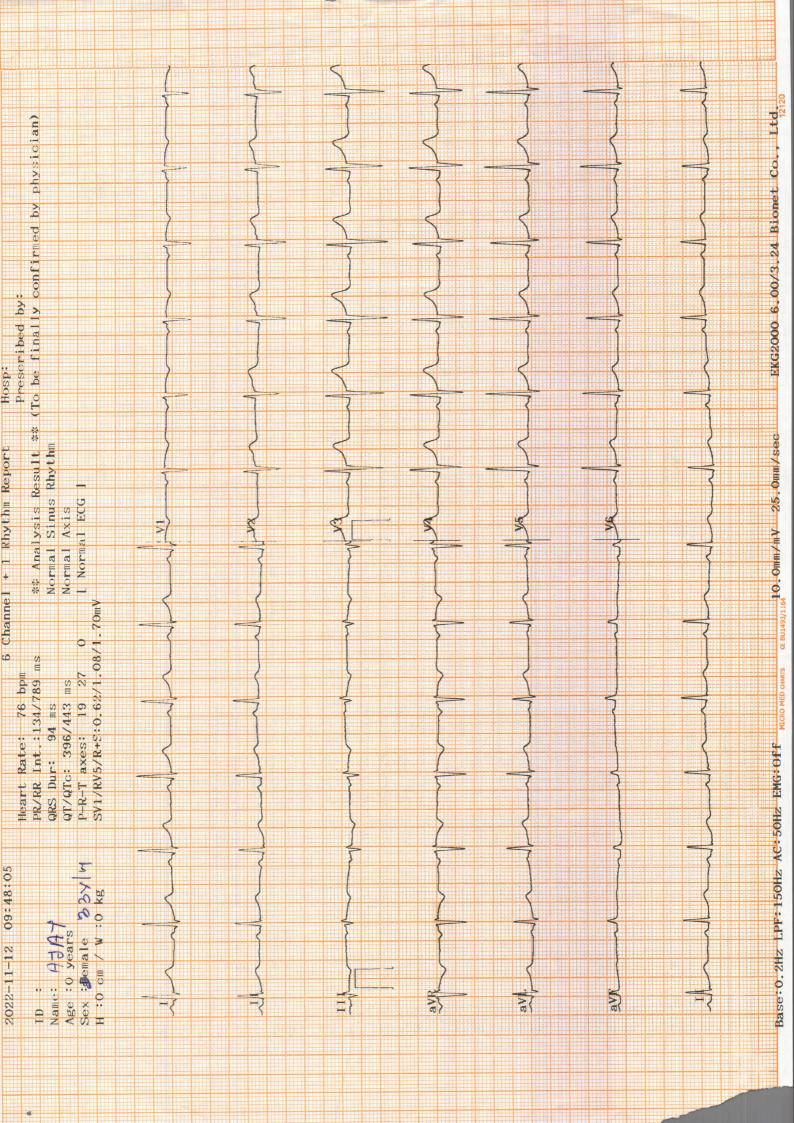
- No Haenertological Variation

- Viscon - 6/6 CB(v) - No Dental Essues

Medvally fit

GREEN CITY HOSPITAL

THOSPITAL WOSPITAL WASPITAL WA





Reg. No. NH/6333/DEC-2017



Near V-Mart, DIG Bungalow, Berasia Road, Bhopal AN ISO 2015-9001 & NABH CERTIFIED HOSPITAL

PATHOLOGY REPORT

Name

:Mr. Ajay Raikwar COPR

Age

: 36 Years

Sex : Male

Advised By: GREEN CITY HOSPITAL

Lab No.: OPD / 2

Date & : 12-Nov-2022

Time : 12:41 pm

HAEMOGRAM

Test Performfed	Value Observed	Reference Range	
Haemoglobin	15.0 gm%	13.5 - 18 gm%	
R.B.C. count	4.21 mil./cmm.	4.5 - 6.5 mil./cmm.	
Total WBC Count	6100 /cumm	4000 - 11000 /cumm	
Packed Cell Volume	39.2 %	40 - 54 %	
DIFFERENTIAL COUNT			
Neutrophil	61 %	40 - 70 %	
Lymphocytes	32 %	20 - 45 %	
Monocytes	04 %	2 - 8 %	
Eosinophil	03 %	1 - 5 %	,
Basophil	00 %	0 - 1 %	
RBC Indices			
MCV	93.2 fL	82 - 97 fL	
MCH	35.6 pg	27 - 32 pg	
MCHC	38.23 %	32 - 36 %	
Platelets Indices			
Platelet Count	2.44	1.5 - 4.5	
ESR	07 mmFHr	0 - 16 mmFHr	
Blood Group	" AB " POSITIVE		



- Fulls

Please Correlate clinically as well as with other investigative findings. This report is not valid for medico legal purpose.



Near V-Mart, DIG Bungalow, Berasia Road, Bhopal AN ISO 2015-9001 & NABH CERTIFIED HOSPITAL



PATHOLOGY REPORT

Name

:Mr. Ajay Raikwar COPR

Age

: 36 Years

Sex

: Male

Advised By: GREEN CITY HOSPITAL

Lab No.: OPD / 2

Date & : 12-Nov-2022

Time

: 12:53 pm

GGTP

Test Performfed	Value Observed	Reference Range	
Gamma GT	36.1	10 45 11/1	

Dr. Pritha Dutta MBBS, MD Biochemistry





Reg. No. NH/6333/DEC-2017



Near V-Mart, DIG Bungalow, Berasia Road, Bhopal AN ISO 2015-9001 & NABH CERTIFIED HOSPITAL

PATHOLOGY REPORT

NAme

:Mr. Ajay Raikwar COPR

Age

: 36 Years Sex

:Male

Advised By : GREEN CITY HOSPITAL

Lab No.

:OPD / 2

Date &

:12-Nov-202;

Time

: 12:45 pm

BIOCHEMISTRY

Test Performed	Value Observed	Reference Range	
Serum Urea	: 15.3 mg/dl	10 - 45 mg/dl	
Serum Creatinine	: 1.0mg/dl	0.50 - 1.0	
Serum Uric Acid	: 5.5	Male : < 7.0 mg/dl Female : < 6.0 mg/dl	

Dr. Pritha Dutta MBBS, MD Biochemistry

Technologist

Please Correlate clinically as well as with other investigative findings. This report is not valid for medico legal purpose.



Reg. No. NH/6333/DEC-2017



Near V-Mart, DIG Bungalow, Berasia Road, Bhopal AN ISO 2015-9001 & NABH CERTIFIED HOSPITAL

PATHOLOGY REPORT

Name

:Mr. Ajay Raikwar COPR

Age

: 36 Years Sex

: Male

Advised By : GREEN CITY HOSPITAL

Lab No.: OPD / 2

Date & : 12-Nov-2022

Time : 12:45 pm

LIVER FUNCTION TEST

Test Performfed	Value Observed	Reference Range	
Total Bilirubin	0.50 mg/dl	0.3 - 1.2 mg/dl	
Direct Bilirubin	0.13 mg/dl	0.1 - 0.3 mg/dl	
Indirect Bilirubin	0.37 mg/dl	0.2 - 0.8 mg/dl	
SGOT	32.3 U/L	5 - 46 U/L	
SGPT (ALT)	57.4 U/L	5 - 49 U/L	
Alkaline Phosphatase	244.4U/L U/L	80 - 306 U/L	
Total Protein	6.3 gm/dl	4.6 - 7.0 gm/dl	
Albumin	3.7 gm/dl	3.5 - 5.2 gm/dl	
Globulin	2.6 gm/dl	2.3 - 3.5 gm/dl	

Dr. Pritha Dutta MBBS, MD Biochemistry

Technologist



Reg. No. NH/6333/DEC-2017



Near V-Mart, DIG Bungalow, Berasia Road, Bhopal AN ISO 2015-9001 & NABH CERTIFIED HOSPITAL

PATHOLOGY REPORT

Name

:Mr. Ajay Raikwar COPR

Age

: 36 Years Sex

: Male

Advised By : GREEN CITY HOSPITAL

Lab No.: OPD / 2

Date & : 12-Nov-2022

Time

: 12:47 pm

LIPID PROFILE

Test Performfed	Value Observed	Reference Range
S. Cholesterol (Total)	227.9mg/dl	Desirable Level :< 200 mg/dl Borderline level : 200-239 mg/dl High Level > 240 mg/dl
S. Triglycerides	163.1mg/dl	Desirable level :< 150 mg/dl Borderline level :150 - 200 mg/dl High Level: > 200 mg/dl
HDL Cholesterol	47.3 mg/dl	35 - 80 mg/dl
LDL Cholesterol	147.98	Desirable Level:< 130 mg/dl Borderline level:130-180mg/dl
VLDL Cholesterol	32.62	High level: >180 mg/dl Desirable level: < 30 mg/dl Borderline level: 30-45 mg/dl High level: > 45 mg/dl

Dr. Pritha Dutta MBBS, MD Biochemistry

Technologist



Near V-Mart, DIG Bungalow, Berasia Road, Bhopal AN ISO 2015-9001 & NABH CERTIFIED HOSPITAL



PATHOLOGY REPORT

Name

:Mr. Ajay Raikwar COPR

Age

: 36 Years

Sex

: Male

Advised By: GREEN CITY HOSPITAL

Lab No.: OPD / 2

Date & : 12-Nov-2022

Time : 12:36 pm

URINE ROUTINE MICROSCOPIC EXAMINATION

Test Performfed	Value Observed	
Physical Examination Volume Colour Appearance	20 ml Pale Yellow Clear	
Reaction (pH)	Acidic	3
Chemical Examination Albumin SUGAR	Nil Nil	
Microscopic Examination		
PUS(WBC) Cells	3-4 /hpf	/hpf
RBC	Nil /hpf	/hpf
Epithelial Cells	1-2 /hpf	
Casts	Absent	/hpf
Crystals	Absent	

Dr. Pritha Dutta MBBS, MD Biochemistry





Reg. No. NH/6333/DEC-2017



Near V-Mart, DIG Bungalow, Berasia Road, Bhopal AN ISO 2015-9001 & NABH CERTIFIED HOSPITAL

PATHOLOGY REPORT

Name

:Mr. Ajay Raikwar COPR

Advised By: GREEN CITY HOSPITAL

Age :

: 36 Years

Sex : Male

Lab No.: OPD / 2

Date & : 12-Nov-2022

Time

: 1:44 pm

SERUM PROSTATE SPECIFIC ANTIGEN (PSA)

Test Performfed

Value Observed

Reference Range

Prostatic Specific Antigen

P.S.A

2.9ng/ml

Healthy Male: Upto 4.0

Male with BPH: 10.20 +/- 4.0

Prostatic Cancer

Stage A: 9.39 +/- 8.09 Stage B: 17.45 +/- 16.83 Stage C: 55.14 +/- 51.6 Stage D: 118.92+/- 50.0

> Dr. Pritha Dutta MBBS, MD Biochemistry

Technologist

Please Correlate clinically as well as with other investigative findings. This report is not valid for medico legal purpose.



Reg. No. NH/6333/DEC-2017

Near V-Mart, DIG Bungalow, Berasia Road, Bhopal AN ISO 2015-9001 & NABH CERTIFIED HOSPITAL

PATHOLOGY REPORT

Name

:Mr. Ajay Raikwar COPR

Age

: 36 Years

Time

: Male

: 3:38 pm

Advised By: GREEN CITY HOSPITAL

Lab No.: OPD / 2

Date & : 12-Nov-2022

GLYCOSYLATED HEMOGLOBIN (HBA 1C)

Result

5.1

Reference Range

7%: indicates good diabetic control 10%:Indicates fair diabetic control 13-20%:Indicates poor diabetic control

> Dr. Pritha Dutta MBBS, MD

Biochemistry

echnologist



Reg. No. NH/6333/DEC-2017

Near V-Mart, DIG Bungalow, Berasia Road, Bhopal AN ISO 2015-9001 & NABH CERTIFIED HOSPITAL



PATHOLOGY REPORT

NAme

:Mr. Ajay Raikwar COPR

Age

: 36 Years Sex

: Male

Advised By : GREEN CITY HOSPITAL

Lab No. : OPD / 2

Date &

:12-Nov-2022

Time

: 3:38 pm

BIOCHEMISTRY

Test Performed	Value Observed	Reference Range
Blood Glucose(Fasting) Blood Glucose (Post-Prandial)	: 89.0 mg/dl : 112.6mg/dl	70 - 110 mg/dl upto 140 mg/dl

Dr. Pritha Dutta MBBS, MD Biochemistry



PROCESSED AT:

Thyrocare

D-37/1,TTC MIDC,Turbhe, Navi Mumbai-400 703







REPORT

NAME : MR AJAY RAJKWAR (36Y/M)

REF. BY : GREEN CITY
TEST ASKED : T3-T4-TSH

SAMPLE COLLECTED AT:

(4620014663),GREEN CITY HOSPITAL,NEAR V-MART, BERASIA ROAD, DIG BUNGALOW, BHOPAL, MADHYA

PRADESH.,462001

TEST NAME	TECHNOLOGY	VALUE	UNITS	REFERENCE RANGE
TOTAL TRIIODOTHYRONINE (T3)	C.L.I.A	104	ng/dl	60-200
TOTAL THYROXINE (T4)	C.L.I.A	8.0	μg/dl	4.5-12
THYROID STIMULATING HORMONE (TSH)	C.L.I.A	2.64	μIU/ml	0.3-5.5

Comments: IF NOT ON DRUGS SUGGESTED FT3 & FT4 ESTIMATION

Please correlate with clinical conditions.

Method:

T3 - Competitive Chemi Luminescent Immuno Assay

T4 - Competitive Chemi Luminescent Immuno Assay

TSH - SANDWICH CHEMI LUMINESCENT IMMUNO ASSAY

~~ End of report ~~

Sample Collected on (SCT) : 12 NOV 2022 12:05
Sample Received on (SRT) : 12 NOV 2022 12:35
Report Released on (RRT) : 12 NOV 2022 09:33
Sample Type : SERUM

Labcode : 0810119914/A7220

Barcode : AA019222

Dr Kuldeep Singh MD(Path)

Dr Sachin Patil MD(Path)

Page: 1 of 2

CONDITIONS OF REPORTING

- The reported results are for information and interpretation of the referring doctor only.
- v It is presumed that the tests performed on the specimen belong to the patient; named or identified.
- Results of tests may vary from laboratory to laboratory and also in some parameters from time to time for the same patient.
- v Should the results indicate an unexpected abnormality, the same should be reconfirmed.
- v Only such medical professionals who understand reporting units, reference ranges and limitations of technologies should interpret results.
- v This report is not valid for medico-legal purpose.
- v Neither Thyrocare, nor its employees/representatives assume any liability, responsibility for any loss or damage that may be incurred by any person as a result of presuming the meaning or contents of the report.
- Thyrocare Discovery video link :- https://youtu.be/nbdYeRqYyQc
- v For clinical support please contact @8450950852,8450950853,8450950854 between 10:00 to 18:00

EXPLANATIONS

- v Majority of the specimen processed in the laboratory are collected by Pathologists and Hospitals we call them as "Clients".
- v Name The name is as declared by the client and recored by the personnel who collected the specimen.
- v Ref.Dr The name of the doctor who has recommended testing as declared by the client.
- v Labcode This is the accession number in our laboratory and it helps us in archiving and retrieving the data.
- Barcode This is the specimen identity number and it states that the results are for the specimen bearing the barcode (irrespective of the name).
- v SCP Specimen Collection Point This is the location where the blood or specimen was collected as declared by the client.
- v SCT Specimen Collection Time The time when specimen was collected as declared by the client.
- v SRT Specimen Receiving Time This time when the specimen reached our laboratory.
- v RRT Report Releasing Time The time when our pathologist has released the values for Reporting.
- Reference Range Means the range of values in which 95% of the normal population would fall.

SUGGESTIONS

- Values out of reference range requires reconfirmation before starting any medical treatment.
- Retesting is needed if you suspect any quality shortcomings.
- Testing or retesting should be done in accredited laboratories.
- For suggestions, complaints or feedback, write to us at info@thyrocare.com or call us on

022-3090 0000 / 6712 3400

v SMS:<Labcode No.> to 9870666333





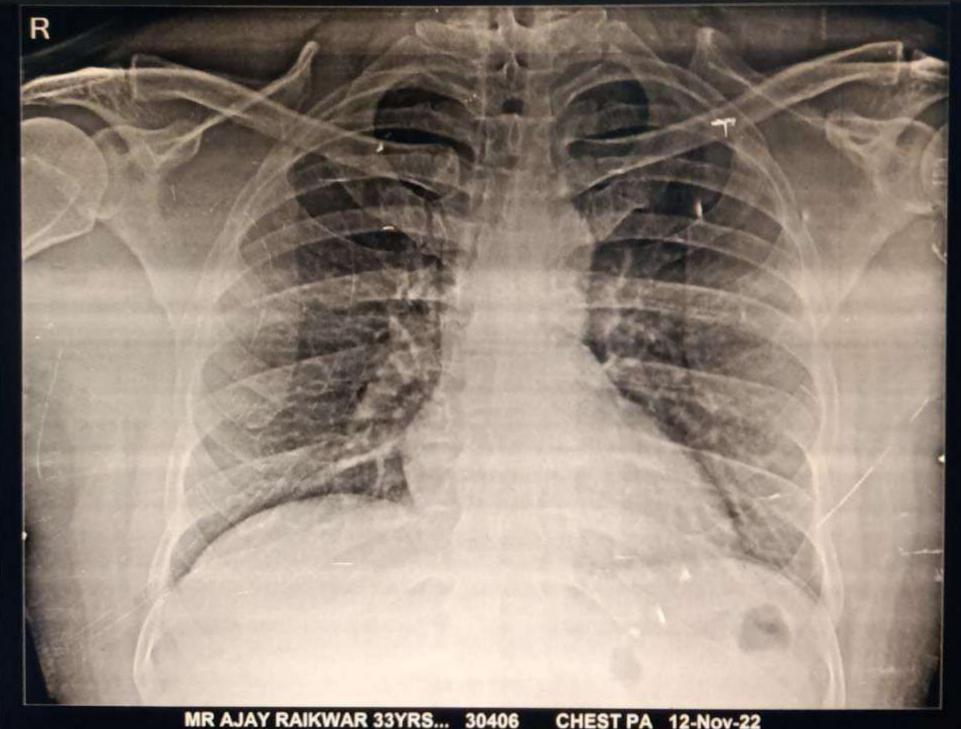
BOOK A TEST

Give a Call - 022 4128 2828


WhatsApp **TGS** to 8104112632

Email to tgs@focustb.com

Page: 2 of 2

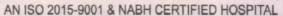


MR AJAY RAIKWAR 33YRS... 30406 CHEST PA 12-Nov-22 GREEN CITY HOSPITAL, D.I.G. BUNGLOW, BHOPAL





Near V-Mart, DIG Bungalow, Berasia Road, Bhopal Ph.: 0755-2733323





Name of Patient: Mr. AJAY RAIKWAR	Age/Sex: 33 Y/M	Procedure Date: 12.11.2022
Ref. By: Green City Hospital		Reporting Date: 12.11.2022

X-RAY CHEST

- > Bilateral lung parenchyma is clear.
- > Bilateral hilar shadow is normal.
- > Trachea midline is normal.
- > Bilateral CP angle are clear.
- > Cardio thoracic ratio is normal.

Impression: No remarkable abnormality seen in present study.

DR. NITIN KHANTAL CONSULTANT RADIOLOGIST

SCIENCE OF RADIOLOGICAL DAIGNOSIS IS BASED ON INTERPRETATION OF VARIOUS SHADOW PRODUCED BY BOTH NORMAL AND ABNORMAL TISSUES, DISSIMILAR DIVERSE DISEASES PRODUCE SIMILAR SHADOWS, HENCE THIS REPORT REPRESENT VARIOUS POSSIBILITIES AND NOT MEANT FOR MEDICO-LEGAL PURPOSES