

Rama Krishna Multispeciality Hospital

257-A, TALWANDI, KOTA (RAJ.) • Tel: 0744-3562955, M. 9414227325 www.ramakrishnahospital.com | Email: rxkota@gmail.com

Post Bho Sinka

11/3/23

DOJ- 1/7/84 Mob. 28382 + 3259

1-96 SPUL 991/ DP-120/86 DT-1489 WH 51K IMI 21

Chart I 82

Ahr . 819

ENT-Lefter who fit
Det @
Vin N/7 New regard. readygler
Sky? payed offer

pt & pour dos

Yand 120382



प्रतिमा सिन्हा Pratibha Sinha जन्म तिथि/ DOB: 01/07/1984

5899 9070 7093

आधार-आम आदमी का अधिकार



W/O: रवि रंजन प्रसाद,#

51/सी, रायपुर खुर्द, रायपुर खुर्द, चंडीगड़, Chandigath

चंडीगढ़ - 160003

WO: Ravi Ranjan Prasad, # 51/C,

Raipur Khurd, Raipur Khurd,

Chandigath - 160003

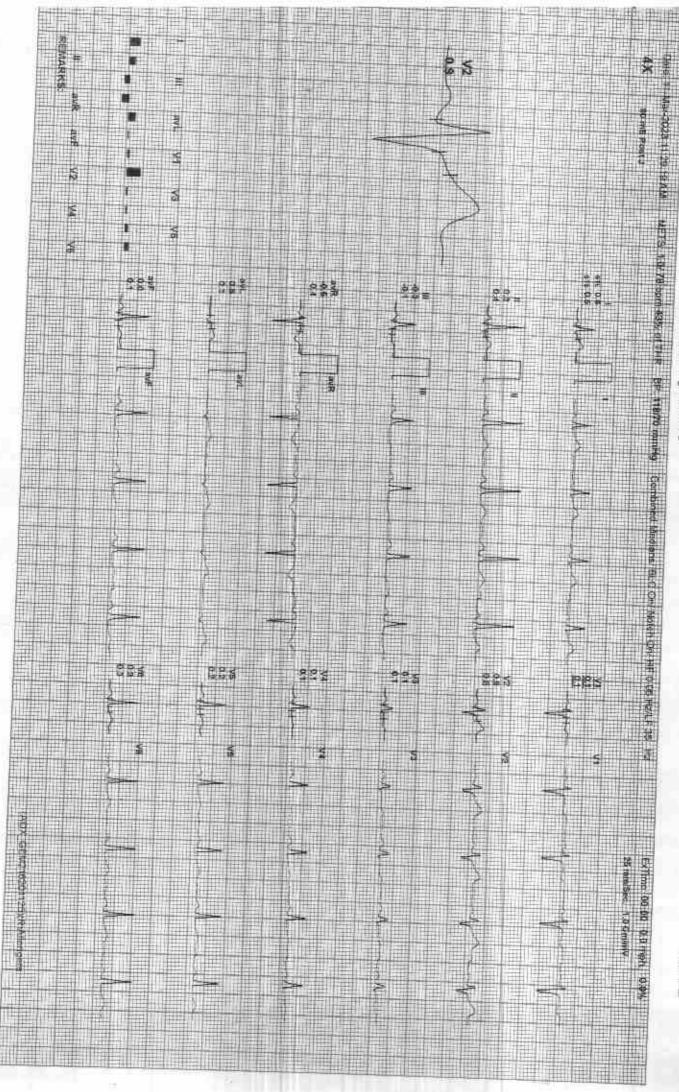





	7	1	r	1
	d	0	١,	p
	(1)	
•	ż	Ť	Š	
	3	=	į.	
	ζ	Ξ	ì	
١	s	Ξ	ě	

t	150	
H	ř	į
b	de)

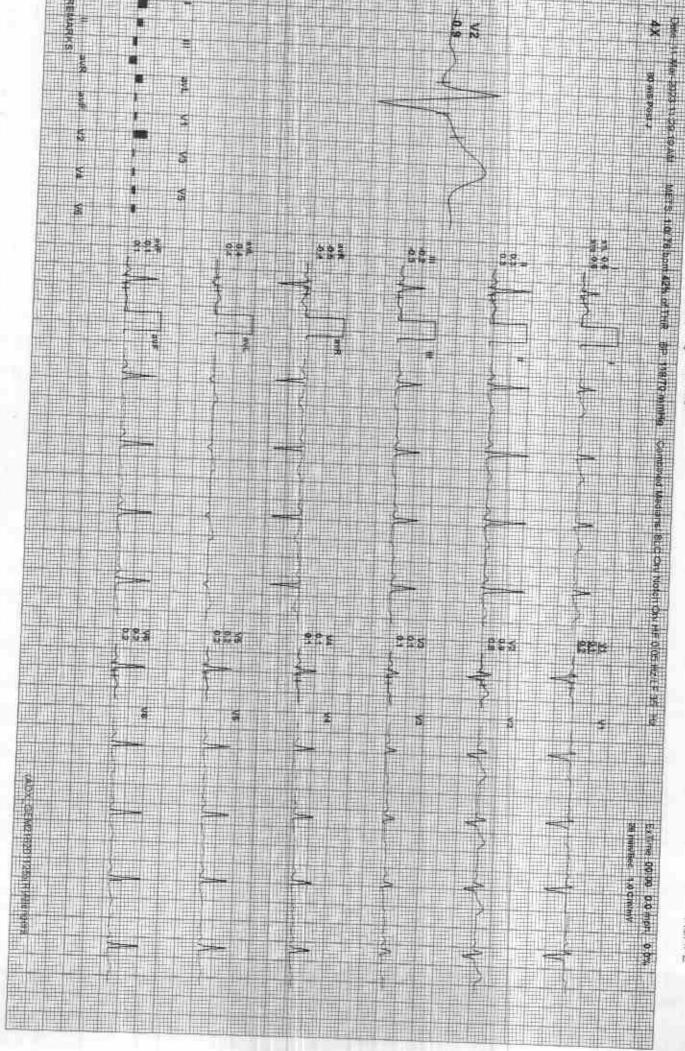
	ilest Com	Exercise Time 106.53 Max ER Attained 1772 bpm 95% of Target (82 Max BP Attained 140.90 Max WorkLoad Attained 8 Fair response to indirect a	TINUINGS:	14.16 5.97 00.0 00.0 01.0	74.09 5:00 00.0 01.0	13.09 4.00 000 000	7 3209 320 000 000 010	11:09 2:00 00:0 00:0 01:0	00.1	0909 053 034 140 080	02.5 12.0 07.1	70.5 300 017 100 047	Since 1 07.0 00.0 01.0	00.00 0.00 0.00	m Up 0.150 0.35 0.35 0.00 0.10	0.10	0.00	Speedimph) Elexation ME19
				51 %	S	£7 %	in F			95 %	79 %	70 %	46 %	47 %	42%	8	43 %	2 THR
Design of the second of the se				30.00		138/80						124/80 158	05/18/13	118/70 100	118770 090	680 07811	118//0 992	**
Double: DR YASH BHARGAVA				8 8			1			3 (8		00	





BRUCE:Standing(0:35)



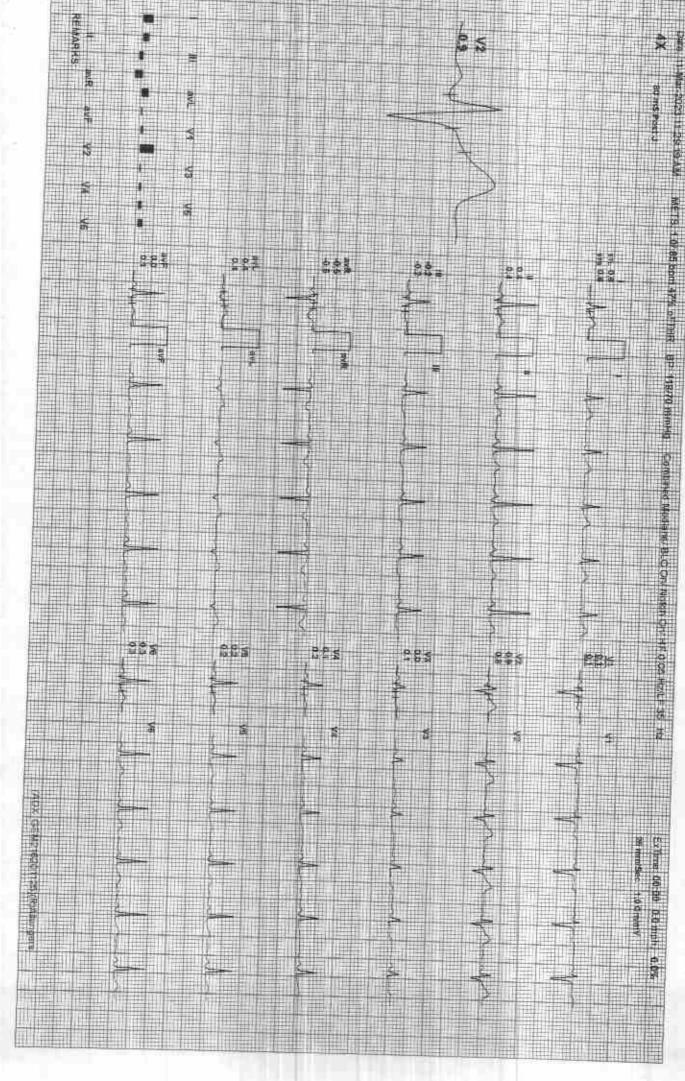


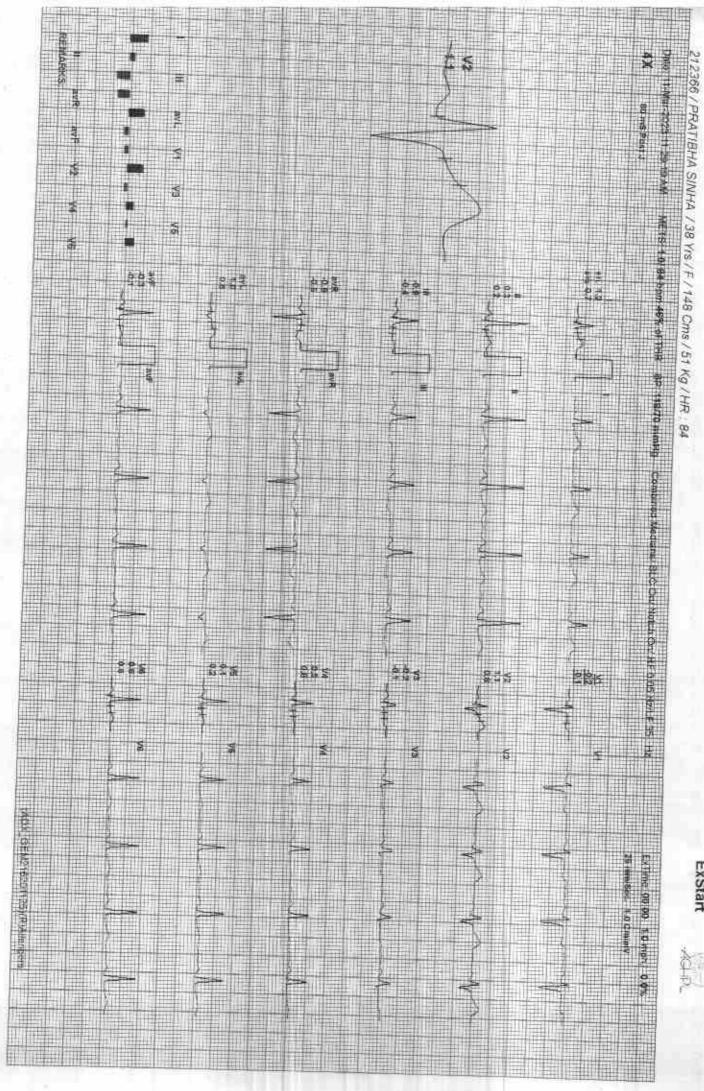
Standard Strick of Phone 25 and The phone share 4

BRUCE:HV(0:33)

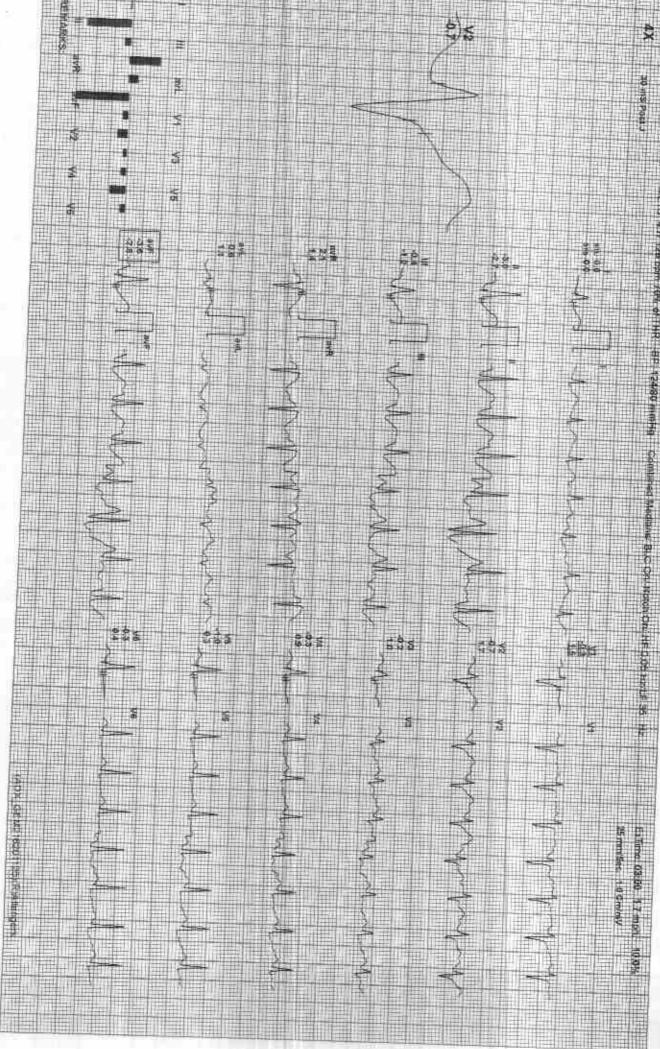


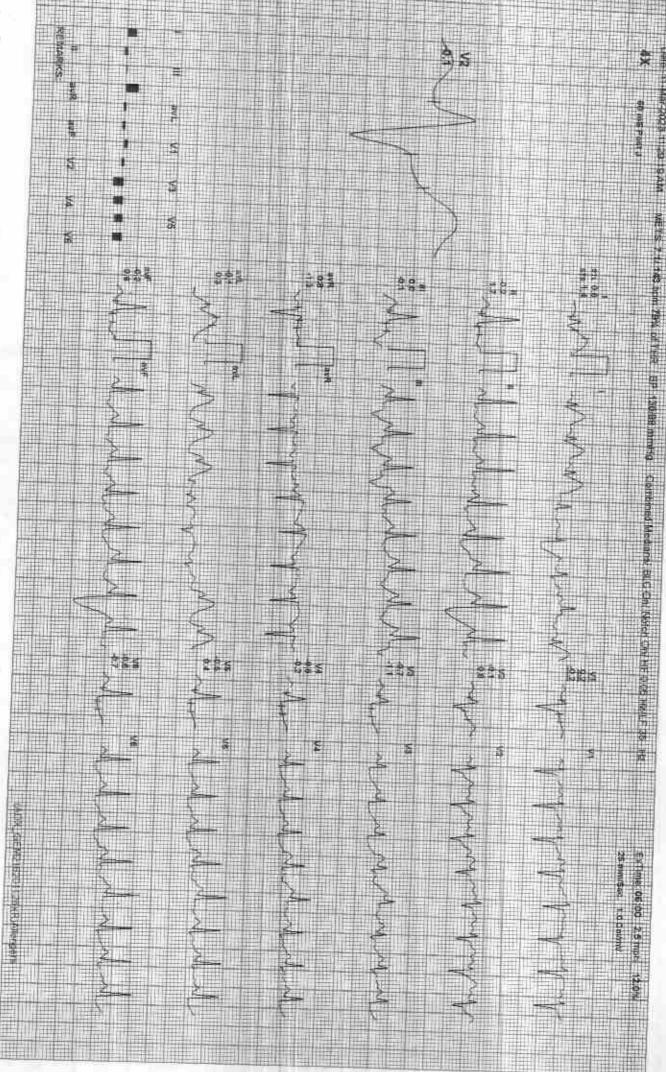
BRUCE:Warm Up(0:36)







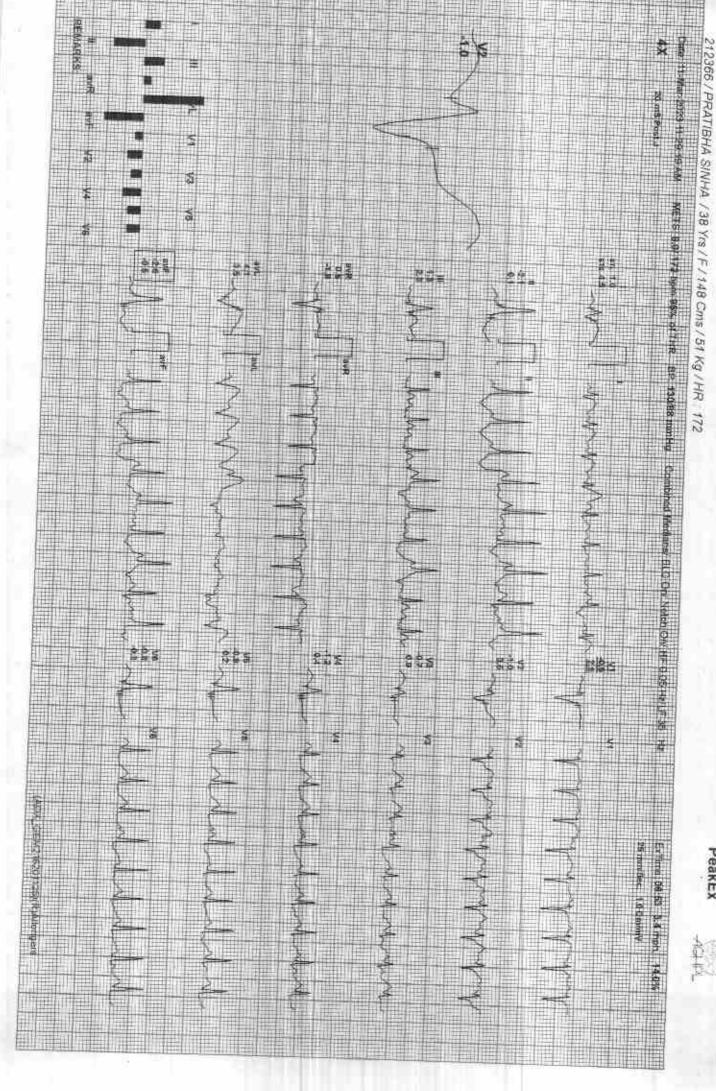





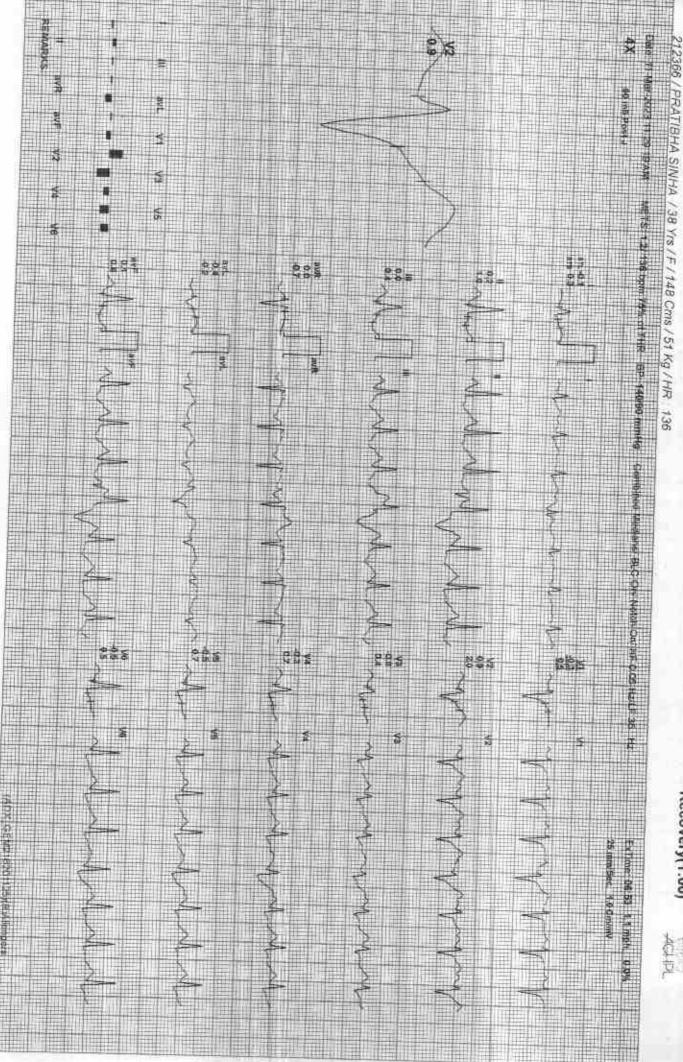
BRUCE:Stage 2(3:00)

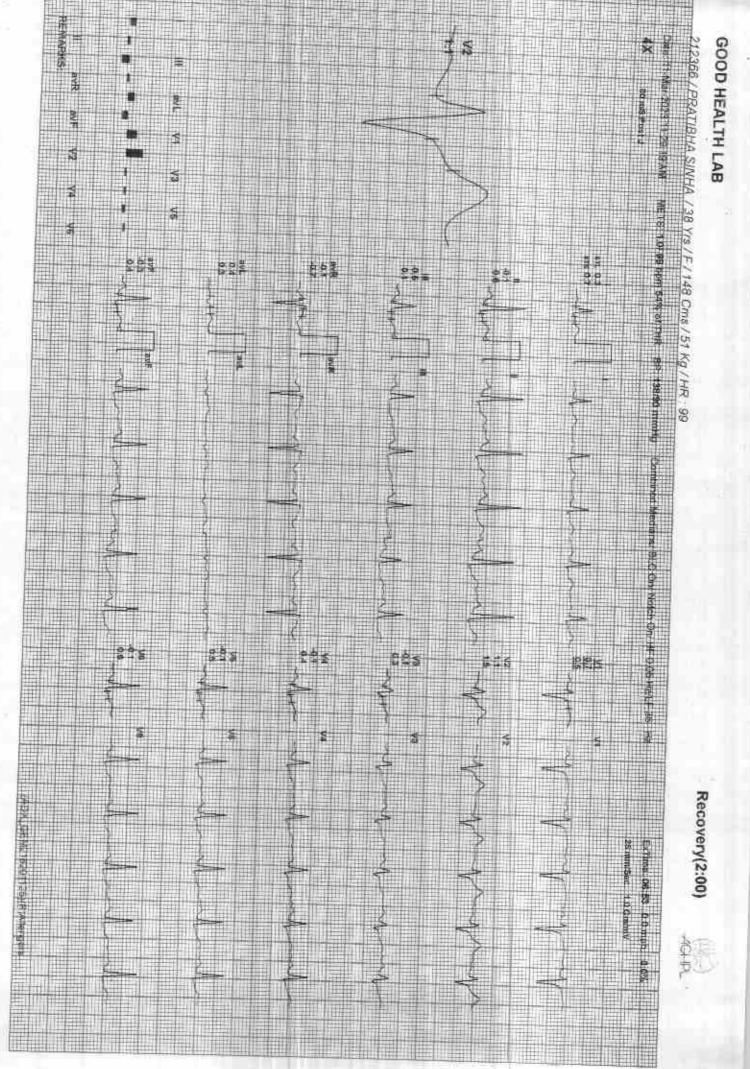


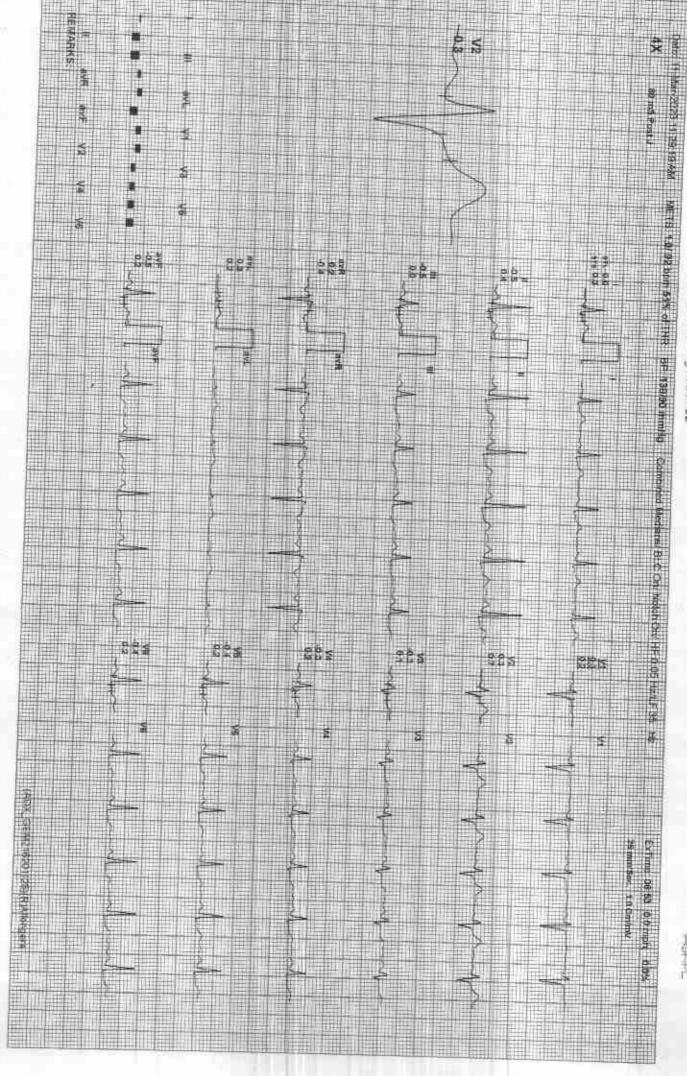








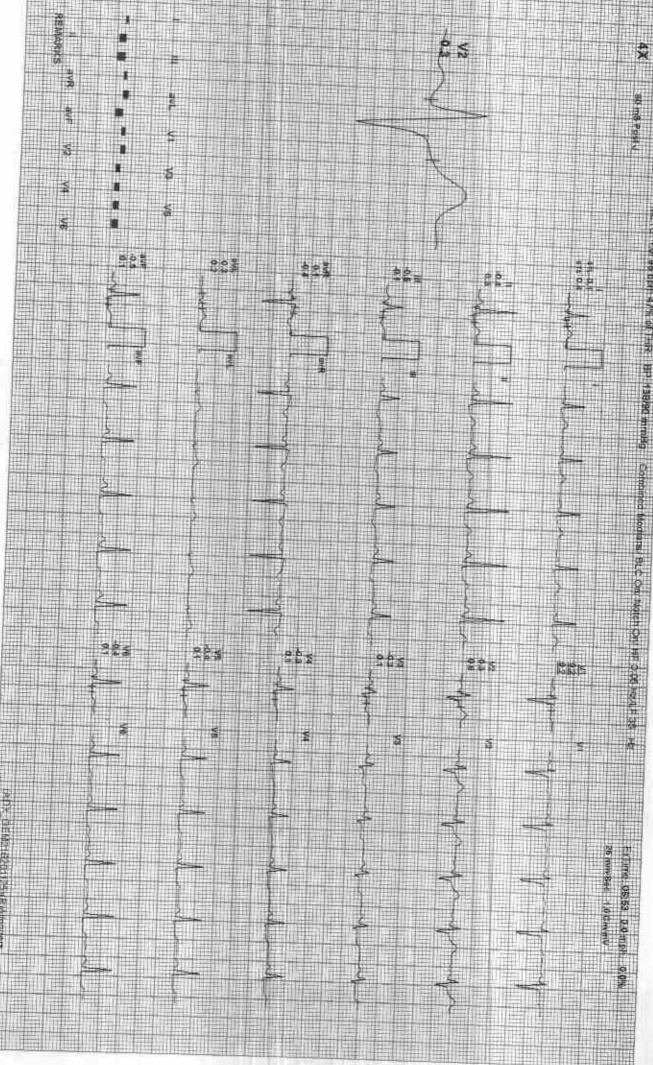






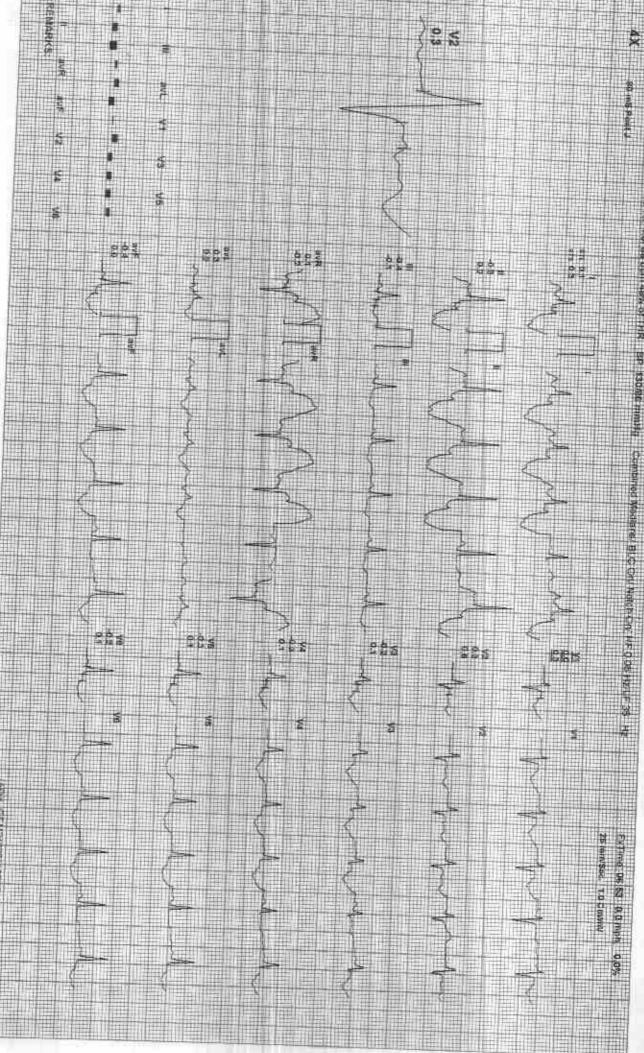


GOOD HEALTH LAB



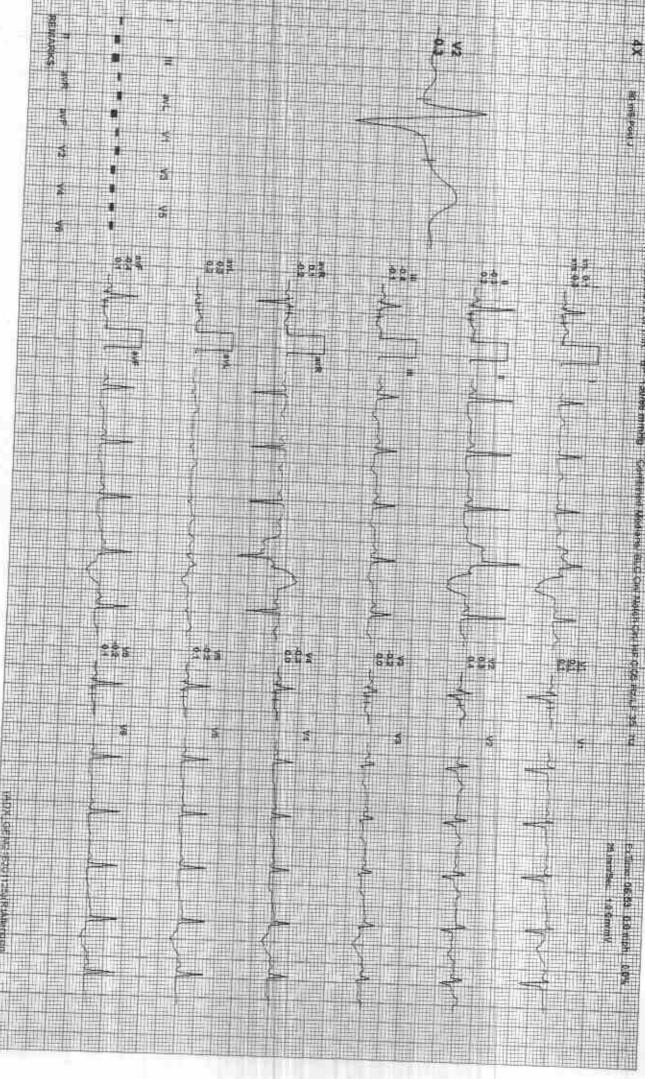


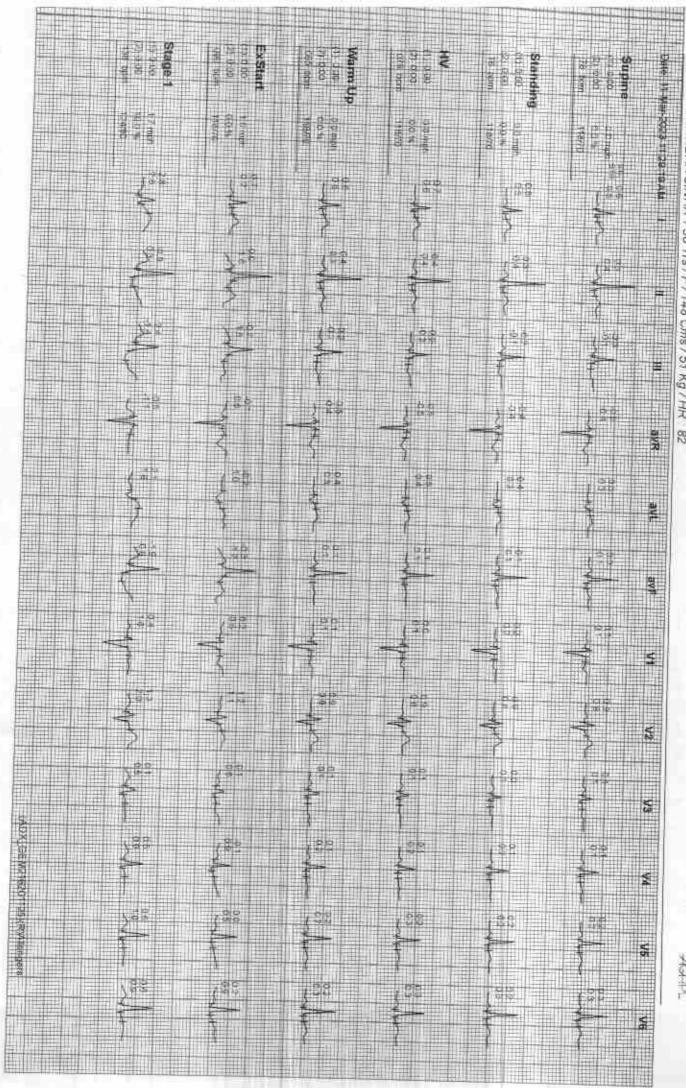
Recovery(4:00)



Recovery(5:00)



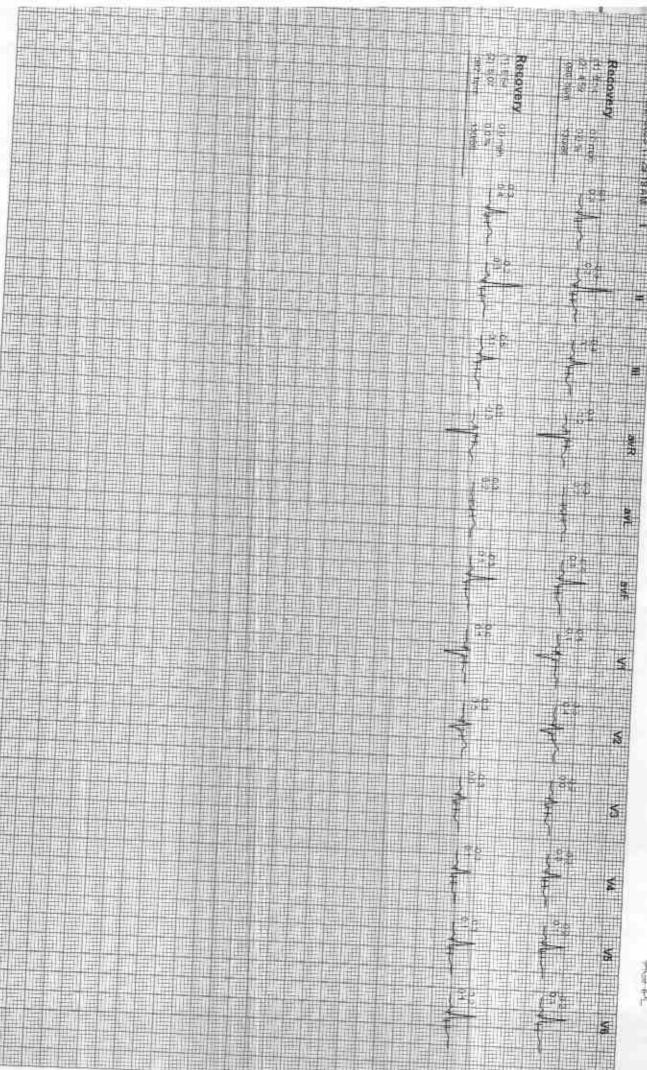






THE STATE OF THE SECOND ST		Recovery	Peaker The Control of	212356 / PRATIBHA SINHA / 38
			5	Yrs/F/148 Cms/51 /
		\$\$\$ _ {	, 	2 82
				= 3
				S.
				Average





verage





RAMAKRISHNA HOSPITAL

(UNIT OF DR. L.K. BHARGAVA & SONS HUF)



. Casaronii	PALITA TRANSPORT OF ACCUSED	Patient Report		
Name:	PRATIBHA	553	PID: 19	
Age :	38 Years	Gender: Female	Sample Mode:	Whole Blood
Dr. Name	e: DR.YASH		Sequence ID:	202303110015

Run Date: 11/03/2023 Printed ON: 11/03/2023 12:48:09 pm

Parameter	Result	Flags	Units	Limits	WBC
WBC	4		x 10° /uL	4-10	tool tool
LYMP#	2		x 10 ² /uL	1-5	
MID#	0.3		x 10 ³ /uL	0.1-1.5	
GRAN#	1.7	L	x 10 ³ /uL	2-7	
LYMP%	51.2	H	96	20-40	
MID%	9.5		%	3-15	
GRAN%	39.3	L	96	40-60	RBC
RBC	3.34	L	x 10 ⁶ /uL	3.8-4.8	l l l
HGB	9.8	L	g/dL	12-15	
HÇT	35	L	%	36.1-44.3	
MCV	104.7	H	fl.	83-103	
MCH	29.3		pg	27-32	
MCHC	28	L	g/dL	31.5-34.5	
RDW-CV	13.4		96	11.6-15.4	
RDW-SD	42.4		fL	39-46	PLY :
PLT	258		x 10 ³ /uL	150-410	123
MPV	10		fL	5.9-12.3	
PCT	0.258		96	0.22-0.44	
PDW	16.4		96	8.3-25	
PLCR	42.1	H	96	16.3-36.3	
PLCC	108.6		$\times 10^3 / uL$		

Histogram Flags: ?Monocytosis, ?Macrocytosis, ?Hypocromia, ?Granulocytopenia, ?Macrocytic Anemia

Comments:

Signature of Technician

Conditions of Reporting:

We use best of the kits from international Market & the quality control is done by putting up Fresh standard/Control with each running The reported result are for information and for interpretation of the Refering Doctor only.

Results of tests may vary from laboratory to laboratory and also in some parameters time to time for the same patient.
This report is not valid for any medico-legal purposes.

Result of card test are limited by time of Reading the card.

257-A, Sheela Chaudhary Road, Talwandi, KOTA-5 (Raj.)

Tel 0744-3562955, Mob.: 9414227325, 9610209797 | E-mail: rxkota@gmail.com

Dr. Preeti Pathak, MD. (Path.) Reg. 24703/15880



RAMAKRISHNA HOSPITAL

JUNIT OF DR. L.K. BHARGAVA & SONS HUF)



PATIENT'S NAME: PRATIBHA SINHA

LAB NO.

: 0138

REF. BY

: Dr. YASH BHARGAVA, M.S. (SURGEON)

AGE/SEX: 38 Years/Female

DATE: 11/03/2023

HAEMATOLOGY

Test Name

Test Results

Normal Range

Blood Group Rh Factor

TEST

RESULT

BLOOD GROUP

В

Rh FACTOR

POSITIVE

ESR

6 MM in 1st hr.

0-20 MM in 1st hr.

BIO-CHEMISTRY

Test Name	Test Results	Normal Range
Blood Sugar Fasting	88:00 mg/dL	70.00-110.00 mg/dL
Serum Total Protein A/G Ratio	M1	
Tatal Proteins	7.10 g/dL	6.0-8.5
Albumin	4.30 g/dL	3.4-5.0
Globulin	2.80 g/dL	2.3-3.5
A/G Ratio	1 53:1	1.0-2.3
Serum for Gamma Glutamyl Transferase	32.00 U/L	9.00-52.00 U/L
Serum Alkaline Phosphatase	116.00 IU/L	0.00-270.00 IU/L
Aspartate-Aminotransferase (AST/SGOT)	14.00 IU/L	0.00-38.00 IU/L
Alanine-Aminotransferase (ALT/SGPT)	19.00 IU/L	0.00-40.00 IU/L
JRIC ACID	4.3 mg/dl	2.3 - 6.1 (Female)
		3.6 - 8.2 (Male)
BUN	16.00 mg/dL	15.00-45.00 mg/dL

Conditions of Reporting:

Signature of Technician

Creatinine

We use best of the kits from international Market & the quality control is done by putting up Fresh standard/Control with each running. The reported result are for information and for interpretation of the Refering Doctor only

0.76 mg/dL

Results of tests may vary from laboratory to leboratory and also in some parameters time to time for the same patient. This report is not valid for any medico-legal purposes.

Result of card test are limited by time of Reading the card.

257-A, Sheela Chaudhary Road, Talwandi, KOTA-5 (Raj.)

Tel 0744-3562955, Mob.: 9414227325, 9610209797 | E-mail : rxkota@gmail.com

Dr. Presti Pathak, MD. (Path.) Reg. 24703/15880

0.70-1.30 mg



RAMAKRISHNA HOSPITAL

[UNIT OF DR. L.K. BHARGAVA & SONS HUF]



PATIENT'S NAME: PRATIBHA SINHA

AGE/SEX: 38 Years/Female

LAB NO.

: 0138

DATE: 11/03/2023

REF. BY

: Dr. YASH BHARGAVA, M.S. (SURGEON)

DIO	C222	TOB ALL	CON	22.614
BIO	-UH	EV	151	KY

Test Name	Test Results	Normal Range
Serum Total Protein A/6	3 Ratio	
Tatal Proteins	7.10 g/dL	6.0-8.5
Albumin	4.30 g/dL	3.4-5.0
Globulin	2.80 g/dL	2.3-3.5
A/G Ratio	1.53:1	1.0-2.3

ORGAN PANEL

Lipid Profile

ST VALUE UNIT	NORMAL VALUE
1.0 mg/d	L 130-200 mg%
	N
N 4 4 1 1 1 1 1 1 1 1 1 1 1 1 1 1 1 1 1	0.0-4.97
.07	0.0-3.55
	1.0 mg/d 2.0 mg/d .0 mg/d 0.0 mg/d .0 mg/d .0 mg/d .0 mg/d .0.0 mg/d

Signature of Technician

Conditions of Reporting:

We use best of the kits from international Market & the quality control is done by putting up Frash standard/Control with each running. The reported result are for information and for interpretation of the Rafering Doctor only

Results of tests may vary from laboratory to laboratory and also in some parameters time to time for the same patient.

This report is not valid for any medico-legal purposes. Result of card test are limited by time of Reading the card.

257-A, Sheela Chaudhary Road, Talwandi, KOTA-5 (Raj.)

Tel 0744-3562955, Mob.: 9414227325, 9610209797 | E-mail : rxkota@gmail.com

Dr. 2007 Partirak Res. No. - 1703/15880

Dr. Preeti Pathak, MD. (Path.) Reg. 24703/15880



RAMAKRISHNA HOSPITAL

UNIT OF DR. L.K. BHARGAVA & SONS HUF!



PATIENT'S NAME: PRATIBHA SINHA

AGE/SEX: 38 Years/Female

LAB NO.

: 0138

DATE: 11/03/2023

REF, BY

: Dr. VASH BHARGAVA, M.S. (SURGEON)

RI	$\Omega = i$	LI	EMI	CT	DV
DI	0-1		LIVE		P. 1

Test Name	Test Results	Normal Range				
Serum Bilirubin						
Test Interval	TestValue	Unit	Typical Reference			
Total Bilirubin Direct Bilirubin Indirect Bilirubin	0.60 0.10 0.50	mg/dL mg/dL mg/dL	0.0 - 1.0 0.0 - 0.25 0.2 - 1.0			

OTHER

Glycosylated Hb (HbA1C)

+

TEST	VALUE	REFERENCE VALUE
		Evention Control < F F

HBA1C	5.5 %	Good Control: 5.5 to 7.00%
		Fair Control: 7.00 to 8.00%

Poor Control: > 8.0 %

NOTE: HbA1C is done on the spot with the latest Nycocard Reader 2,

a test based on special reflectance. The assay used here is boronate affinity. Remember, the HbA1C is not the same as the

glucose level.It is far superior to the blood glucose

reading & it gives an average reading for the past 8-12 weeks.

Signature of Technician

Conditions of Reporting:

We use best of the kits from international Market & the quality control is done by putting up Fresh standard/Control with each running. The reported result are for information and for interpretation of the Refering Doctor only.

Results of tests may vary from laboratory to laboratory and also in some parameters time to time for the same patient. This report is not valid for any medico-legal purposes.

Result of card test are limited by time of Reading the card.

257-A, Sheela Chaudhary Road, Talwandi, KOTA-5 (Raj.)

Tel 0744-3562955, Mob.: 9414227325, 9610209797 | E-mail : rxkota@gmail.com

P Dr. Preet(Pathak, MD. (Path.) Reg. 24703/15880



RAMAKRISHNA HOSPITAL

(UNIT OF DR. L.K. BHARGAVA & SONS HUE)



PATIENT'S NAME: PRATIBHA SINHA

LAB NO.

: 0138

REF. BY

: Dr. YASH BHARGAVA, M.S. (SURGEON)

AGE/SEX: 38 Years/Female

DATE: 11/03/2023

CHEMILUMINECSENCE BY CENTAUR CP

TEST OBSERVED VALUE NORMAL RANGE Tri lodothyronine 0.96 ng/ml 0.60-1.81 ng/ml (T3)Total Thyronine 8,16 ug/dl 3.20-12.6 ug/dl (T4)Thyroid Stimulating 0.84 uIU/ml Adults: 0.5 - 5.50 uIU/ml Hormone (TSH)

1-30 days: 0.52 - 16.00 1mo - 5yrs: 0.46 - 8.10 6 - 18 yrs: 0.36 - 6.00

SUMMARY:

T3 & T4 : Primary malfunction of the thyroid gland may result in excessive (hyper) or below normal (hypo) release of

----- T3 &T4. Disease in any portion of the thyroid - pituitary-hypothalamus system may influence the levels of

T3 & T4

T4 levels are sensitive and superior indicator of hypothyroidism.

T3 levels better define hyperthyroidism, is an excellent indicator of the ability of thyroid to respond to both

stimulatory and suppresive tests.

: Circulating TSH levels are important in evaluating thyroid function. TSH is used in the differential TSH diagnosis

of primary (thyroid) from secondary (pituitary) and tertiary (hypothalamus) hypothyroidism. In primary

hypothyroidism, TSH levels are elevated, while in secondary and tertiary hypothyroidism, TSH levels are low.

In primary hyperthyroidism, T3 & T4 levels are elevated and low or undetctable TSF

Signature of Technician

Conditions of Reporting:

We use best of the lets from international Market & the quality control is done by putting up Fresh standard/Control with each running The reported result are for information and for interpretation of the Referring Doctor only

Results of tests may vary from laboratory to laboratory and also in some parameters time to time for the same patient.

This report is not valid for any medico-legal purposes. Result of card test are limited by time of Reading the card.

257-A, Sheela Chaudhary Road, Talwandi, KOTA-5 (Raj.)

Tel 0744-3562955, Mob.: 9414227325, 9610209797 | E-mail : rxkota@omail.com

Dr. Preeti Pathak, MD. (Path.) Reg. 24703/15880



RAMAKRISHNA HOSPITAL

(UNIT OF DR. L.K. BHARGAVA & SONS HUF)



PATIENT'S NAME: PRATIBHA SINHA

LAB NO.

: 0138

REF. BY

: Dr. YASH BHARGAVA, M.S. (SURGEON)

AGE/SEX: 38 Years/Female

DATE: 11/03/2023

CLINICAL PATHOLOGY

Urine-Routine Examination

PHYSICAL & CHEMICAL

REFERENCE VALUE

Colour

Pale Yellow

Apperance

Clear

Clear

Reaction (pH)

5.5

4.5 - 6.5

Sp. Gravity

1.012

1.000 - 1.035

Albumin

Nil

Negative

Glucose

Nil

Negative

MICROSCOPIC

RBC

Absent

1-2 /HPF

WBC

Absent

1-2 /HPF

Epit.Cells

Absent

1-2 /HPF

Crystals

Nil

Cast

Nil

Other

Nil

Signature of Technician

Conditions of Reporting:

We use best of the kirs from international Market & the quality control is done by putting up Fresh standard/Control with each running The reported result are for information and for interpretation of the Referring Doctor only. Results of tests may vary from laboratory to laboratory and also in some parameters time to time for the same patient.

This report is not valid for any medico-legal purposes.

Result of card test are limited by time of Reading the card.

257-A, Sheela Chaudhary Road, Talwandi, KOTA-5 (Raj.)

Tel 0744-3562955, Mob.: 9414227325, 9610209797 | E-mail : rxkota@gmail.com

Dr. Preeti Pathak, MD. (Path.) Reg. 24703/15880



RAMAKRISHNA HOSPITAL

(UNIT OF DR. L.K. BHARGAVA & SONS HUF)



PATIENT'S NAME: PRATIBHA SINHA

LAB NO.

: 0138

REF. BY

: Dr. YASH BHARGAVA, M.S. (SURGEON)

AGE/SEX: 38 Years/Female

DATE: 11/03/2023

RADIO-DIAGNOSIS

X-RAY CHEST PA VIEW

- Both the lung fields are clear Bronchovascular markings are within normal limits.
- 2. Both the hilar shadows are of normal size and shape, density.
- Heart shadows appears central, normal in size and shape.
- 4. Trachea is in midline.
- 5. Both the domes of diaphragm are clear and sharp.
- 6. Both the C.P. angles are clear.
- Bony cage and soft tissue shadows are normal.

IMPRESSION: Normal chest radiograph.

JUST MIS 3

Signature of Technician

Conditions of Reporting:

We use best of the kits from international Market & the quality control is done by putting up Fresh standard/Control with each running. The reported result are for information and for interpretation of the Referring Doctor only.

Results of tests may vary from laboratory to laboratory and also in some parameters time to time for the same patient.

This report is not valid for any medico-legal purposes. Result of card test are limited by time of Reading the card.

257-A, Sheela Chaudhary Road, Talwandi, KOTA-5 (Raj.)

Tel 0744-3562955, Mob.: 9414227325, 9610209797 | E-mail : rxkota@gmail.com

Dr. Preeti Pathak, MD. (Path.) Reg. 24703/15880



RAMAKRISHNA HOSPITAL





PATIENT'S NAME: PRATIBHA SINHA

AGE/SEX; 38 Years/Female

LAB NO.

: 0138

DATE: 11/03/2023

REF. BY

: Dr. YASH BHARGAVA, M.S. (SURGEON)

ULTRA SONOGRAPHY

SONOGRAPHY FOR WHOLE ABDOMEN

LIVER: Appears normal in size, non-tender with smooth & regular contour. Parenchymal echopattern appears homegeneous. The IHBR & hepatic vein radicals are not dilated. No Evidence of focal echopoor / echorich lesion. Portal vein diameter is normal 10 mm. Lumen appears echofree with normal wall echoes. CBD diameter is normal 03 mm.

GALL BLADDER: Gall bladder is absent (H/o Surgery)
Echogenic shadow in GB fossa.

PANCREAS: Normal in size, shape, contour there is no evidence of focal lesion. Pancreatic duct is not dilated. Pancreatic substance show homogeneous parenchymal echopattern. Paraortic lymph nodes & SMA appear normal.

SPLEEN: Normal in size & echopattern. Vessels seen in Splenic hilum are not dilated.

KIDNEYS: Appear normal in size, shape, position, contour, cortical echogenicity & pelvi calyceal system. The corticomedullary demarkation is fair & ratio appears normal. There is no evidence of hydronephrosis / nephrolithiasis.

> Size right kidney 102 mm. X 78 mm. Size left kidney 103 mm. X 79 mm.

Signature of Technician

Conditions of Reporting:

We use best of the kits from international Market & the quality control is cone by putting up Fresh standard/Control with each running. The reported result are for information and for interpretation of the Refering Doctor only.

Results of tests may vary from laboratory to laboratory and also in some parameters time to time for the same patient.

This report is not valid for any medico-legal purposes.

Results of card test are limited by time of Reading the card.

257-A, Sheela Chaudhary Road, Talwandi, KOTA-5 (Raj.)

Tel 0744-3562955. Mob.: 9414227325. 9610209797 | E-mail : rxkota@gmail.com

Dr. Preeti Pathak, MD. (Path.) Reg. 24703/15880



RAMAKRISHNA HOSPITAL





AGE/SEX: 38 Years/Female

DATE: 11/03/2023

PATIENT'S NAME: PRATIBHA SINHA

LAB NO.

: 0138

REF. BY

: Dr. YASH BHARGAVA, M.S. (SURGEON)

URINARY BLADDER: Bladder walls are smooth & normal in thickness.

There is no evidence of mass/stone in the lumen. Bladder

Capacity appears normal & post void Residual volume is not

significant.

UTERUS: Uterus is anteverted / retropositioned and non gravid.

---- Uterine musculature shows normal echo-pattern with normal endometrial echoes which are central. Cervix is normal with closedinternal os.

ADNEXAE: There is no evidence of mass/cystic lesion.

.....

OVARIES: Both the ovaries are normal in size, shape & contour.

----- There is no evidence of mass/ cystic lesion. Size R.O.=20 * 22 mm L.O. 23 * 24 mm.

SPECIFIC: No evidence of retroperitoneal mass or free fluid in peritoneal cavity and cul de sac.

IMPRESSION: Ultrasonographic findings are suggestive of normal ====== study.

M North STATES

Signature of Technician

Conditions of Reporting:

We use best of the kits from international Market & the quality control is done by putting up Fresh standard/Control with each running. The reported result are for information and for interpretation of the Refering Doctor only. Results of tests may vary from laboratory to laboratory and also in some parameters time to time for the same patient.

This report is not valid for any medico-legal purposes. Result of card test are limited by time of Reading the card.

257-A, Sheela Chaudhary Road, Talwandi, KOTA-5 (Raj.)

Tel 0744-3562955, Mob.: 9414227325, 9610209797 | E-mail : rxkota@gmail.com

Dr. Preeti Pathak, MD. (Path.) Reg. 24703/15880

