

भारत सरकार Government of India




दयावंती पुष्पद Dayavanti Pushpad जन्म तिथि/DOB: 12/05/1986 महिला/ FEMALE

7517 2408 7193

VID: 9110 9221 1984 7975

मेरा आधार, मेरी पहचान






भारतीय विशिष्ट पहचान प्राधिकरण

Unique Identification Authority of India

पताः मनीष श्रीमली, 210, बाग़ फूटी बॉडी हनुमानजी मंदिर के पास, भोपाल, रेलवे स्टेशन मार्ग, हुज़ुर, भोपाल, मध्य प्रदेश - 462010

Address:

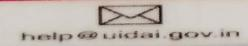
C/O MANISH SHRIMALI, 210, BAGH FOOTI BOADI NEAR HANUMANJI MANDIR, Bhopal, RAILWAY STATION ROAD, Huzur, Bhopal, Madhya Pradesh - 462010




7517 2408 7193

VID: 9110 9221 1984 7975











CITI MULTI SPECIALITY HOSPITAL

MIG -215 216,Gautam Nagar, Govindpura, Bhopal-462023 (M.P.) Phone No. : 0755-4272669, 4250134



Patient Name: MRS DAYAWANTI PUSHPAD

Age/Gender : 37 Yrs/Female

Ref. Dr. : Dr. APOLLO CLINIC

Center : INSURANCE

Registration Date : 14/10/2023 10:15 AM

Collection Date : 14/10/2023 10:19 AM

Report Date : 15/10/2023 01:44 PM



BIOCHEMISTRY REPORT

Test Description	Result	Unit	Biological Reference Ranges
Post-Prandial Blood Sugar	101.3	mg/dl	70 - 140
After Taking	Meal		

Interpretation:-

Method: Hexokinase

Normal: 70-140

Impaired Glucose Tolerance:140-200

Diabetes mellitus: >= 200 (on more than one occassion)

**** End of the report****

This report is not valid for medico legal aspects. This is just a professional opinion not the final. Kindly correlate clinically because of technical, lack of clinical information and physical findings, if any disparity noted please inform.

SPE

Dr. Subhash Parmar Consultant Pathologist

Sister Concern: Citi Hospital, 115, Zone-II, M.P. Nagar, Bhopal - 462011. Ph.: 0755-4287772-73

MER- MEDICAL EXAMINATION REPORT

14-10-2023			
MRS-DAYAVANTI PUSHPAD			
37 Gender			
152 WEIGHT (kg) 52-1 1/6			
NOTO FIMIHG			
WAIL			
MORMAL			
Color Vision: NORMAL Far Vision Ratio: NORMAL			
Near Vision Ratio : NORMAL			
MG ACTOUE COMPLATAIT'S			
41/0-PIZGRANE			
SHEIS PHYSICALLY FIT			

CITI MULTISPEGIALITY HOSPITAL MIG-216, Gautam Nagar, Govindpura, Shopal (M.P.) Ph.: 0755-4250134, 4272669

Signature with Stamp of Medical Examiner

CERTIFICATE OF MEDICAL FITNESS

This is to certify that I have conducted the clinical examination

of MRS. DAYAVANTI PUSHPAD on 14-10-2023

After reviewing the medical history and on clinical examination it has been found that he/she is

it fle/sile is		1CK
Medically Fit	L	/
• Fit with restrictions/recommendations		
Though following restrictions have been not impediments to the job.	n revealed, in my opinion, these are	7
1		'
2		
3		
However the employee should follow the been communicated to him/her.	he advice/medication that has	
Review after		
Currently Unfit.	recommended	~
Review after	recommended	-
Unfit	Dr. OUJWAL GUPTA	X

CITI MULTISPE CIALITY HOSPITAL MIG-216, Gaytam Nagar, Govindpura, Bhopal (M.P.) Ph.: 0755-4250134, 4272669

Reg. No.; MP-23369 Medical Officer The Apollo Clinic, (Location)

This certificate is not meant for medico-legal purposes



-215 216, Gautam Nagar, Govindpura, Bhopal-462023 (M.P.)

Phone No.: 0755 - 4250134 Mobile No.: 7222909795, 7222909796, 9303135719



010 NO-646. COMPLANT



Phone No.: 0755 - 4250134

Mobile No.: 7222909795, 7222909796, 9303135719



MRS DAVAVANTI PUSHPAD 37 1F 14-10-2023

CLULT THE SALL XINE ON

HIO- MIGRANE

NORMAL EXAMINATION

OF BP-110170 PIM/FIG PULSE- 75/197N Spe2-96%. 1515-51 13W CUS-SIS2 PRESENT CM. COMSCIQUE ORTENTED

CAMPIDATE ZS

PlA- SOFT

PIS-BIL-CLEAR



CITI MULTI SPECIALITY HOSPITAL

MIG -215 216, Gautam Nagar, Govindpura, Bhopal-462023 (M.P.)

Phone No.: 0755 - 4250134

Mobile No.: 7222909795, 7222909796, 9303135719



Name of Patient : MRS. DAYAVANTI

Age/Sex : 37Y/ F

Date : 14/10/2023

USG ABDOMEN & PELVIS

Liver ;,.: Normal in size shape and echopattern.

Gall Bladder: Normal in size shape and echopattern.

Spleen: Normal in size, shape and echotexture.

Pancreas : Normal in size, shape and echotexture.

Kidneys :Both kidney is normal in size, shape axis and position. Cortico medullary

differentiation are normal.

Uterus & Ovaries : Normal size, shape and echotexture

Urinary bladder: Urinary bladder is empty.

IVC & ABDOMINAL AORTA:-IVC and abdominal aorta are normal.

Retroperitoneum; No lymphadenopathy seen . No free fluid or ascites

IMPRESSION;

NORMAL STUDY

CONSULTANT RADIOLOGIST

For Emergency Contact: 7771008660

Sister Concern: Citi Hospital, 115 Zone II MP Nagar, Bhopal 462011, Ph: 0755-487772-73







CITI MULTI SPECIALITY HOSPITAL

MIG -215 216, Gautam Nagar, Govindpura, Bhopal-462023 (M.P.)

Phone No.: 0755 - 4250134

Mobile No.: 7222909795, 7222909796, 9303135719



NAME: MRS. DAYAVANTI

REF: DR. S. S. GUPTA DATE-14/10/23

2D- ECHO COLOUR DOPPLER EVALUATION:-

- All cardiac valves are normal
- Normal great vessel relationship
- Normal Four chambered heart
- No intracardiac shunt.
- Normal LV size with normal LV function LVEF-65%
- * No LV thrombus or clot seen
- * No pericardium effusion.

* FINAL IMPRESSION

Normal LV size with normal LV function LVEF-65%

Dr. S S Gupta, MD

AGE: 37Y/F

Consultant Echocardiologis

For Emergency Contact: 7771008660

Sister Concern: Citi Hospital, 115 Zone II MP Nagar, Bhopal 462011, Ph: 0755-487772-73



CITI MULTI SPECIALITY HOSPITAL MIG-215-216 GAUTAM NAGAR GOVINDPURA, BHOPAL MOB-7987913713

Name: MRS, DAYAVANTI 37

Birthdate: 01/01/1986

Perf.Physician:

Patient Id: 141023-112737

Sex: Female

Ref.Physician:

Date: 14/10/2023

Accession #:

Operator: ADM

M-MODE & PW

D-E Excursion E-F Slope **EPSS** Ao Diam LA Diam AV Cusp LAVAO Ao/LA RVIDd

IVSd LVIDd LVPWd **IVSs** LVIDs LVPWs EDV(Teich) ESV(Teich)

EF(Teich) %FS SV(Teich) Time

CO(Teich)

HR

1.66 cm

0.09 m/s 0.70 cm

1.82 cm

2.19 cm 0.80 cm

1.21

0.83

2.46 cm 1.02 cm

3.53 cm

1.07 cm

1.18 cm

2.30 cm

1.18 cm

51.99 ml

18.14 ml

65.10%

34.85%

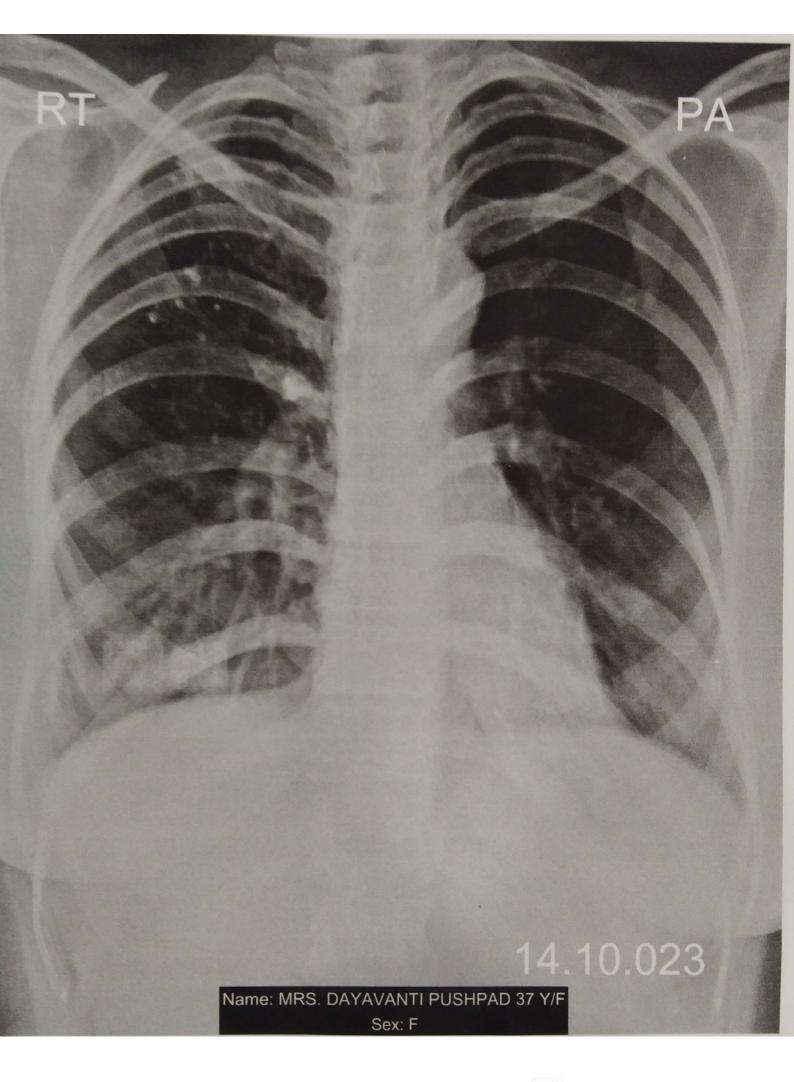
33.85 ml

743.72 ms

81 BPM

0.00 l/min







MULTI SPECIALITY HOSPITAL

Phone No.: 0755 - 4250134 Mobile No.: 7222909795, 7222909796, 9303135719





Patient- Name:	MRS.DAYAVANTI PUSHPAD	Age/Sex:	37Y/F
Referred. By:	INS	Date:	14-10-2023

X-RAY CHEST PA VIEW

- -Bilateral Lungs Fields Appear Clear
- -Bilateral Hilar Shadows Appear Clear.
- -Bilateral CP Angels Appear Clear.
- -Both The Domes Of Diaphragm Appear normal in shape and position.
- -Visualized bony cage and soft tissue appear normal.

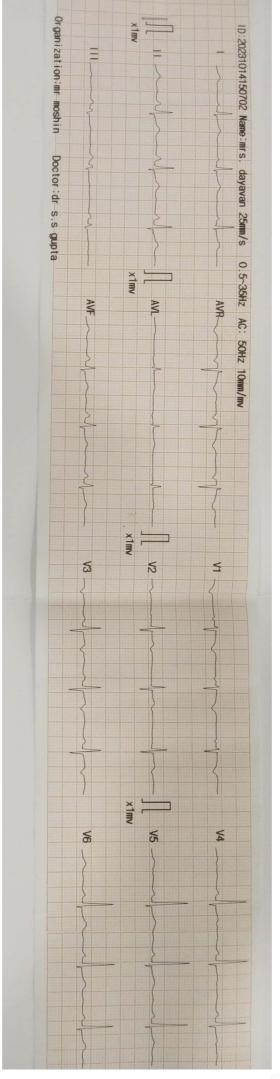
IMPRESSION

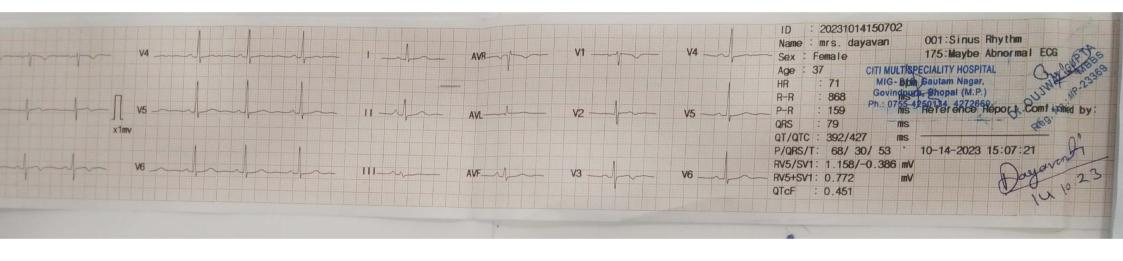
No Significant Abnormality.

Dr SANJAY

CONSULTANT RADIOLOGIST













Dr. Prashant Tripathi

Professor, MDS (Endodontist) College of Dental Sciences Implantologist, Digital & LASER Smile Design Expert, Motivational Speaker, Social Influencer, Celebrity Dentist. # +91 8120202052

Dr. Pooja Tripathi

MDS (Pedodontist) Child Dental Specialist Director (Admin.) Denasia I Reader - R.K.D.F. Dental College # +91 8120202014





Empaneled with CGHS, CAPF, ESIS, ECHS, BSNL & CPRI

CBCT / OPG Diagnostic Centre For Appointment: #+91 9111111023

www.denasia.org | www.denasia.in

Time: 9.00 am to 10.00 pm

BEST MEDICAL STUDENT AWARD BY MAHARASHTRA GOVERNMENT

BEST DENTIST AWARD BY SHRI PRAMOD SAWANT HON. CHIEF MINISTER, GOA

	Bhopal .	Raisen •	Narsinghgarh	Biaora •	Rajgarh •	Indore
Name: Manish	Shur	malio	4 10			/ _{23. O.P.D. No.: 0.182}
c/c pt went.	oual	check up		, many many many	,,,,,,,,,,,,,,,,,,,,,,,,,,,,,,,,,,,,,,,	
M / DH						

INVESTIGATION ADVISE

X-Ray / OPG / CBCT

DENTAL TREATMENT PLANNING

Oral Prophylaxis

Filling

Extraction

R.P.D. or F.P.D.

Scaling or Flap Surgery

Ortho Treatment

Denture

Implant

LASER

Teeth Whitening

AESTHETIC TREATMENT

PRP

Peeling

Botox

Filler

LASER

DENasia BHOPAL



A Unit of Vijay laxmi Group

