

Add: Kamla Nehru Road, Old Katra,Prayagraj Ph: 9235447965,0532-2548257

CIN: U85110DL2003PLC308206



: 14/Apr/2022 08:45:10

: N/A

: N/A

Patient Name : Mrs.MANISHA SINGH -168025 Registered On

: 32 Y O M O D /F

: ALDP.000093807 Received

Visit ID : ALDP0010752223 Reported : 14/Apr/2022 09:51:52

Ref Doctor : Dr.Mediwheel - Arcofemi Health Care Ltd. Status : Final Report

DEPARTMENT OF CARDIOLOGY-ECG

Collected

MEDIWHEEL BANK OF BARODA MALE & FEMALE BELOW 40 YRS

ECG / EKG *

Age/Gender

UHID/MR NO

1. Machnism, Rhythm Sinus, Regular

2. Atrial Rate 70 /mt

3. Ventricular Rate 70 /mt

4. P - Wave Normal

5. P R Interval Normal

6. Q R S

Axis: Normal R/S Ratio: Normal Configuration: Normal

7. Q T c Interval Normal

8. S - T Segment Normal

9. T – Wave Normal

FINAL IMPRESSION

ECG Within Normal Limits: Sinus Rhythm, Normal Axis. Please correlate clinically.













Add: Kamla Nehru Road, Old Katra,Prayagraj Ph: 9235447965,0532-2548257

CIN: U85110DL2003PLC308206



Patient Name : Mrs.MANISHA SINGH -168025 Registered On : 14/Apr/2022 08:45:08 Age/Gender : 32 Y O M O D /F Collected : 14/Apr/2022 08:58:17 UHID/MR NO : ALDP.0000093807 Received : 14/Apr/2022 09:06:15 Visit ID : ALDP0010752223 Reported : 14/Apr/2022 11:58:12

9.50

Ref Doctor : Dr.Mediwheel - Arcofemi Health Care Ltd. Status : Final Report

DEPARTMENT OF HAEMATOLOGY

MEDIWHEEL BANK OF BARODA MALE & FEMALE BELOW 40 YRS

| Test Name Result Unit Bio. Ref. Interval Method | |
|---|--|
|---|--|

g/dl

1 Day- 14.5-22.5 g/dl

| Blood Group | (ABO & Rh typing) | * , Blood |
|--------------------|-------------------|-----------|
|--------------------|-------------------|-----------|

Blood Group O
Rh (Anti-D) POSITIVE

Complete Blood Count (CBC) * , Blood

Haemoglobin

| Hacmoglobin | 7.30 | g/ui | 1 Wk- 13.5-19.5 g | |
|-----------------------------------|----------------|----------------|---------------------|-----------------------|
| | | | 1 Mo- 10.0-18.0 g | |
| | | | 3-6 Mo- 9.5-13.5 (| |
| | | | 0.5-2 Yr- 10.5-13.5 | |
| | | | g/dl | |
| | | | 2-6 Yr- 11.5-15.5 g | n/dl |
| | | | 6-12 Yr- 11.5-15.5 | |
| | | | 12-18 Yr 13.0-16.0 | |
| | | | g/dl | |
| | | | Male- 13.5-17.5 g/ | /dl |
| | | | Female- 12.0-15.5 | |
| TLC (WBC) | 5,100.00 | /Cu mm | 4000-10000 | ELECTRONIC IMPEDANCE |
| DLC | | | | |
| Polymorphs (Neutrophils) | 63.00 | % | 55-70 | ELECTRONIC IMPEDANCE |
| Lymphocytes | 33.00 | % | 25-40 | ELECTRONIC IMPEDANCE |
| Monocytes | 2.00 | % | 3-5 | ELECTRONIC IMPEDANCE |
| Eosinophils | 2.00 | % | 1-6 | ELECTRONIC IMPEDANCE |
| Basophils | 0.00 | % | < 1 | ELECTRONIC IMPEDANCE |
| ESR | | | | |
| Observed | 40.00 | Mm for 1st hr. | | |
| Corrected | , - | Mm for 1st hr. | . < 20 | |
| PCV (HCT) | 27.00 | cc % | 40-54 | |
| Platelet count | | | | |
| Platelet Count | 2.36 | LACS/cu mm | 1.5-4.0 | ELECTRONIC |
| | | | | IMPEDANCE/MICROSCOPIC |
| PDW (Platelet Distribution width) | 15.70 | fL | 9-17 | ELECTRONIC IMPEDANCE |
| P-LCR (Platelet Large Cell Ratio) | 56.70 | % | 35-60 | ELECTRONIC IMPEDANCE |
| PCT (Platelet Hematocrit) | 0.34 | % | 0.108-0.282 | ELECTRONIC IMPEDANCE |
| MPV (Mean Platelet Volume) | 14.40 | fL | 6.5-12.0 | ELECTRONIC IMPEDANCE |
| RBC Count | | | | |
| | | | | |

Mill./cu mm 3.7-5.0



RBC Count



ELECTRONIC IMPEDANCE

4.05



Add: Kamla Nehru Road, Old Katra,Prayagraj Ph: 9235447965,0532-2548257

CIN: U85110DL2003PLC308206



Patient Name : Mrs.MANISHA SINGH -168025 Registered On : 14/Apr/2022 08:45:08 Age/Gender : 32 Y O M O D /F Collected : 14/Apr/2022 08:58:17 UHID/MR NO : ALDP.0000093807 : 14/Apr/2022 09:06:15 Received Visit ID : ALDP0010752223 Reported : 14/Apr/2022 11:58:12

Ref Doctor : Dr.Mediwheel - Arcofemi Health Care Ltd. Status : Final Report

DEPARTMENT OF HAEMATOLOGY

MEDIWHEEL BANK OF BARODA MALE & FEMALE BELOW 40 YRS

| Test Name | Result | Unit | Bio. Ref. Interval | Method |
|----------------------------------|----------|--------|--------------------|----------------------|
| | | | | |
| Blood Indices (MCV, MCH, MCHC) | | | | |
| MCV | 68.60 | fl | 80-100 | CALCULATED PARAMETER |
| MCH | 23.40 | pg | 28-35 | CALCULATED PARAMETER |
| MCHC | 34.10 | % | 30-38 | CALCULATED PARAMETER |
| RDW-CV | 15.50 | % | 11-16 | ELECTRONIC IMPEDANCE |
| RDW-SD | 49.00 | fL | 35-60 | ELECTRONIC IMPEDANCE |
| Absolute Neutrophils Count | 3,213.00 | /cu mm | 3000-7000 | |
| Absolute Eosinophils Count (AEC) | 102.00 | /cu mm | 40-440 | |
| | | | | |









Add: Kamla Nehru Road, Old Katra, Prayagraj

Ph: 9235447965,0532-2548257 CIN: U85110DL2003PLC308206



Patient Name : Mrs.MANISHA SINGH -168025 : 14/Apr/2022 08:45:09 Registered On Age/Gender : 32 Y O M O D /F Collected : 14/Apr/2022 11:32:41 UHID/MR NO : ALDP.0000093807 Received : 14/Apr/2022 11:50:43 Visit ID : ALDP0010752223 Reported : 14/Apr/2022 13:33:29

Ref Doctor : Dr.Mediwheel - Arcofemi Health Care Ltd. Status : Final Report

DEPARTMENT OF BIOCHEMISTRY

MEDIWHEEL BANK OF BARODA MALE & FEMALE BELOW 40 YRS

| Test Name | Result | Unit | Bio. Ref. Interval | Method | |
|----------------------------|--------|-------|--|---------|--|
| | | | | | |
| GLUCOSE FASTING * , Plasma | | | | | |
| Glucose Fasting | 94.90 | mg/dl | < 100 Normal 100-125 Pre-diabetes ≥ 126 Diabetes | GOD POD | |

Interpretation:

- a) Kindly correlate clinically with intake of hypoglycemic agents, drug dosage variations and other drug interactions.
- b) A negative test result only shows that the person does not have diabetes at the time of testing. It does not mean that the person will never get diabetics in future, which is why an Annual Health Check up is essential.
- c) I.G.T = Impared Glucose Tolerance.

| Glucose PP * | 106.00 | mg/dl | <140 Normal | GOD POD |
|--------------------------|--------|-------|----------------------|---------|
| Sample:Plasma After Meal | | | 140-199 Pre-diabetes | |
| | | | >200 Diabetes | |

Interpretation:

- a) Kindly correlate clinically with intake of hypoglycemic agents, drug dosage variations and other drug interactions.
- b) A negative test result only shows that the person does not have diabetes at the time of testing. It does not mean that the person will never get diabetics in future, which is why an Annual Health Check up is essential.
- c) I.G.T = Impared Glucose Tolerance.









Add: Kamla Nehru Road, Old Katra, Prayagraj

Ph: 9235447965,0532-2548257 CIN: U85110DL2003PLC308206



Patient Name : Mrs.MANISHA SINGH -168025 : 14/Apr/2022 08:45:09 Registered On Age/Gender : 32 Y O M O D /F Collected : 14/Apr/2022 08:58:17 UHID/MR NO : ALDP.0000093807 Received : 15/Apr/2022 11:14:02 Visit ID : ALDP0010752223 Reported : 15/Apr/2022 11:49:39 Ref Doctor : Final Report : Dr.Mediwheel - Arcofemi Health Care Ltd. Status

Enil Health Care Ltd. Status . Tillar Keport

DEPARTMENT OF BIOCHEMISTRY

MEDIWHEEL BANK OF BARODA MALE & FEMALE BELOW 40 YRS

| Test Name | Result | Unit | Bio. Ref. Interval | Method | |
|------------------------------------|----------------|---------------|--------------------|-------------|--|
| | | | | | |
| | | | | | |
| GLYCOSYLATED HAEMOGLOBIN (HBA1C) * | * , EDTA BLOOD | | | | |
| Glycosylated Haemoglobin (HbA1c) | 5.20 | % NGSP | | HPLC (NGSP) | |
| Glycosylated Haemoglobin (Hb-A1c) | 33.00 | mmol/mol/IFCC | | | |
| Estimated Average Glucose (eAG) | 102 | mg/dl | | | |

Interpretation:

NOTE:-

- eAG is directly related to A1c.
- An A1c of 7% -the goal for most people with diabetes-is the equivalent of an eAG of 154 mg/dl.
- eAG may help facilitate a better understanding of actual daily control helping you and your health care provider to make necessary changes to your diet and physical activity to improve overall diabetes mnagement.

The following ranges may be used for interpretation of results. However, factors such as duration of diabetes, adherence to therapy and the age of the patient should also be considered in assessing the degree of blood glucose control.

| Haemoglobin A1C (%)NGSP | mmol/mol / IFCC Unit | eAG (mg/dl) | Degree of Glucose Control Unit |
|-------------------------|----------------------|-------------|---------------------------------------|
| > 8 | >63.9 | >183 | Action Suggested* |
| 7-8 | 53.0 -63.9 | 154-183 | Fair Control |
| < 7 | <63.9 | <154 | Goal** |
| 6-7 | 42.1 -63.9 | 126-154 | Near-normal glycemia |
| < 6% | <42.1 | <126 | Non-diabetic level |

^{*}High risk of developing long term complications such as Retinopathy, Nephropathy, Neuropathy, Cardiopathy, etc.

N.B.: Test carried out on Automated G8 90 SL TOSOH HPLC Analyser.





^{**}Some danger of hypoglycemic reaction in Type 1diabetics. Some glucose intolerant individuals and "subclinical" diabetics may demonstrate HbA1C levels in this area.



Add: Kamla Nehru Road, Old Katra, Prayagraj Ph: 9235447965,0532-2548257

CIN: U85110DL2003PLC308206



Patient Name : Mrs.MANISHA SINGH -168025

Registered On

: 14/Apr/2022 08:45:09

Age/Gender

: 32 Y O M O D /F

Collected Received : 14/Apr/2022 08:58:17 : 15/Apr/2022 11:14:02

UHID/MR NO Visit ID : ALDP.0000093807 : ALDP0010752223

Reported

: 15/Apr/2022 11:49:39

Ref Doctor

: Dr.Mediwheel - Arcofemi Health Care Ltd.

Status : Final Report

DEPARTMENT OF BIOCHEMISTRY


MEDIWHEEL BANK OF BARODA MALE & FEMALE BELOW 40 YRS

Test Name Result Unit Bio. Ref. Interval Method

Clinical Implications:

- *Values are frequently increased in persons with poorly controlled or newly diagnosed diabetes.
- *With optimal control, the HbA 1c moves toward normal levels.
- *A diabetic patient who recently comes under good control may still show higher concentrations of glycosylated hemoglobin. This level declines gradually over several months as nearly normal glycosylated *Increases in glycosylated hemoglobin occur in the following non-diabetic conditions: a. Iron-deficiency anemia b. Splenectomy
- c. Alcohol toxicity d. Lead toxicity
- *Decreases in A 1c occur in the following non-diabetic conditions: a. Hemolytic anemia b. chronic blood loss
- *Pregnancy d. chronic renal failure. Interfering Factors:
- *Presence of Hb F and H causes falsely elevated values. 2. Presence of Hb S, C, E, D, G, and Lepore (autosomal recessive mutation resulting in a hemoglobinopathy) causes falsely decreased values.













Add: Kamla Nehru Road, Old Katra,Prayagraj Ph: 9235447965,0532-2548257

CIN: U85110DL2003PLC308206



Patient Name : Mrs.MANISHA SINGH -168025 Registered On : 14/Apr/2022 08:45:09 Age/Gender : 32 Y O M O D /F Collected : 14/Apr/2022 08:58:17 UHID/MR NO : ALDP.0000093807 : 14/Apr/2022 09:06:15 Received Visit ID : ALDP0010752223 Reported : 14/Apr/2022 11:38:10 Ref Doctor : Dr.Mediwheel - Arcofemi Health Care Ltd. Status : Final Report

DEPARTMENT OF BIOCHEMISTRY

MEDIWHEEL BANK OF BARODA MALE & FEMALE BELOW 40 YRS

| Test Name | Result | Unit | Bio. Ref. Interval | Method |
|--|--|---|--|---|
| | | | | |
| BUN (Blood Urea Nitrogen) * Sample:Serum | 7.10 | mg/dL | 7.0-23.0 | CALCULATED |
| Creatinine * Sample:Serum | 0.70 | mg/dl | 0.5-1.2 | MODIFIED JAFFES |
| e-GFR (Estimated Glomerular Filtration Rate) * Sample:Serum | 115.00 | ml/min/1.73m2 | 2 - 90-120 Normal - 60-89 Near Normal | CALCULATED |
| Uric Acid * Sample:Serum | 3.81 | mg/dl | 2.5-6.0 | URICASE |
| LFT (WITH GAMMA GT) * , Serum | | | | |
| SGOT / Aspartate Aminotransferase (AST) SGPT / Alanine Aminotransferase (ALT) Gamma GT (GGT) Protein Albumin Globulin A:G Ratio Alkaline Phosphatase (Total) Bilirubin (Total) Bilirubin (Direct) Bilirubin (Indirect) | 19.50 23.40 13.40 6.30 3.50 2.80 1.25 118.40 0.40 0.20 | U/L U/L gm/dl gm/dl gm/dl U/L mg/dl mg/dl mg/dl | < 35 < 40 11-50 6.2-8.0 3.8-5.4 1.8-3.6 1.1-2.0 42.0-165.0 0.3-1.2 < 0.30 < 0.8 | IFCC WITHOUT P5P IFCC WITHOUT P5P OPTIMIZED SZAZING BIRUET B.C.G. CALCULATED CALCULATED IFCC METHOD JENDRASSIK & GROF JENDRASSIK & GROF JENDRASSIK & GROF |
| Cholesterol (Total) | 172.00 | mg/dl | <200 Desirable 200-239 Borderline High > 240 High | CHOD-PAP |
| HDL Cholesterol (Good Cholesterol) LDL Cholesterol (Bad Cholesterol) | 42.60 110 | mg/dl mg/dl | 30-70 < 100 Optimal 100-129 Nr. Optimal/Above Optimal 130-159 Borderline High 160-189 High > 190 Very High | DIRECT ENZYMATIC CALCULATED |
| VLDL Triglycerides | 19.52 97.60 | mg/dl mg/dl | 10-33 < 150 Normal 150-199 Borderline High | CALCULATED GPO-PAP |







Add: Kamla Nehru Road, Old Katra, Prayagraj Ph: 9235447965,0532-2548257

CIN: U85110DL2003PLC308206



Patient Name

: Mrs.MANISHA SINGH -168025

Registered On

: 14/Apr/2022 08:45:09

Age/Gender

: 32 Y O M O D /F

Collected

: 14/Apr/2022 08:58:17 : 14/Apr/2022 09:06:15

UHID/MR NO

: ALDP.0000093807 : ALDP0010752223

Received

Visit ID

Reported

: 14/Apr/2022 11:38:10

Ref Doctor

: Dr.Mediwheel - Arcofemi Health Care Ltd. Status

: Final Report

DEPARTMENT OF BIOCHEMISTRY

MEDIWHEEL BANK OF BARODA MALE & FEMALE BELOW 40 YRS

Test Name Result Unit Bio. Ref. Interval Method

> 200-499 High >500 Very High













UHID/MR NO

Visit ID

Add: Kamla Nehru Road, Old Katra,Prayagraj Ph: 9235447965,0532-2548257

CIN: U85110DL2003PLC308206



Patient Name : Mrs.MANISHA SINGH -168025 Age/Gender : 32 Y O M O D /F

: ALDP.0000093807 : ALDP0010752223 Collected Received Reported

Registered On

: 14/Apr/2022 11:33:49 : 14/Apr/2022 11:50:43 : 14/Apr/2022 13:03:48

: 14/Apr/2022 08:45:09

Ref Doctor : Dr.Mediwheel - Arcofemi Health Care Ltd. Status : Final Report

DEPARTMENT OF CLINICAL PATHOLOGY

MEDIWHEEL BANK OF BARODA MALE & FEMALE BELOW 40 YRS

| Test Name | Result | Unit | Bio. Ref. Interval | Method | |
|-----------|--------|------|--------------------|--------|--|
|-----------|--------|------|--------------------|--------|--|

URINE EXAMINATION, ROUTINE *, Urine

| OKINE EXAMINATION, ROUTINE , OTH | ie – | | | |
|---|---------------------------------------|-------|--|----------------------------|
| Color Specific Gravity Reaction PH | LIGHT YELLOW 1.015 Acidic (5.0) | | | DIPSTICK |
| Protein | ABSENT | mg % | < 10 Absent 10-40 (+) 40-200 (++) 200-500 (+++) > 500 (++++) | DIPSTICK |
| Sugar | ABSENT | gms% | < 0.5 (+) 0.5-1.0 (++) 1-2 (+++) > 2 (++++) | DIPSTICK |
| Ketone | ABSENT | mg/dl | 0.2-2.81 | BIOCHEMISTRY |
| Bile Salts | ABSENT | | | |
| Bile Pigments | ABSENT | | | |
| Urobilinogen(1:20 dilution) Microscopic Examination: | ABSENT | | | |
| Epithelial cells | 1-3/h.p.f | | | MICROSCOPIC EXAMINATION |
| Pus cells · | 0-1/h.p.f | | | MICROSCOPIC EXAMINATION |
| RBCs | ABSENT | | | MICROSCOPIC EXAMINATION |
| Cast | ABSENT | | | |
| Crystals | ABSENT | | | MICROSCOPIC EXAMINATION |
| Others | ABSENT | | | |

Urine Microscopy is done on centrifuged urine sediment.

SUGAR, FASTING STAGE * , Urine

Sugar, Fasting stage ABSENT gms%

Interpretation:

(+) < 0.5

(++) 0.5-1.0







Add: Kamla Nehru Road, Old Katra, Prayagraj Ph: 9235447965,0532-2548257

CIN: U85110DL2003PLC308206



Patient Name : Mrs.MANISHA SINGH -168025 Registered On

: 14/Apr/2022 08:45:09 : 14/Apr/2022 11:33:49

Age/Gender

: 32 Y O M O D /F : ALDP.0000093807 Collected Received

: 14/Apr/2022 11:50:43

UHID/MR NO Visit ID

: ALDP0010752223

Reported

: 14/Apr/2022 13:03:48

Ref Doctor

: Dr.Mediwheel - Arcofemi Health Care Ltd. Status

: Final Report

DEPARTMENT OF CLINICAL PATHOLOGY

MEDIWHEEL BANK OF BARODA MALE & FEMALE BELOW 40 YRS

Test Name Result Unit Bio. Ref. Interval Method

(+++) 1-2

(++++) > 2

SUGAR, PP STAGE * , Urine

Sugar, PP Stage

ABSENT

Interpretation:

(+)< 0.5 gms%

0.5-1.0 gms% (++)

(+++) 1-2 gms%

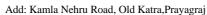
(++++) > 2 gms%













Ph: 9235447965,0532-2548257 CIN: U85110DL2003PLC308206



Patient Name : Mrs.MANISHA SINGH -168025 : 14/Apr/2022 08:45:09 Registered On Age/Gender : 32 Y O M O D /F Collected : 14/Apr/2022 08:58:17 UHID/MR NO : ALDP.0000093807 Received : 15/Apr/2022 09:06:41 Visit ID : ALDP0010752223 Reported : 15/Apr/2022 11:20:26 Ref Doctor : Dr.Mediwheel - Arcofemi Health Care Ltd. Status : Final Report


DEPARTMENT OF IMMUNOLOGY

MEDIWHEEL BANK OF BARODA MALE & FEMALE BELOW 40 YRS

| Test Name | Result | Unit | Bio. Ref. Interva | l Method |
|-----------------------------------|--------|----------------|-------------------|-------------|
| | | | | |
| THYROID PROFILE - TOTAL **, Serum | | | | |
| T3, Total (tri-iodothyronine) | 136.63 | ng/dl | 84.61-201.7 | CLIA |
| T4, Total (Thyroxine) | 9.35 | ug/dl | 3.2-12.6 | CLIA |
| TSH (Thyroid Stimulating Hormone) | 2.17 | μIŪ/mL | 0.27 - 5.5 | CLIA |
| | | | | |
| Interpretation: | | | | |
| · · | | 0.3-4.5 μIU/ | mL First Trimes | ter |
| | | 0.5-4.6 μIU/ | mL Second Trin | nester |
| | | 0.8-5.2 μIU/2 | mL Third Trime | ster |
| | | 0.5-8.9 μIU/ | mL Adults | 55-87 Years |
| | | 0.7-27 μIU/ | mL Premature | 28-36 Week |
| | | 2.3-13.2 μIU/1 | mL Cord Blood | > 37Week |
| | | 0.7-64 μIU/ | | |
| | | | J/mL Child | 0-4 Days |
| | | 1.7-9.1 μIU/ | | 2-20 Week |
| | | | | |

- 1) Patients having low T3 and T4 levels but high TSH levels suffer from primary hypothyroidism, cretinism, juvenile myxedema or autoimmune disorders.
- 2) Patients having high T3 and T4 levels but low TSH levels suffer from Grave's disease, toxic adenoma or sub-acute thyroiditis.
- 3) Patients having either low or normal T3 and T4 levels but low TSH values suffer from iodine deficiency or secondary hypothyroidism.
- **4)** Patients having high T3 and T4 levels but normal TSH levels may suffer from toxic multinodular goiter. This condition is mostly a symptomatic and may cause transient hyperthyroidism but no persistent symptoms.
- **5**) Patients with high or normal T3 and T4 levels and low or normal TSH levels suffer either from T3 toxicosis or T4 toxicosis respectively.
- **6**) In patients with non thyroidal illness abnormal test results are not necessarily indicative of thyroidism but may be due to adaptation to the catabolic state and may revert to normal when the patient recovers.
- 7) There are many drugs for eg. Glucocorticoids, Dopamine, Lithium, Iodides, Oral radiographic dyes, etc. which may affect the thyroid function tests.
- **8**) Generally when total T3 and total T4 results are indecisive then Free T3 and Free T4 tests are recommended for further confirmation along with TSH levels.













Add: Kamla Nehru Road, Old Katra,Prayagraj Ph: 9235447965,0532-2548257

CIN: U85110DL2003PLC308206



Patient Name : Mrs.MANISHA SINGH -168025

Registered On

: 14/Apr/2022 08:45:10

Age/Gender UHID/MR NO : 32 Y O M O D /F : ALDP.0000093807 Collected Received

: N/A

Visit ID

: ALDP0010752223

Reported

Status

: 14/Apr/2022 11:44:58

Ref Doctor

: Dr.Mediwheel - Arcofemi Health Care Ltd.

: Final Report

: N/A

DEPARTMENT OF X-RAY

MEDIWHEEL BANK OF BARODA MALE & FEMALE BELOW 40 YRS

X-RAY DIGITAL CHEST PA *

X-RAY REPORT (300 mA COMPUTERISED UNIT SPOT FILM DEVICE) CHEST P-A VIEW

- Both lung field did not reveal any significant lesion.
- Costo-phrenic angles are bilaterally clear.
- Trachea is central in position.
- Cardiac size & contours are normal.
- Hilar shadows are normal.
- Soft tissue shadow appears normal.
- Bony cage is normal.

Please correlare clinically.



Widhirant (MBBS,DMRD,DNB)









Add: Kamla Nehru Road, Old Katra,Prayagraj Ph: 9235447965,0532-2548257

CIN: U85110DL2003PLC308206



Patient Name : Mrs.MANISHA SINGH -168025 Registered On : 14/Apr/2022 08:45:10

 Age/Gender
 : 32 Y 0 M 0 D /F
 Collected
 : N/A

 UHID/MR NO
 : ALDP.0000093807
 Received
 : N/A

Visit ID : ALDP0010752223 Reported : 14/Apr/2022 10:19:04

Ref Doctor : Dr.Mediwheel - Arcofemi Health Care Ltd. Status : Final Report

DEPARTMENT OF ULTRASOUND

MEDIWHEEL BANK OF BARODA MALE & FEMALE BELOW 40 YRS

ULTRASOUND WHOLE ABDOMEN (UPPER & LOWER) *

LIVER: - Normal in size (13.7 cm), shape and echogenicity. No focal lesion is seen. No intra hepatic biliary radicle dilation seen.

GALL BLADDER:- Contracted shows multiple calculi.

CBD:- Normal in calibre at porta.

PORTAL VEIN: - Normal in calibre and colour uptake at porta.

PANCREAS: - Head is visualised, normal in size & echopattern. No e/o ductal dilatation or calcification. Rest of pancreas is obscured by bowel gas.

SPLEEN: - Normal in size (7.5 cm), shape and echogenicity.

RIGHT KIDNEY: - Normal in size (10.6 x 3.6 cm), shape and echogenicity. No focal lesion or calculus seen. Pelvicalyceal system is not dilated.

LEFT KIDNEY: - Normal in size (10.9 x 4.0 cm), shape and echogenicity. No focal lesion or calculus seen. Pelvicalyceal system is not dilated.

URINARY BLADDER: Normal in shape, outline and distension. No e/o wall thickening / calculus.

UTERUS: Anteverted, and is normal in size. No focal myometrial lesion seen. Endometrium is normal in thickness.

CERVIX :- shows few small subcentimetric cysts largest measuring 9 x 8 mm.

Visualized bowel loops are normal in caliber. No para-aortic lymphadenopathy

No free fluid is seen in the abdomen/pelvis.

IMPRESSION:

- Chronically contracted gallbladder with cholelithiasis.
- Few nabothian cysts in cervix

Please correlate clinically.







Add: Kamla Nehru Road, Old Katra, Prayagraj

Ph: 9235447965,0532-2548257 CIN: U85110DL2003PLC308206



Patient Name

: Mrs.MANISHA SINGH -168025

Registered On

: 14/Apr/2022 08:45:10

Age/Gender

: 32 Y O M O D /F

Collected Received

: N/A

UHID/MR NO Visit ID

: ALDP.0000093807 : ALDP0010752223

Reported

: 14/Apr/2022 10:19:04

Status

Ref Doctor

: Dr.Mediwheel - Arcofemi Health Care Ltd.

: Final Report

: N/A

DEPARTMENT OF ULTRASOUND MEDIWHEEL BANK OF BARODA MALE & FEMALE BELOW 40 YRS

*** End Of Report ***

(**) Test Performed at Chandan Speciality Lab.

Result/s to Follow:

STOOL, ROUTINE EXAMINATION





Hidlinant.

Dr Nidhikant (MBBS, DMRD, DNB)

This report is not for medico legal purpose. If clinical correlation is not established, kindly repeat the test at no additional cost within seven days

Facilities: Pathology, Bedside Sample Collection, Health Check-ups, Digital X-Ray, ECG (Bedside also), Allergy Testing, Test And Health Check-ups, Ultrasonography, Sonomammography, Bone Mineral Density (BMD), Doppler Studies, 2D Echo, CT Scan, MRI, Blood Bank, TMT, EEG, PFT, OPG, Endoscopy, Digital Mammography, Electromyography (EMG), Nerve Condition Velocity (NCV), Audiometry, Brainstem Evoked Response Audiometry (BERA), Colonoscopy, Ambulance Services, Online Booking Facilities for Diagnostics, Online Report Viewing *

*Facilities Available at Select Location





