



info Aakash <info@aakashhospital.com>

Health Check up Booking Request(bobS14539),Package Code(PKG10000248),Beneficiary Code(70376)

1 message

Wed, Aug 3, 2022 at 1:52 PM

Mediwheel <customercare@policywheel.com>
To: "info@aakashhospital.com" <info@aakashhospital.com>
Cc: Mediwheel CC <customercare@mediwheel.in>, Mediwheel CC <mediwheelwellness@gmail.com>



Mediwheel
...Your wellness partner



011-41195959

Email:wellness@mediwheel.in

Dear Aakash Hospital,
City : Delhi . Location : .New Delhi,

We have received the following request for Health Check up from

Name : RAVI ORAON
Age : 35
Gender : Male
Member Relations : Spouse
Package Name : Mediwheel Metro Full Body Health Checkup Male Below 40
Package Code : PKG10000248
User Location : Delhi,WEST DELHI,110087
Contact Details : 9810717480
Booking Date : 03-08-2022
Appointment Date : 02-09-2022

Member Information			
Booked Member Name	Age	Gender	Cost(In INR)
RAVI ORAON	35	Male	Cashless
Total amount to be paid			Cashless

Please login to your account to confirm the same. Also you mail us for confirmation

Package Name : Mediwheel Metro Full Body Health Checkup Male Below 40 - Includes (37)Tests

Tests included in this Package : Ecg, TSH, X-ray Chest, Stress Test (tmt)/ 2d Echo, Blood Sugar Postprandial, A:g Ratio, Blood Group, Total Cholesterol, Triglycerides, Fasting Blood Sugar, Ultrasound Whole Abdomen , Glycosylated Haemoglobin (hba1c), Hdl, Vldl, Urine Analysis, LDL, Total Protine, General Consultation, HDL/ LDL ratio, GGT(Gamma-glutamyl Transferase), Eye Check-up consultation, ALP (ALKALINE PHOSPHATASE), Uric Acid, AST/ALT Ratio, Serum Protein, CBC with ESR, Stool Analysis, Urine Sugar Fasting, Urine Sugar PP, T3, T4, Cholesterol Total / HDL Ratio, BUN, BUN/Creatinine Ratio, Bilirubin Total & Direct and Indirect, Albumin, Globulin

भारत सरकार





रवि ओराण
Ravi Oraon

जन्म वर्ष / Year of Birth : 1983
पुरुष / Male



6528 9966 1688

स्वास्थ्य प्राधिकरण



भारत सरकार

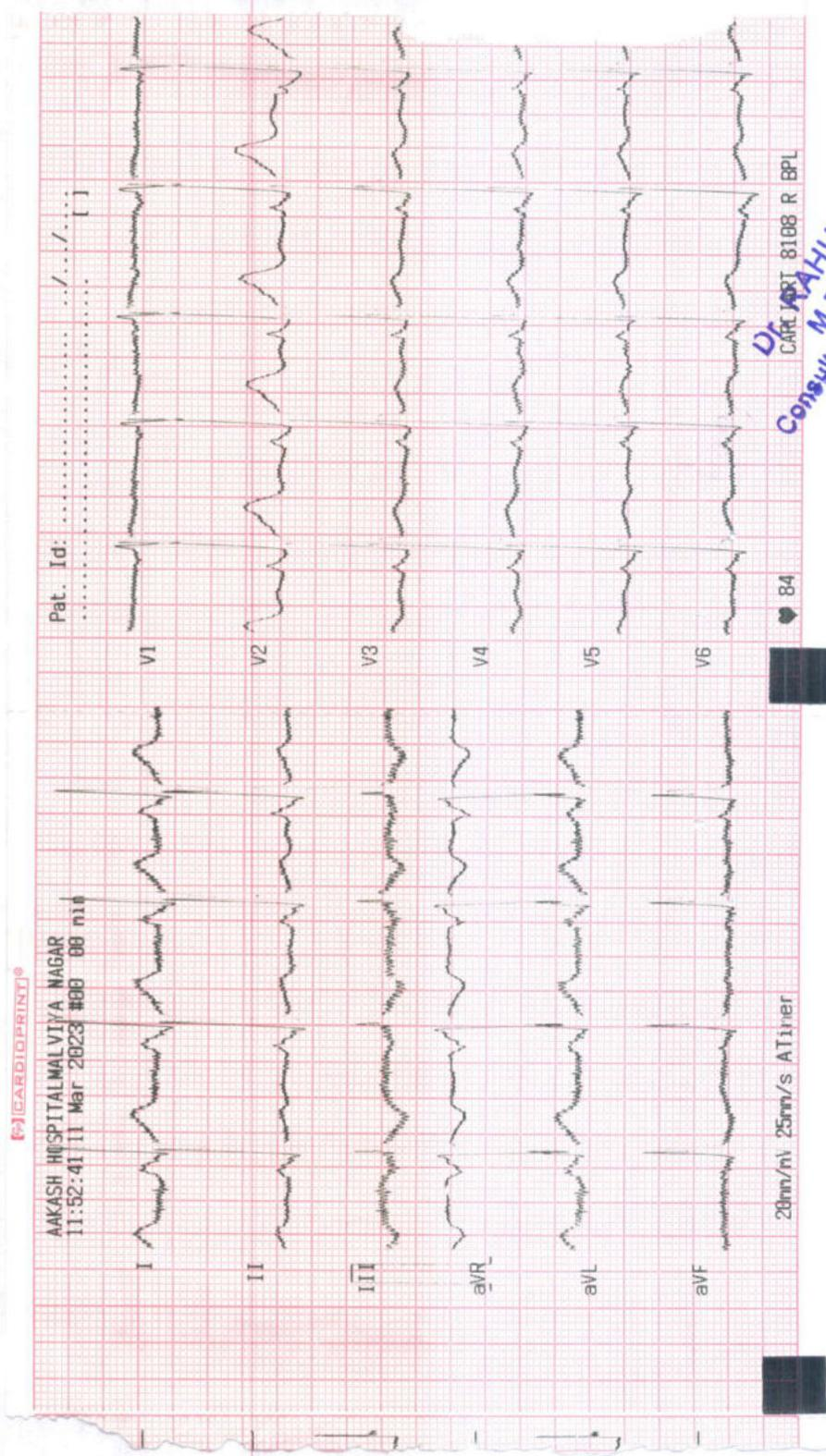
पता: S/O खोला ओराण, ११८ बीडीए
एलआईजी फ्लैट्स, सुरजकुंड रोड, पुल
पहलादपुर के निकट, बडारपुर, जैतपुर,
दक्षिणी दिल्ली, दिल्ली, 110044

Address: S/O Khola Oraon, 118
DDA LIG FLATS, SURAJKUND
ROAD, NEAR PUL PEHLADPUR,
BADARPUR, Jaitpur, South Delhi,
Delhi, 110044





Ravi



केवल रोगी के लिए

दूसरा तल

How To Use
EXTINGUISHER
A S S



2



GPS Map Camera



New Delhi, Delhi, India

43, Malviya Nagar, New Delhi, Delhi 110017, India

Lat 28.535094°

Long 77.214848°

11/03/23 11:45 AM GMT +05:30





Aakash Hospital™

Care with Concern

(A unit of Dr. Gaba & Associates Medicare Pvt. Ltd.)



90/43, Malviya Nagar, New Delhi-110017 #011 40501000 (100 Lines), 9871027922
info@aakashhospital.com, www.aakashhospital.com

Name of patient :	Ravi Ochan	Age : 39	M/F : M
Address :			
Consultant : Dr Priyanka Singh	Speciality : Ophthalmology	Date : 11.3.23	

Investigations :	Presenting Complaints: Routine medical eye checkup	Provisional Diagnosis B/E WNL
	Present History :	Rx normal eye checkup
Systemic Examination :	Past History :	
VN 6/6 6/6	Family History :	
B/E AS WNL	H/o any Allergy :	
	Vitals :	
	BP :	
	Pulse :	
	Temp :	
	Pain Scale (0-10)	
	Wt/Ht (if required)	
	Immunization	


Dr. PRIYANKA SINGH
 MBBS, MS (Ophthalmology), DNB, FAICO
 Consultant & Eye Surgeon
 Regn. No.: DMC / R / 06891

- Followup/Next visit
- Diet / Nutrition Explained
- Preventive Steps Explained
- Prognosis Explained



Aakash Hospital™

Care with concern

(A unit of Dr. Gaba & Associates Medicare Pvt. Ltd.)



90/43, Malviya Nagar, New Delhi-110017
#011 40501000 (100 Lines), 9871027922
info@aakashhospital.com, www.aakashhospital.com

Patient Name : Mr. Ravi Oraon
Ref. By : Self
Sampling Date : 11/03/2023 19:43:09
Age/Sex : 40 Y / Male
Req. No. : 586/OPD - 26654
Reporting Date : 12/03/2023 01:37:04
UHID : 46385
Req. At : 11/03/2023 18:32:15

Sample type : EDTA Whole Blood

Report Type : Final

COMPLETE HAEMOGRAM

Test Name	Results	Units	Bio. Ref. Interval	Method
Haemoglobin	13.2	gm/dL	13.2 - 18	Calorimetric Method
TLC	7900	/CUMM	4000 - 11000	Impedence
Differential Leucocyte Count(DLC)				
Neutrophils	55	%	40 - 75	Microscopy
Lymphocytes	33	%	20 - 45	Microscopy
Eosinophils	07 H	%	1 - 6	Microscopy
Monocytes	05	%	2 - 10	Microscopy
Basophils	00	%	0 - 3	Microscopy
RBC COUNT	5.6 H	millions/cumm	4.5 - 5.5	Microscopy
PCV (Haematocrit)	39.9 L	%	40 - 50	RBC PULSE HEIGHT DETECTION
MCV	71.1 L	gm/dL	76 - 96	Calculated
MCH	23.6 L	Picogram	27 - 32	Calculated
MCHC	33.1	gm/dL	31.5 - 34.3	Calculated
Platelet Count	2.09	Lakh/cmm	1.5 - 4	AUTOMATED IMPEDANCE
RDW CV	12.3	%	12 - 15	Histogram
ESR	55 H	mm II Hr.	0 - 20	Westergren

End of Report



Aakash Hospital™

Care with concern

(A unit of Dr. Gaba & Associates Medicare Pvt. Ltd.)



90/43, Malviya Nagar, New Delhi-110017
#011 40501000 (100 Lines), 9871027922
info@aakashhospital.com, www.aakashhospital.com

Patient Name : Mr. Ravi Oraon Age/Sex : 40 Y / Male UHID : 46385
Ref. By : Self Req. No. : 586/OPD - 26654 Req. At : 11/03/2023 18:34:55
Sampling Date : 11/03/2023 19:43:12 Reporting Date : 12/03/2023 01:37:38

Sample type : BLOOD

Report Type : Final

LFT (LIVER FUNCTION TEST)

Test Name	Results	Units	Bio. Ref. Interval	Method
Bilirubin Total	0.5	mg/dL	0 - 2	MODIFIED TAB
Direct Bilirubin	0.2	mg/dL	0 - 0.4	MODIFIED TAB
Indirect Bilirubin	0.3	mg/dL	0.2 - 1.2	Calculated
Protein Total - Serum	6.4	g/dL	6.2 - 8	DIRECT BIURET
Albumin - Serum	4.4	g/dL	3.5 - 5.5	BCG
Globulin - Serum	2	g/dL	1.8 - 3.6	Calculated
A/G Ratio	2.2 H		0.8 - 1.2	Calculated
SGOT	24	U/L	0 - 46	IFCC without P5P
SGPT	28	IU/L	0 - 49	IFCC
Alkaline Phosphatase - Serum	117	U/L	82 - 306	DGKC-SCE
GGTP	32	U/L	0 - 38	Glupa-c

INTERPRETATION:

In an asymptomatic patient, Non alcoholic fatty liver disease (NAFLD) is the most common cause of increased AST, ALT levels. NAFLD is considered as hepatic manifestation of metabolic syndrome. In most type of liver disease, ALT activity is higher than that of AST; exception may be seen in Alcoholic Hepatitis, Hepatic Cirrhosis, and Liver neoplasia. In known cases of Chronic Liver disease due to Viral Hepatitis B & C, Alcoholic liver disease or NAFLD, Enhanced liver fibrosis (ELF) test may be used to evaluate liver fibrosis. In a patient with Chronic Liver disease, AFP and Des-gamma carboxyprothrombin (DCP)/PIVKA II can be used to assess risk for development of Hepatocellular Carcinoma.

End of Report



Aakash Hospital™

Care with concern

(A unit of Dr. Gaba & Associates Medicare Pvt. Ltd.)



90/43, Malviya Nagar, New Delhi-110017
#011 40501000 (100 Lines), 9871027922
info@aakashhospital.com, www.aakashhospital.com

Patient Name : Mr. Ravi Oraon Age/Sex : 40 Y / Male UHID : 46385
Ref. By : Self Req. No. : 586/OPD - 26654 Req. At : 11/03/2023 18:35:02
Sampling Date : 11/03/2023 19:43:20 Reporting Date : 12/03/2023 01:38:01

Sample type: BLOOD

Report Type: Final

BLOOD GROUP

Test Name	Results	Units	Bio. Ref. Interval	Method
Blood Group	"A"			Slide Method
RH TYPING	POSITIVE			Haemagglutination

End of Report



Aakash Hospital™

Care with concern

(A unit of Dr. Gaba & Associates Medicare Pvt. Ltd.)



90/43, Malviya Nagar, New Delhi-110017
#011 40501000 (100 Lines), 9871027922
info@aakashhospital.com, www.aakashhospital.com

Patient Name : Mr. Ravi Oraon Age/Sex : 40 Y / Male UHID : 46385
Ref. By : Self Req. No. : 586/OPD - 26654 Req. At : 11/03/2023 18:35:25
Sampling Date : 11/03/2023 19:43:32 Reporting Date : 12/03/2023 01:38:28

Sample type : BLOOD

Report Type : Final

BLOOD UREA NITROGEN (BUN)

Test Name	Results	Units	Bio. Ref. Interval	Method
Blood Urea	14.1 L	mg/dL	18 - 45	Urease
Blood Urea Nitrogen (BUN)	6.59	mg/dL	6 - 20	Calculated

End of Report



Aakash Hospital™

Care with concern

(A unit of Dr. Gaba & Associates Medicare Pvt. Ltd.)



90/43, Malviya Nagar, New Delhi-110017
#011 40501000 (100 Lines), 9871027922
info@aakashhospital.com, www.aakashhospital.com

Patient Name : Mr. Ravi Oraon Age/Sex : 40 Y / Male UHID : 46385
Ref. By : Self Req. No. : 586/OPD - 26654 Req. At : 11/03/2023 18:35:13
Sampling Date : 11/03/2023 19:43:28 Reporting Date : 12/03/2023 01:38:18

Sample type : BLOOD

Report Type : Final

CREATININE

Test Name	Results	Units	Bio. Ref. Interval	Method
Creatinine - Serum	0.9	mg/dL	0.7 - 1.2	Enzymatic GLDH

S.Creatinine - Creatinine- Increased in acute and chronic renal disease.

End of Report



Aakash Hospital™

Care with concern

(A unit of Dr. Gaba & Associates Medicare Pvt. Ltd.)



90/43, Malviya Nagar, New Delhi-110017
#011 40501000 (100 Lines), 9871027922
info@aakashhospital.com, www.aakashhospital.com

Patient Name	: Mr. Ravi Oraon	Age/Sex	: 40 Y / Male	UHID	: 46385
Ref. By	: Self	Req. No.	: 586/OPD - 26654	Req. At	: 11/03/2023 18:35:31
Sampling Date	: 11/03/2023 19:43:36	Reporting Date	: 12/03/2023 01:38:36		

Sample type : SERUM

Report Type : Final

URIC ACID (SERUM)

Test Name	Results	Units	Bio. Ref. Interval	Method
Uric Acid - Serum	7.1	mg/dL	3.6 - 7.7	Uricase

S. Uric Acid - Uric Acid- Elevated in renal dysfunction, gout, leukemia, polycythemia, diabetes, hypothyroidism. Decreased in Wilson's disease.

End of Report



Aakash Hospital™

Care with concern

(A unit of Dr. Gaba & Associates Medicare Pvt. Ltd.)



90/43, Malviya Nagar, New Delhi-110017
#011 40501000 (100 Lines), 9871027922
info@aakashhospital.com, www.aakashhospital.com

Patient Name : Mr. Ravi Oraon Age/Sex : 40 Y / Male UHID : 46385
Ref. By : Self Req. No. : 586/OPD - 26654 Req. At : 11/03/2023 18:35:37
Sampling Date : 11/03/2023 19:43:40 Reporting Date : 12/03/2023 01:38:54

Sample type: SERUM

Report Type: Final

LIPID PROFILE

Test Name	Results	Units	Bio. Ref. Interval	Method
Total Cholesterol	157	mg/dL	0 - 220	CHOD-PAP
Triglycerides	154	mg/dL	60 - 165	GPO-TRINDER
HDL Cholesterol	72.7	mg/dL	35 - 80	Selective Inhibition
LDL Cholesterol	53.5 L	mg/dL	70 - 100	Calculated
VLDL cholesterol	30.8 H	mg/dL	15 - 30	Calculated
LDL/HDL CHOLESTEROL RATIO	2.16		0 - 3.55	
TOTAL CHOLESTEROL/HDL RATIO	0.42		0 - 4.97	

INTERPRETATION :

NATIONAL LIPID ASSOCIATION RECOMMENDATION	TOTAL CHOLESTROL in mg/dl	TRIGLYCERIDE in mg/dl	LDL CHOLESTROL in mg/dl	NON HDL CHOLESTROL(NLA-2014)
OPTIMAL	<200	<150	<100	<130
ABOVE OPTIMAL	---	---	100-129	130-159
BORDERLINE HIGH	200 --239	150-199	130--159	160--189
HIGH	>=240	200--499	160--189	190--219
VERY HIGH	---	>=500	> =190	>=220

A lipid panel is a common blood test that healthcare providers use to monitor and screen for your risk of



Aakash Hospital™

Care with concern

(A unit of Dr. Gaba & Associates Medicare Pvt. Ltd.)



90/43, Malviya Nagar, New Delhi-110017
#011 40501000 (100 Lines), 9871027922
info@aakashhospital.com, www.aakashhospital.com

Patient Name	: Mr. Ravi Oraon	Age/Sex	: 40 Y / Male	UHID	: 46385
Ref. By	: Self	Req. No.	: 586/OPD - 26654	Req. At	: 11/03/2023 18:35:37
Sampling Date	: 11/03/2023 19:43:40	Reporting Date	: 12/03/2023 01:38:54		

cardiovascular disease. The panel includes three measurements of your cholesterol levels and a measurement of your triglycerides.

SPECIAL NOTE : 12 HRS FASTING REQUIRED

End of Report



Aakash Hospital™

Care with concern

(A unit of Dr. Gaba & Associates Medicare Pvt. Ltd.)



90/43, Malviya Nagar, New Delhi-110017
#011 40501000 (100 Lines), 9871027922
info@aakashhospital.com, www.aakashhospital.com

Patient Name	: Mr. Ravi Oraon	Age/Sex	: 40 Y / Male	UHID	: 46385
Ref. By	: Self	Req. No.	: 586/OPD - 26654	Req. At	: 11/03/2023 18:35:43
Sampling Date	: 11/03/2023 19:43:44	Reporting Date	: 12/03/2023 01:39:45		

Sample type: BLOOD

Report Type: Final

BLOOD GLUCOSE FASTING (FBS)

Test Name	Results	Units	Bio. Ref. Interval	Method
BLOOD SUGAR FASTING	104	mg/dL	70 - 110	GOD-PAP

End of Report



Aakash Hospital™

Care with concern

(A unit of Dr. Gaba & Associates Medicare Pvt. Ltd.)



90/43, Malviya Nagar, New Delhi-110017
#011 40501000 (100 Lines), 9871027922
info@aakashhospital.com, www.aakashhospital.com

Patient Name	: Mr. Ravi Oraon	Age/Sex	: 40 Y / Male	UHID	: 46385
Ref. By	: Self	Req. No.	: 586/OPD - 26654	Req. At	: 11/03/2023 18:36:34
Sampling Date	: 11/03/2023 19:44:01	Reporting Date	: 12/03/2023 01:40:03		

Sample type : URINE

Report Type : Final

URINE SUGAR FASTING

Test Name	Results	Units	Bio. Ref. Interval	Method
URINE SUGAR FASTING	Negative		Negative	

End of Report



Aakash Hospital™

Care with concern

(A unit of Dr. Gaba & Associates Medicare Pvt. Ltd.)



90/43, Malviya Nagar, New Delhi-110017
#011 40501000 (100 Lines), 9871027922
info@aakashhospital.com, www.aakashhospital.com

Patient Name	: Mr. Ravi Oraon	Age/Sex	: 40 Y / Male	UHID	: 46385
Ref. By	: Self	Req. No.	: 586/OPD - 26654	Req. At	: 11/03/2023 18:36:51
Sampling Date	: 11/03/2023 19:44:06	Reporting Date	: 12/03/2023 01:40:12		

Sample type : EDTA Whole Blood

Report Type : Final

HBA1C (GLYCOSYLATED HEMOGLOBIN)

Test Name	Results	Units	Bio. Ref. Interval	Method
HBA1C	6.1 H	%	4 - 6	Immunoturbidimetric

EXPECTED VALUES :-

Metabolically healthy patients	=	4.8 - 5.5 % HbA1C
Good Control	=	5.5 - 6.8 % HbA1C
Fair Control	=	6.8-8.2 % HbA1C
Poor Control	=	>8.2 % HbA1C

REMARKS:-

In vitro quantitative determination of **HbA1C** in whole blood is utilized in long term monitoring of glycemia . The **HbA1C** level correlates with the mean glucose concentration prevailing in the course of the patient's recent history (approx - 6-8 weeks) and therefore provides much more reliable information for glycemia monitoring than do determinations of blood glucose or urinary glucose.

It is recommended that the determination of **HbA1C** be performed at intervals of 4-6 weeks during Diabetes Mellitus therapy.

Results of **HbA1C** should be assessed in conjunction with the patient's medical history, clinical examinations and other findings.

End of Report



Aakash Hospital™

Care with concern

(A unit of Dr. Gaba & Associates Medicare Pvt. Ltd.)



90/43, Malviya Nagar, New Delhi-110017
#011 40501000 (100 Lines), 9871027922
info@aakashhospital.com, www.aakashhospital.com

Patient Name	: Mr. Ravi Oraon	Age/Sex	: 40 Y / Male	UHID	: 46385
Ref. By	: Self	Req. No.	: 586/OPD - 26654	Req. At	: 11/03/2023 18:36:57
Sampling Date	: 11/03/2023 19:44:10	Reporting Date	: 12/03/2023 01:23:04		

Sample type : URINE

Report Type : Final

URINE ROUTEIN AND MICROSCOPY

Test Name	Results	Units	Bio. Ref. Interval	Method
Physical Examination				
Volume	15	ml		MANUAL
COLOUR/APPEARANCE	Pale Yellow		Pale yellow	MANUAL
Transparency	Clear		Clear	
pH	6.0		6 - 7.5	Manual Reagent Strip (double indicator)
Specific Gravity	1.015`		1.005 - 1.03	Manual Reagent Strip (double indicator)
Chemical Examination				
URINE GLUCOSE	Negative		Negative	GOD POD
URINE PROTEIN	Negative		Negative	Tetrabromophenol blue
URINE KETONE BODIES/ACETONE	Negative		Negative	Sodium nitropurrside
BLOOD	Negative		Negative	Peroxidase
LEUKOCYTES	Negative		Negative	Esterase
NITRITE	Negative		Negative	Tetrahydrbenzo(h) quinolin
BILIRUBIN	Negative		Negative	Diazotized dichloraniline
UROBILINOGEN	0.6		0.2 - 1	Ehrlich reaction
MICROSCOPIC EXAMINATION				
PUS CELLS	1-2	/Hpf	0 - 9	Microscopy
RBC'S	NIL	/HPF	0 - 4	Microscopy
Epithelial Cells	0-1	/HPF	0 - 4	Microscopy
BACTERIA	Absent	%	Absent	Microscopy
CRYSTALS	Absent		Absent	Microscopy
CASTS	Absent	/LPF	Absent	Microscopy



Aakash Hospital™

Care with concern

(A unit of Dr. Gaba & Associates Medicare Pvt. Ltd.)



90/43, Malviya Nagar, New Delhi-110017
#011 40501000 (100 Lines), 9871027922
info@aakashhospital.com, www.aakashhospital.com

Patient Name	: Mr. Ravi Oraon	Age/Sex	: 40 Y / Male	UHID	: 46385
Ref. By	: Self	Req. No.	: 586/OPD - 26654	Req. At	: 11/03/2023 18:36:57
Sampling Date	: 11/03/2023 19:44:10	Reporting Date	: 12/03/2023 01:23:04		

YEAST CELL	Absent	Absent	Microscopy
OTHERS	NIL	Nil	Microscopy

End of Report



Aakash Hospital™

Care with concern

(A unit of Dr. Gaba & Associates Medicare Pvt. Ltd.)



90/43, Malviya Nagar, New Delhi-110017
#011 40501000 (100 Lines), 9871027922
info@aakashhospital.com, www.aakashhospital.com

Name : Mr.RAVI ORAON
Age/Gender : 35 Y(s) /Male
Reg No : 1103233447
Lab ID No : KP0198253
Sample ID : 220199864
Sample Type : Serum

Location : KPL A43
Registered On : 11-03-2023 17:34
Reported On : 11-03-2023 19:08
Referred By : SELF
Client Name : AAKASH HOSPITAL
Reference No :



Test	Result	Unit	Reference Range
T3 Method : CLIA	: 1.80	nmol/L	0.92 - 2.79
T4 Method : CLIA	: 132.9	nmol/L	59.0 - 135.0
TSH Method : CLIA	: 2.21	uIU/mL	0.35 - 5.5

Reference Range for Children

1-4 days : 1.00-39.00
5 days-5 months : 1.7 - 9.1
5 months - 20 years : 0.70 - 6.40

- (1) 4.2 to 15 μ IU/mL - Correlate clinically as physiological and other factors may falsely elevate TSH levels.
- (2) TSH Values may be transiently altered because of non-thyroidal illness.
- (3) Some drugs may decrease TSH values, e.g., L-dopa, Glucocorticoids.
- (4) Some drugs may increase TSH values, e.g., Iodine, Lithium, and Amiodarone. Abbreviations.

**** End Of The Report ****



MC - 2712



Sherry Khanna

Dr.Sherry Khanna
D.N.B. (Pathology)
Head-Lab Operations.
DMC Reg.No-25315



Aakash Hospital™

Care with concern

(A unit of Dr. Gaba & Associates Medicare Pvt. Ltd.)



CIN No. U85110DL2004PTC125538

90/43, Malviya Nagar, New Delhi-110017
#+91-11-40501000 (100 Lines), 9871027922
info@aakashhospital.com, www.aakashhospital.com

NAME: MR RAVI	AGE: 39 Y	SEX: MALE
REF.BY: MEDICAL	DATE: 11.03.23	X RAY NO: 31658

CHEST (PA VIEW)

The diaphragmatic domes have smooth contours, a normal arched shape and occupy a normal position.

The costophrenic angles are clear.

Both lungs are normally aerated and are applied to the chest wall on all sides.

The mediastinum is centered and of normal width.

The cardiac and vascular shadows show a normal configuration.

The thoracic skeleton is symmetrically shaped and the spine is unremarkable.

The soft tissue envelope of chest shows no abnormalities.

IMP: NORMAL STUDY


DR. R. DUGGAL
MD(RADIOLOGY)
DMC-2595



Aakash HospitalTM

Care with concern

(A unit of Dr. Gaba & Associates Medicare Pvt. Ltd.)



CIN No. U85110DL2004PTC125538

90/43, Malviya Nagar, New Delhi-110017
+91-11-40501000 (100 Lines), 9871027922
info@aakashhospital.com, www.aakashhospital.com

NAME: MR.RAVI ORAON

AGE: 39 YRS

SEX: MALE

REF.BY: MEDICAL

DATE: 11.03.2023

ULTRASOUND WHOLE ABDOMEN

LIVER: - Normal sized, with slight diffuse homogeneous increase in echotexture suggestive of grade I fatty changes. No focal lesion seen. Intra hepatic biliary system not dilated. Intra hepatic veins radicles are normal.

GALL BLADDER: - Well distended. Two calculi of 7-8 mm each are seen in the lumen. Walls are normal. No mass lesion seen. Extra hepatic biliary system is not dilated.

PANCREAS: - Normal size and echotexture. No focal lesion seen. Pancreatic duct not dilated.

SPLEEN: - Normal size and echotexture. No focal lesion seen. Spleno-portal axis is normal.

KIDNEYS: - Both kidneys normally identified in the respective renal fossae. They demonstrate normal size and cortical echotexture. Corticomedullary differentiation well made out with a normal renal parenchymal thickness. No evidence of calculus or hydronephrosis seen on both side.
Right kidney measures approx. 9.6 cm in the long axis.
Left kidney measures approx. 9.5 cm in the long axis.

URINARY BLADDER: - Moderately distended. No calculus or diverticulum is seen. Walls are normal. Both UV Junctions are normal.

SEMINAL VESICLES: - Shows normal sonographic appearances.

PROSTATE:- Is normal in size. Echotexture is normal with no focal lesion. Outline is distinct with no contour bulge.

Retroperitoneum does not show any abnormally enlarged lymph nodes. No free peritoneal fluid or pleural effusion seen. Bowel loops are unremarkable. Both iliac fossae are normal.

Correlate clinically.


DR.R.DUGGAL
MD (RADIOLOGY)
DMC-2595



Aakash HospitalTM

Care with concern

(A unit of Dr. Gaba & Associates Medicare Pvt. Ltd.)



CIN No. U85110DL2004PTC125538

90/43, Malviya Nagar, New Delhi-110017
#+91-11-40501000 (100 Lines), 9871027922
info@aakashhospital.com, www.aakashhospital.com

ECHOCARDIOGRAM REPORT

NAME : MR RAVI
AGE/SEX : 39/M
DATE : 11.03.2023

ECHOCARDIOGRAPHY & COLOR DOPPLER REPORT

MEASUREMENT	VALUE	NORMAL RANGE
AORTIC ROOT DIAMETER	22	20 – 37 mm
AORTIC VALVE OPENING	-	15 – 26 mm
LEFT ATRIAL DIMENSION	32	19 -40 mm
RV DIMENSION	N	07 – 26 mm
RV THICKNESS	N	03 -09 mm.
LV ED DIMENSION	40	37 – 56 mm
LV ES DIMENSION	25	22-40mm
IVS THICKNESS	ED – 07 ES –09	06 – 12 mm.
LVPW THICKNESS	ED – 05 ES – 08	05 – 11 mm
IVS/LVPW RATION	N	
MITRAL VALVE	DE-N EF – N	
INDICES OF LV FUNCTION		
LVEF	60%	60 +/-5 %
FS	30%	24 -42 %



ISO 9001:2008 CERTIFIED

Aakash HospitalTM

Care with concern

(A unit of Dr. Gaba & Associates Medicare Pvt. Ltd.)



CIN No. U85110DL2004PTC125538

90/43, Malviya Nagar, New Delhi-110017
#+91-11-40501000 (100 Lines), 9871027922
info@aakashhospital.com, www.aakashhospital.com

IMAGING

- ❖ LV normal size. Good contractility. RWMA absent. No thrombus.
- ❖ LA normal in size. No clot.
- ❖ RV & RA normal size. RV contractility.
- ❖ Mitral valve leaflets normal. PML motion normal. No annular calcification present.
- ❖ Normal tricuspid & pulmonic valves.
- ❖ Aortic valve- tricuspid.
- ❖ Pericardium normal.

RWMA: ABSENT

DOPPLER:-

MV	E 0.70 m/sec	A 0.82 m/sec	MR	0/4
TV	0.26 m/sec		TR	0/4
AV	0.92 m/sec		AR	0/4
PV	0.55 m/sec		PR	0/4

COLOUR FLOW MAPPING: NORMAL

FINAL IMPRESSION:-

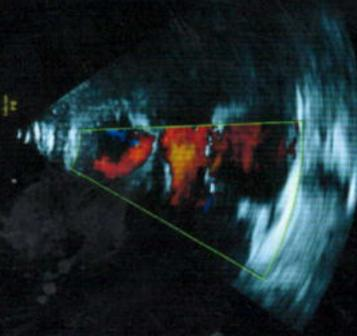
- ❖ Normal LV wall motion and systolic function.
- ❖ Normal flow across valves
- ❖ No LV clot, Vegetation, pericardial effusion.
- ❖ Grade I diastolic dysfunction present.

DR. Rahul Trehan
MD, Medicine

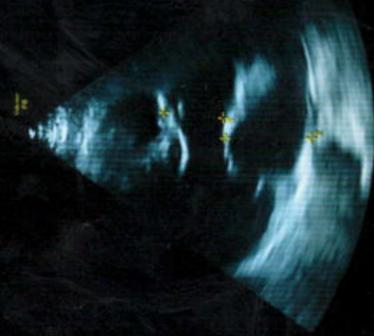
Consultant Physician & Cardiologist
Dr. RAHUL TREHAN
M.B.B.S., MD (MED)
Consultant Physician Cardiologist

AAKASH HOSPITAL, MALVIYA NAGAR

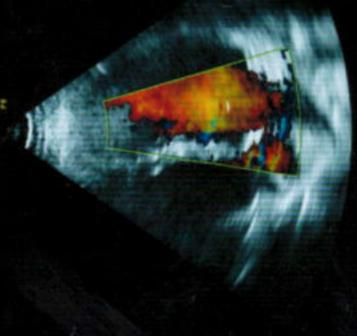
TH 09 11.03.2023
 TB 09 13.10 PM
 M 1.2
 244078.4cm
 General CARD
 AO 100%
 HFL 5.90 3.80
 C7A8
 P7A2
 S0111



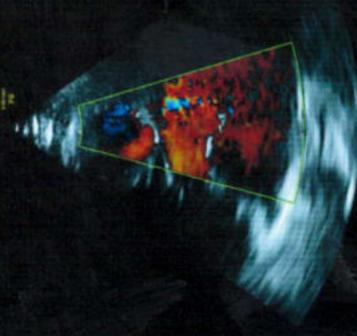
TH 07 11.03.2023
 TB 07 13.13 PM
 M 1.2
 244078.4cm
 General CARD
 AO 100%
 HFL 5.90 3.80
 C7A8
 P7A2
 S0111




TH 09 11.03.2023
 TB 09 13.10 PM
 M 1.2
 244078.4cm
 General CARD
 AO 100%
 HFL 5.90 3.80
 C7A8
 P7A2
 S0111



TH 09 11.03.2023
 TB 09 13.10 PM
 M 1.2
 244078.4cm
 General CARD
 AO 100%
 HFL 5.90 3.80
 C7A8
 P7A2
 S0111



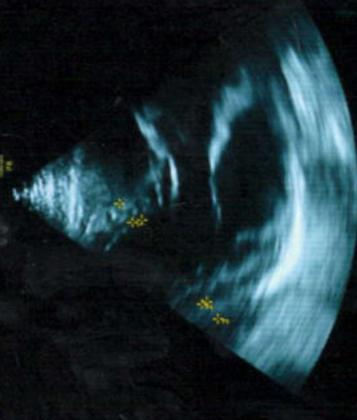
TH 09 11.03.2023
 TB 09 13.11 PM
 M 1.3
 244078.4cm
 General CARD
 AO 100%
 HFL 5.90 3.80
 C7A8
 P7A2
 S0111



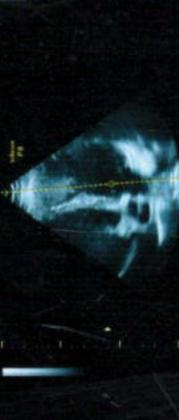
TH 09 11.03.2023
 TB 09 13.10 PM
 M 1.2
 244078.4cm
 General CARD
 AO 100%
 HFL 5.90 3.80
 C7A8
 P7A2
 S0111



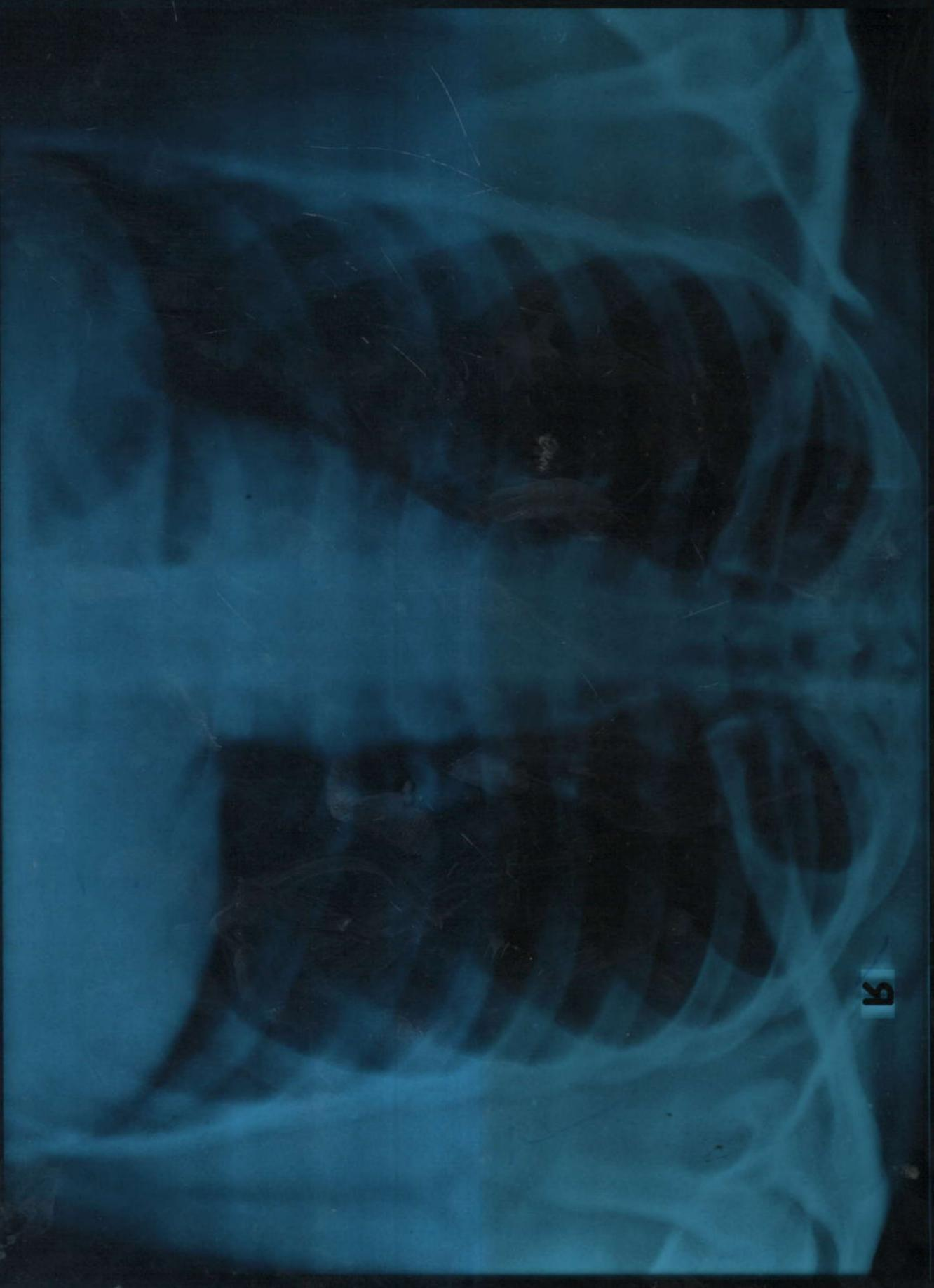
TH 07 11.03.2023
 TB 07 13.10 PM
 M 1.2
 244078.4cm
 General CARD
 AO 100%
 HFL 5.90 3.80
 C7A8
 P7A2
 S0111



TH 07 11.03.2023
 TB 30 13.31 PM
 M 0.1
 1 Vel 70.42cm/s
 2 Vel 82.36cm/s
 General CARD
 AO 100%
 HFL 5.90 3.80
 C7A8
 P7A2
 S0111



МА САНГИЙН ГЭМШИГЧИЙН АХУЙН ХОТОН
00010204-НЭР, ЯАГАЛ АХУЙЛАМ, 34106 ЛАТВИСОН НСАХЛАА
82273 НХА 29765 ИАЭР
М ЧЕЭТЭР 5053-03 АИ



Р

AAKASH HOSPITAL, MALVIYA NAGAR

