

Name -

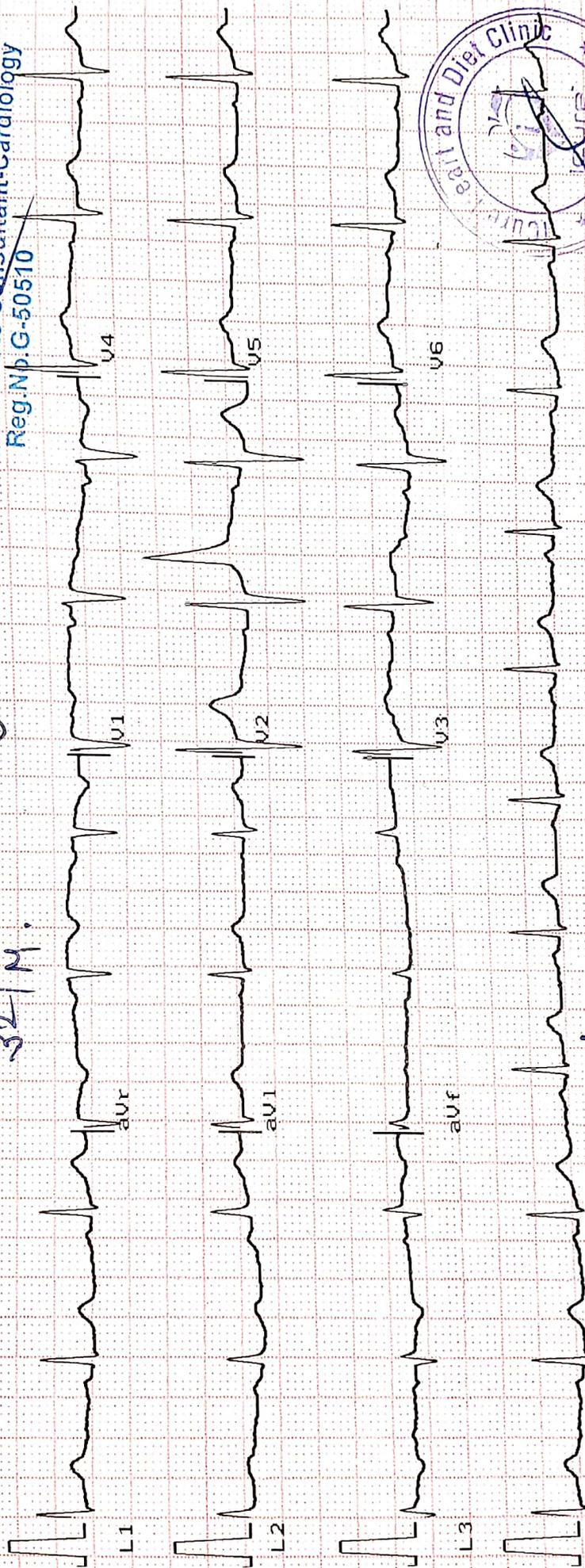
\_\_ yrs \_\_ cm \_\_ Kg BP \_\_

**Maresh Kumar**

32 / M.


**Dr. Krish P. Vaidya**  
MD, PGDCC  
Associate Consultant - Cardiology  
Reg. No. G-50510

cont



L1  
L2  
L3  
aVR  
aVL  
aVF  
V1  
V2  
V3  
V4  
V5  
V6

Time: 20/11/21  
Date:



# iCure™ Heart & General Clinic

iCure Heart & Diet Clinic, 402, Epsilon tower, opp Pasha bhai park, Race course, Vadodara

## :: PERSONAL HEALTH REPORT ::

NAME <u>Makeesh Kumar</u>	DATE <u>20/11/21.</u>
	SR. NO. SEX. <u>M</u> AGE <u>32</u> <u>1/11</u> HEIGHT <u>164 cm.</u> WEIGHT <u>80 kg.</u>

### HISTORY

Present History : Nil.

Past Illness History : Nil Diabetes/Hypertension/Tuberculosis/Asthma/Epilepsy Nil.

Past Occupational History : Nil

Family History : Parents have DM + HTN on Rx.

Personal History : Appendectomy in Sept. 2015.

Addiction : Yes Tobacco/Gutkha/Smoking/Alcohol  
Alcohol consume 200ml (Once in a week) Smoking Cigaretts (1 Cigaretts / day)

### GENERAL EXAMINATION

T.P.R. : 86/24 B.P. : 128/80 mm Hg

Pallor/Icterus/Cyanosis/Varicosity/Lymph Nodes/Thyroid/Oedema/NVE/Other : normal.

### SYSTEMIC EXAMINATION

R.S. : Normal

C.V.S. : Normal

C.N.S. : Normal

A.S. : Normal


Musculo-skelet System : Normal.

E.N.T. Ex. <u>Normal</u>	ACUITY OF VISION		RT EYE	LT EYE
	Without Glass	DISTANT	6/ <u>G</u>	6/ <u>G</u>
		Near	6/ <u>G</u>	6/ <u>G</u>
	With Glass	DISTANT	6/ <u>—</u>	6/ <u>—</u>
Near		6/ <u>—</u>	6/ <u>—</u>	
Dental Ex. <u>Normal</u>	COLOUR BLINDNESS <u>Normal.</u>			
Skin Ex. <u>Normal</u>				
Psychic Ex. <u>Normal.</u>				

### REMARK

### ADVICE

The Worker is FIT/UNFIT for the assigned job.



**Dr. Krish P. Vaidya**  
 MD, PGDCC  
 Associate Consultant - Cardiology  
 Reg. No. G-50510  
 DR. KRISH VAIDYA

MD G-50510, CIH



बैंक ऑफ बड़ोदा  
Bank of Baroda  
India's International Bank



नाम  
Name **महेश कुमार**  
**MAHESH KUMAR**

कर्मचारी कट नंबर  
E.C. No. **186732**

*[Signature]*  
जारीकर्ता प्राधिकारी  
Issuing Authority

*[Signature]*  
धारक के हस्ताक्षर  
Signature Holder's

*[Signature]*



भारत सरकार  
GOVERNMENT OF INDIA





महेश कुमार  
Mahesh Kumar  
जन्म वर्ष / Year of Birth : 1989  
पुरुष / Male



**2152 9707 3160**

**आधार — आम आदमी का अधिकार**

# iCure Heart Care

402, Epsilon Tower, Race Course Road, Vadodara



## Summary

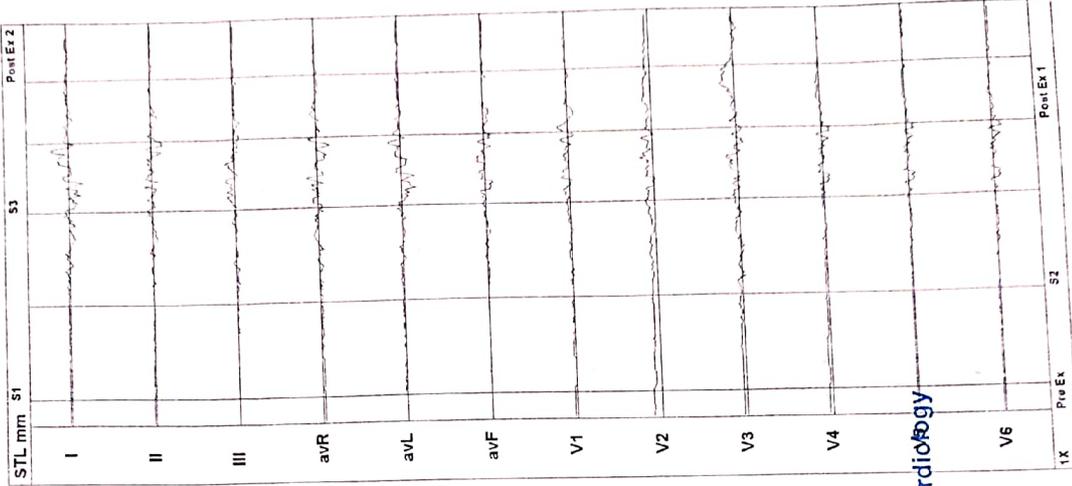
Date: 20-11-2021  
Time: 10:53 AM

Ref By: Dr Yogesh Patel  
Protocol: Bruce

MAHESH KUMAR  
32 Yrs/M  
Kg / Ht- cms  
Ref. No.:

History:  
Medication:

Stage	Stg Time min.sec	Speed kmh	Grade %	METS	HR bpm	BP mmHg	RPP	PVCs
Pre Ex				1	86	120/80	103	
Standing				1	91	120/80	109	
Hyp Vent				1	82	120/80	98	
Supine				1	91	120/80	109	
S1	03:00	2.7	10.0	4.8	119	120/80	143	
S2	03:00	4.0	12.0	6.9	145	130/90	188	
Peak Ex	02:14	5.4	14.0	9.5	167	140/100	234	5
Post Ex 1	02:00			1	121	150/100	182	11
Post Ex 2	01:50			1	110	140/90	154	11
Finish				1	109	140/90	153	12



**Findings:** Exercise Time : 08:14 mins  
 Max HR attained : 167 bpm 88 % of Target 188 bpm  
 Max BP : 150/100mmHg  
 Max Workload attained : 9.5 METs ( Good Effort Tolerance )  
 Reason for Test Termination: Patient Completed Test

No significant ST segment changes noted during exercise or recovery stages.  
 No Angina / Arrhythmia / S3 / Murmur  
 Final Impression : Test is negative for inducible ischaemia.

**Dr. Krish P. Vaidya**  
 MD, PGDS  
 Associate Consultant-Cardiology  
 Reg.No.G-50510

**DR KRISH VAIDYA**  
 Reg No- 501055





# iCure Heart Care

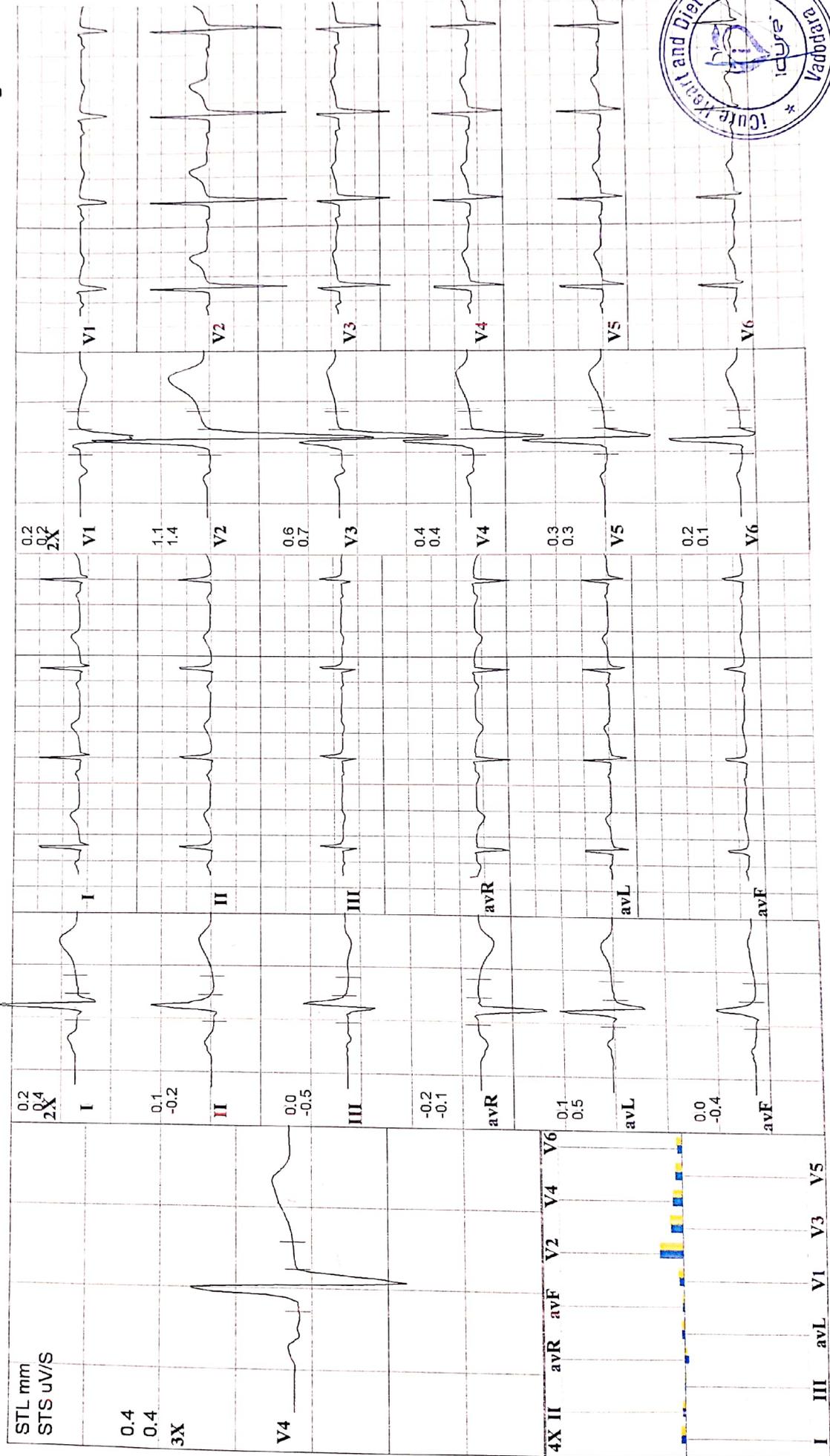
402, Epsilon Tower, Race Course Road, Vadodara

TABLE 1.10

Y 744  
 32 Yrs/M Kg / Ht- cms Ref.No.:  
 Date: 20-11-2021 Time: 10:53 AM  
 Post J: 68 mS

Speed: -- kmh Hr: 91 Target Hr: 48 % of 188 Filler: 0.1 - 100 Hz Gain: 10 mm/mV  
 Grade: -- % Mets: 1 Ex Time: -- min:sec BLC: On Sweep: 25 mm/S  
 Protocol: Bruce BP: 120/80 mmHg Curr Time: 00:13 NotchOn Median Sweep: 25 mm/S

**Linked Medians**  
**Pre Ex**  
**Standing**



# iCure Heart Care

402, Epsilon Tower, Race Course Road, Vadodara

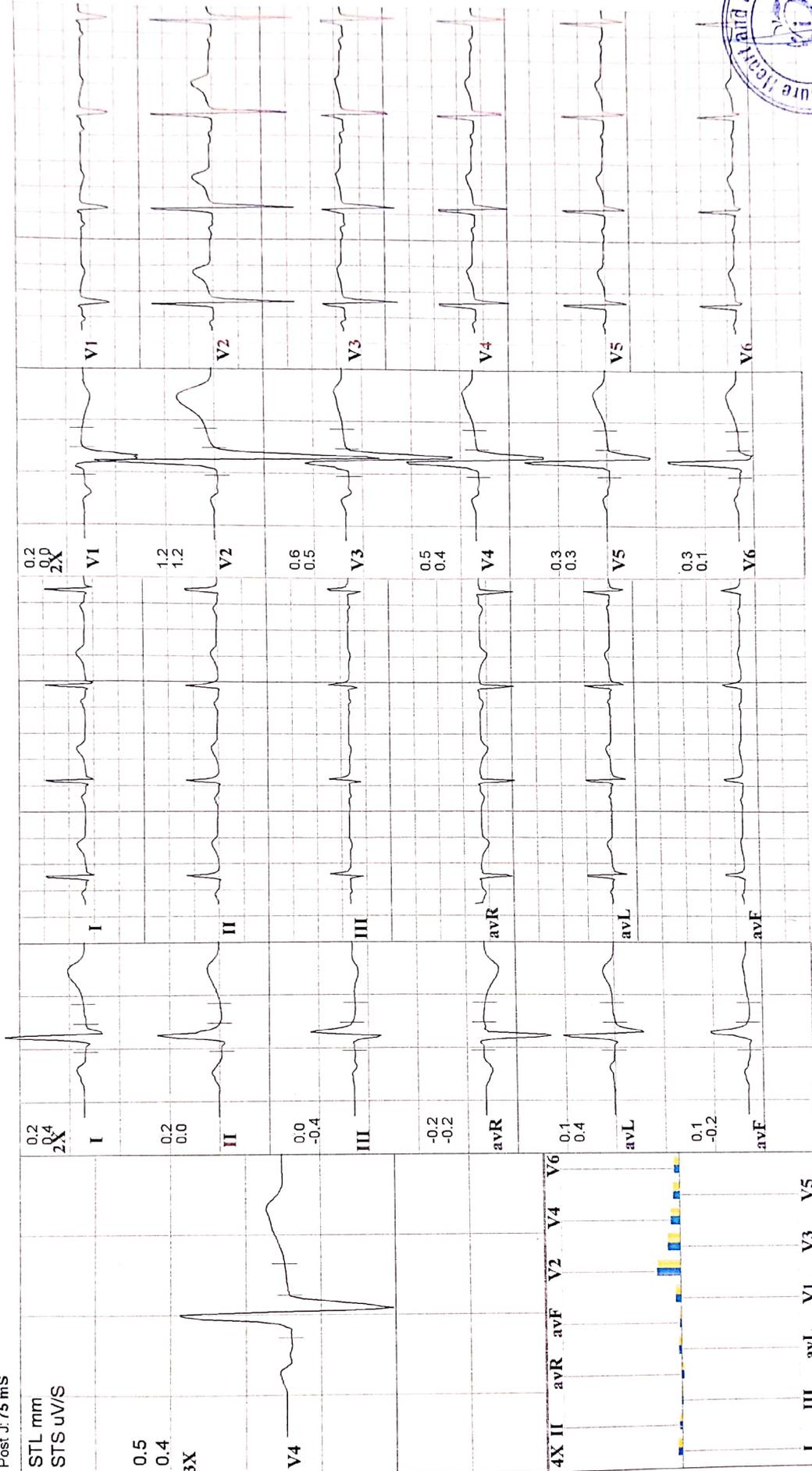


Y 744  
32 Yrs/ M  
Date: 20-11-2021 Time: 10:53 AM  
Ref.No.:  
Kg / Ht- cms

Speed: --- km/h Hr: 86  
Grade: --- % Mets: 1  
Protocol: Bruce BP: 120/80 mmHg Curr Time: 00:32

10 mm/mV  
25 mm/s  
Median Sweep 25 mm/s

Linked Medians  
Pre Ex  
Hyp Vent





# iCure Heart Care

402, Epsilon Tower, Race Course Road, Vadodara

Trust 130

Y 744  
32 Yrs/M  
Date: 20-11-2021 Time: 10:53 AM

MAHESH KUMAR  
Kg / Ht- cms  
Ref.No.:

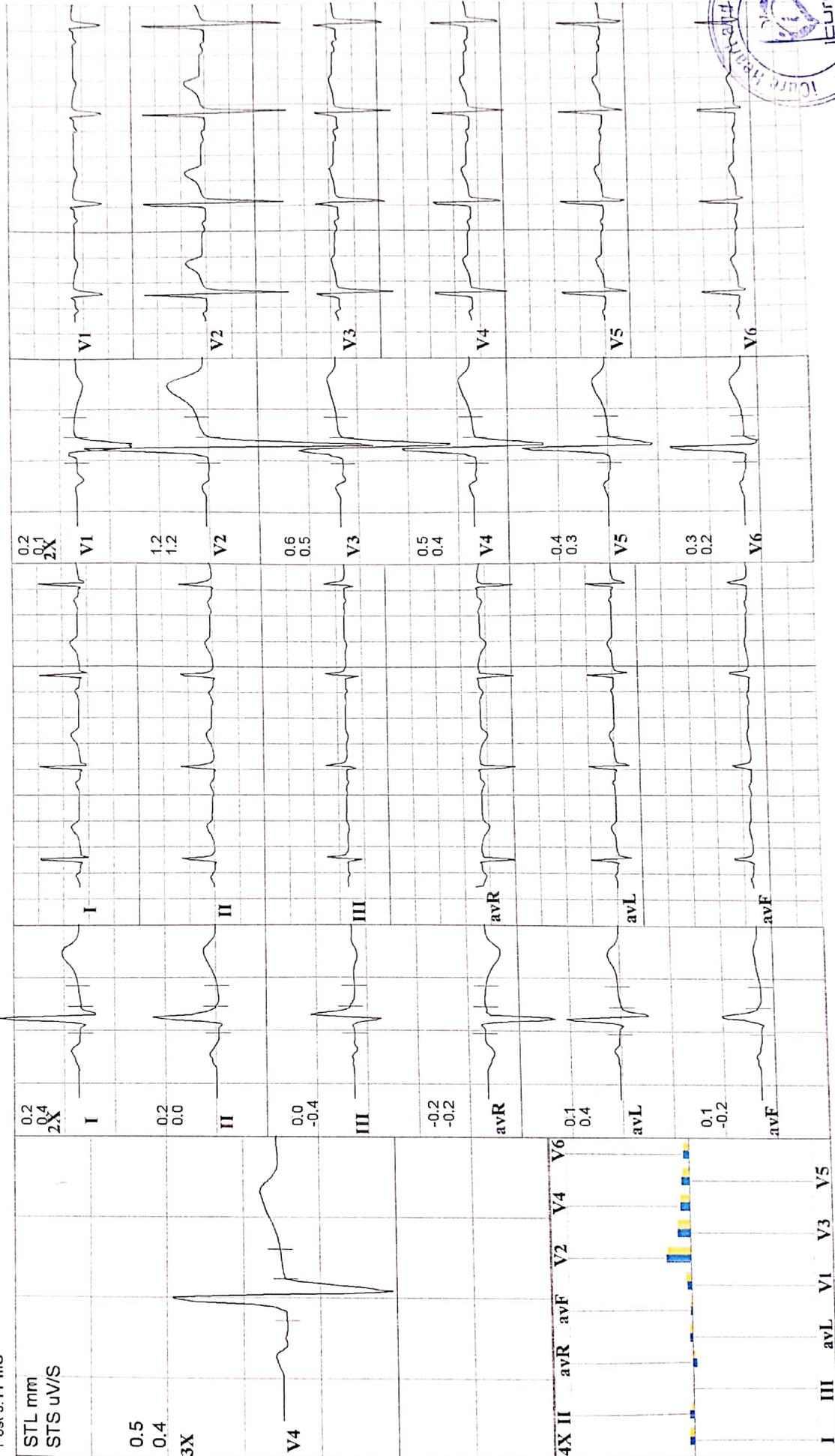
Speed: --- kmh Hr: 91  
Grade: --- % Mets: 1  
Protocol Bruce BP: 120/80 mmHg

Target Hr: 48 % of 188  
Ex Time: --- min:sec  
Curr Time: 00:39

10 mm/mV  
25 mm/S  
Median Sweep 25 mm/S

Linked Medians  
Pre Ex  
Supine

Post J: 77 mS





# iCure Heart Care

402, Epsilon Tower, Race Course Road, Vadodara

TRUST 110

Y 744  
 32 Yrs/ M  
 Date: 20-11-2021 Time: 10:53 AM  
 Post J: 75 mS

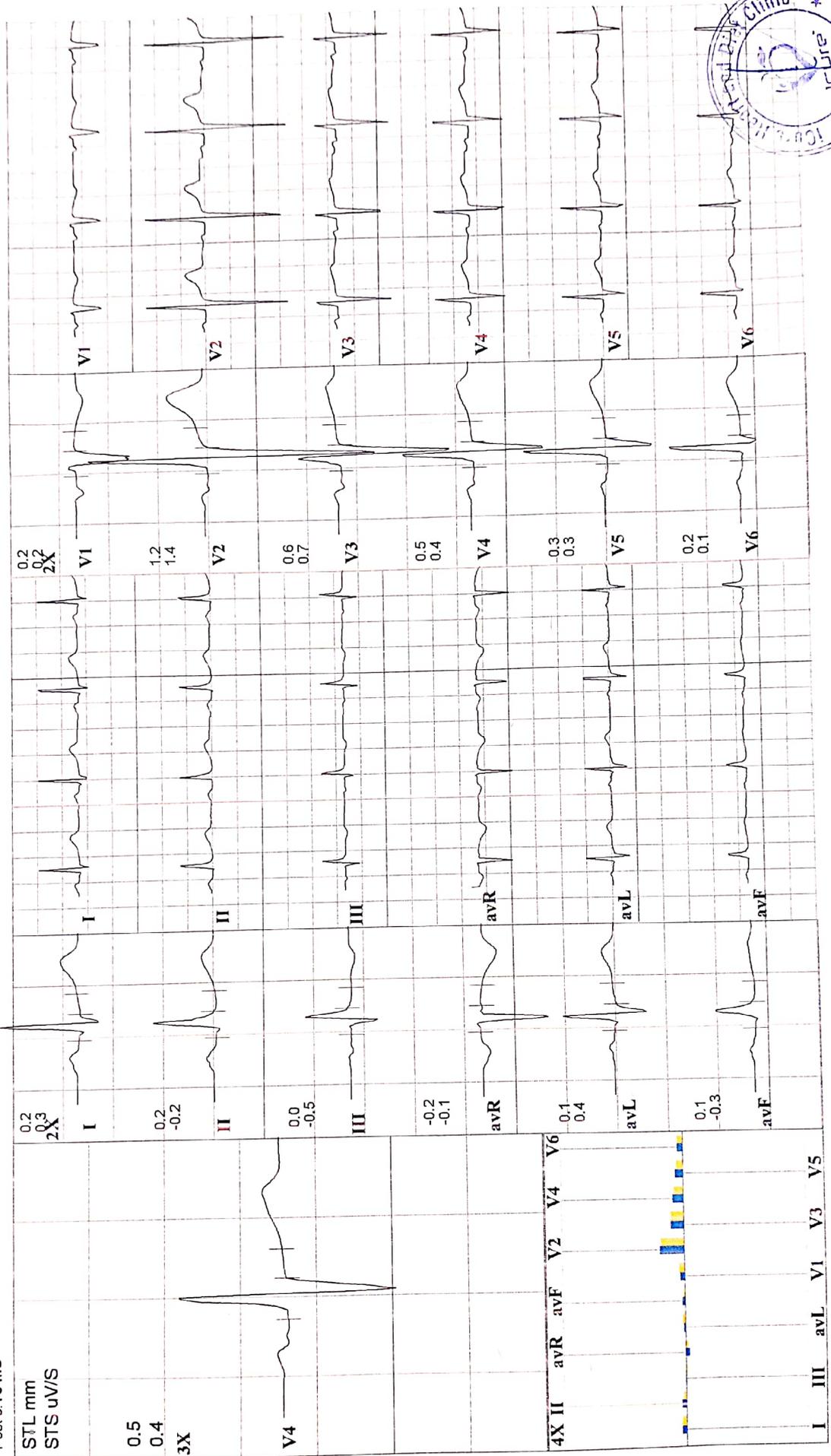
MAHESH KUMAR  
 Kg/ Ht- cms  
 Ref.No.:

Speed: -- km/h Hr: 90  
 Grade: -- % Mets: 1  
 Protocol: Bruce BP: 120/80 mmHg Curr Time: 00:08

Target Hr: 47 % of 188  
 Ex Time: -- min:sec  
 Filter: 0.1 - 100 Hz  
 BLC: On  
 NotchOn

10 mm/mV  
 25 mm/S  
 Median Sweep 25 mm/S

Linked Medians  
 Pre Ex







# iCure Heart Care

402, Epsilon Tower, Race Course Road, Vadodara



**Linked Medians**  
**S2**


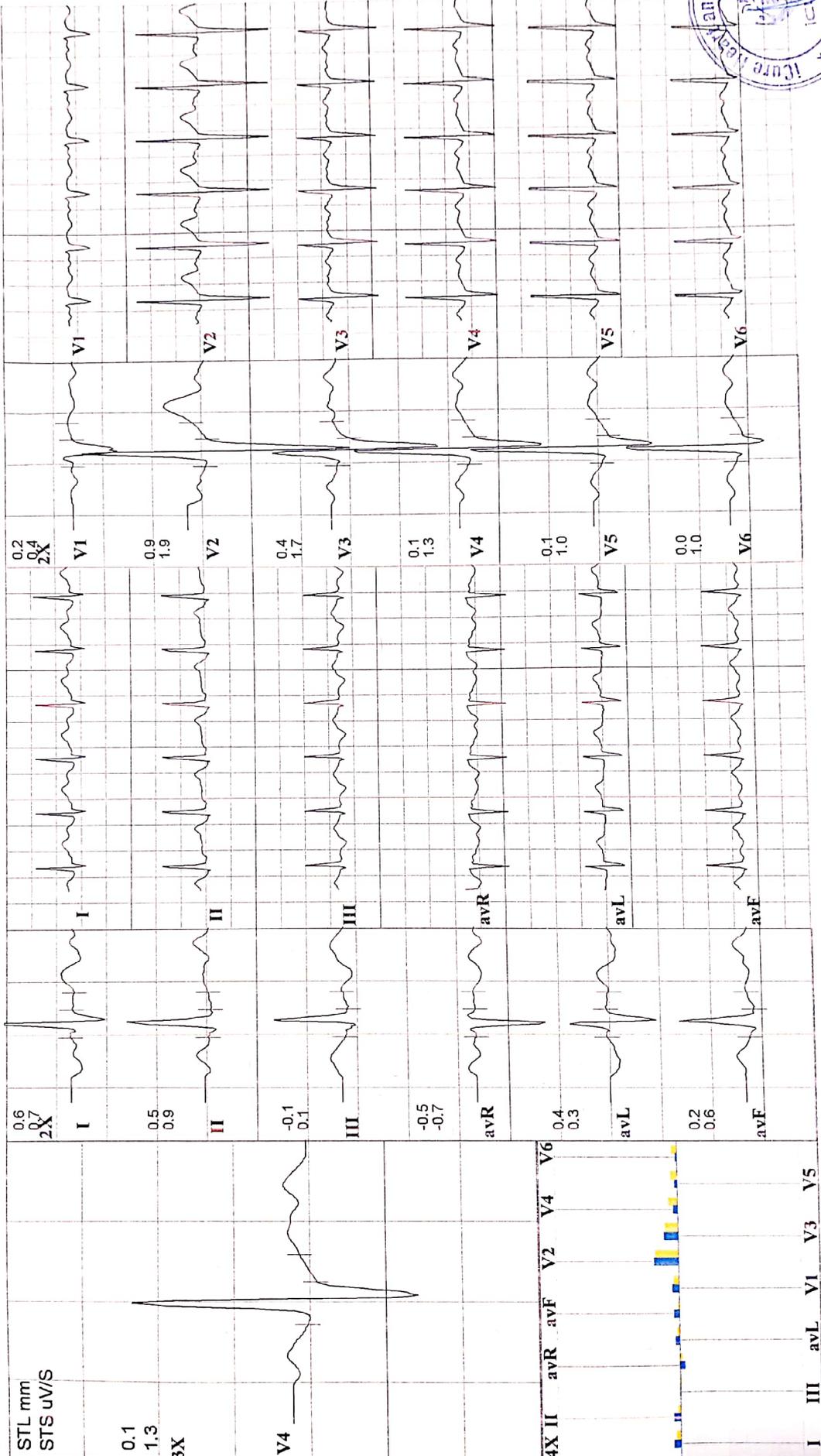
Speed: 4 kmh Hr: 145  
Grade: 12% Mets: 6.9  
Protocol: Bruce BP: 130/90 mmHg Curr Time: 06:39

Target Hr: 77% of 188  
Filler: 0.1 - 100 Hz Gain: 10 mm/mV  
Ex Time: 06:00 BLC: On Sweep: 25 mm/S  
Notch On Median Sweep: 25 mm/S

Y 744  
32 Yrs/M Kg/Ht- cms Ref.No.:  
Date 20-11-2021 Time: 10:53 AM

MAHESH KUMAR

Post J: 66 mS



# iCure Heart Care

402, Epsilon Tower, Race Course Road, Vadodara



Y 744 MAHESH KUMAR

32 Yrs/M Kg / Ht- cms Ref.No.:

Date: 20-11-2021 Time: 10:53 AM

Post J: 60 mS

Speed: 5.4 kmh Hr: 167

Grade: 14 % Mets: 9.5

Protocol: Bruce BP: 140/100 mmHg Curr Time: 08:53

Target Hr: 88 % of 188

Filter: 0.1 - 100 Hz Gain:


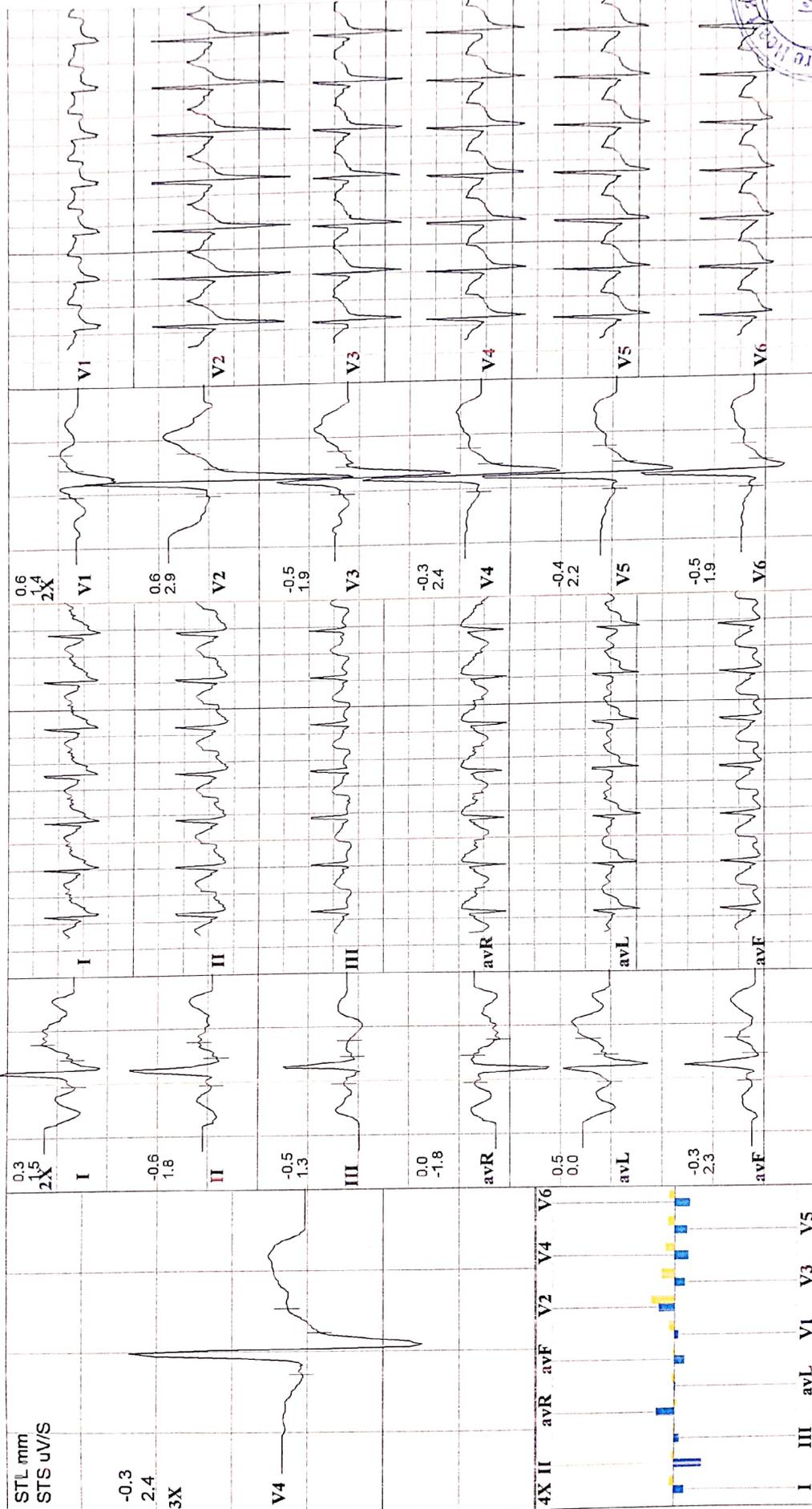
Sweep: Median Sweep 25 mm/s

10 mm/mV

25 mm/s

Linked Medians

Peak Ex



# iCure Heart Care

402, Epsilon Tower, Race Course Road, Vadodara



Y 744 MAHESH KUMAR

32 Yrs/M Kg / Ht- cms Ref.No.:

Date: 20-11-2021 Time: 10:53 AM

Speed: --- km/h Ht: 121

Grade: --- % Mets: 1

Protocol: Bruce BP: 150/100 mmHg Curr Time: 10:53

10 mm/mV

25 mm/S

Median Sweep 25 mm/S

Linked Medians

Post Ex 1

Gain:

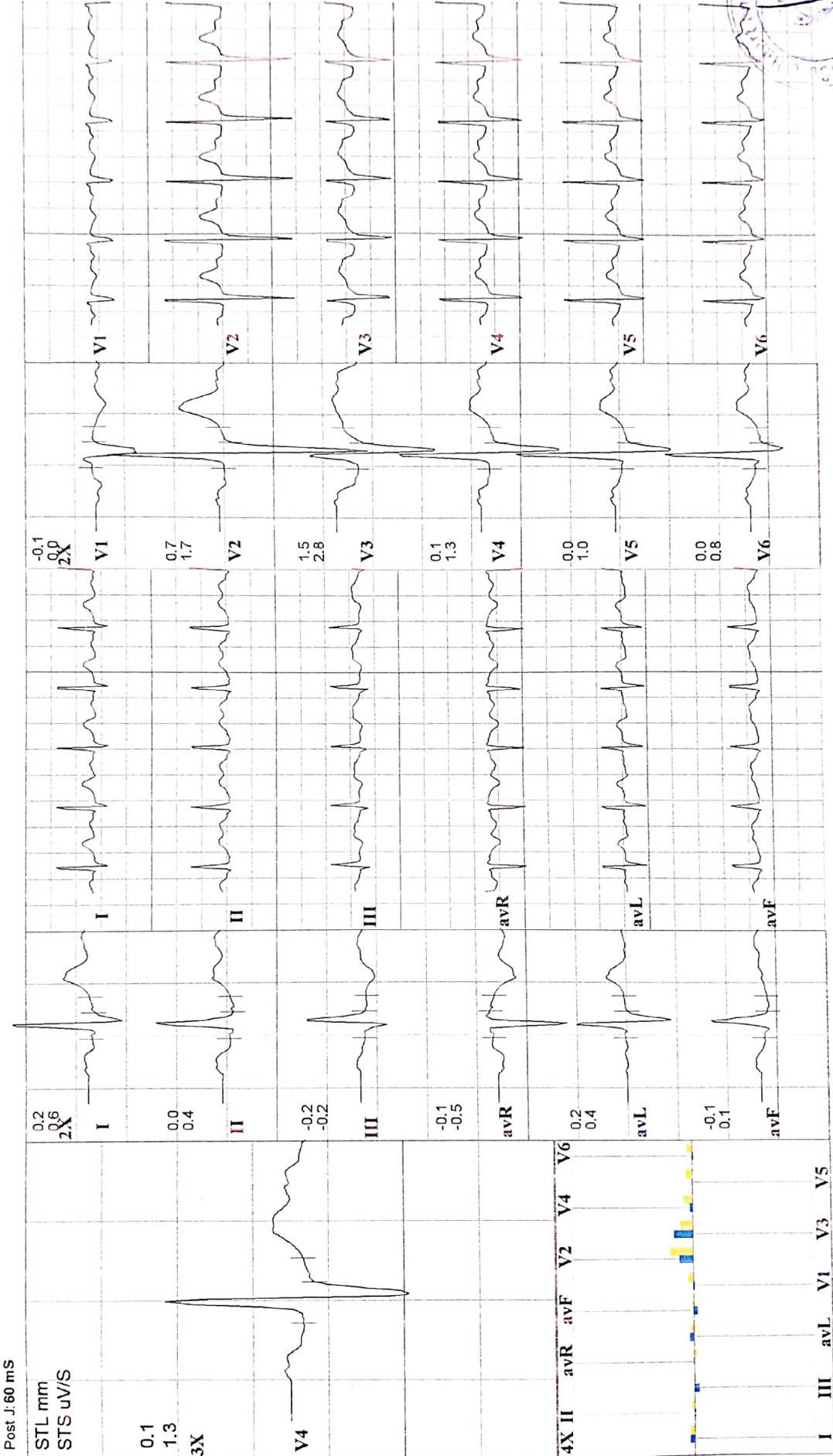
Sweep:

NotchOn

Target Hr: 64 % of 188

Filter: 0.1 - 100 Hz

BLC: On



# iCure Heart Care

402, Epsilon Tower, Race Course Road, Vadodara



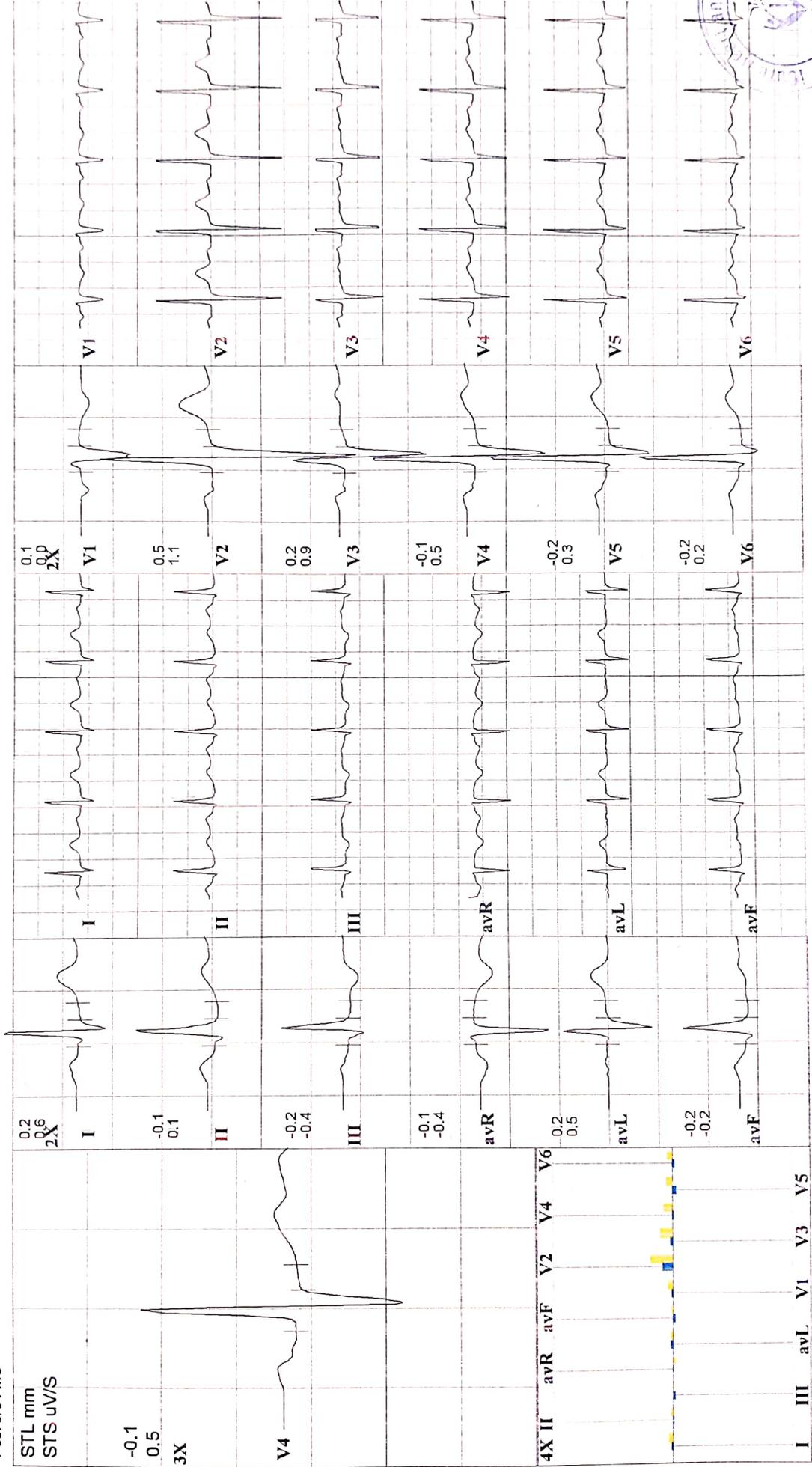
**Linked Medians**  
**Post Ex 2**

Speed: --- km/h Hr: 110  
Grade: --- % Mets: 1  
Protocol: Bruce BP: 140/90 mmHg Curr Time: 12:43

Target Hr: 58 % of 188  
Ex Time: 08:14  
Filler: 0.1 - 100 Hz  
BLC: On  
Gain: 10 mm/mV  
Sweep: 25 mm/S  
Median Sweep: 25 mm/S

Y 744  
32 Yrs/M  
Date: 20-11-2021 Time: 10:53 AM

MAHESH KUMAR  
Kg / Ht- cms  
Ref.No.:  
Post: J. 64 mS



  
**Heart & General Clinic**

iCure Heart & Diet Clinic, 402, Epsilon tower, opp Pasha bhai park, Race course, Vadodara

NAME : Mr Mahesh Kumar	AGE: 32 Y/M	DATE : 20/11/2021
------------------------	-------------	-------------------

**ULTRASOUND WHOLE ABDOMEN**  
(Screening Only)

**Liver** is normal in size and shows normal parenchymal reflectivity. No focal lesion is seen. Hepatic veins appear normal. There is no evidence of any dilated intra hepatic billiary radicals.

**Portal Vein** appears normal in diameter. **Common Bile Duct** is of normal diameter.

**Gallbladder** is distended with normal wall thickness. There is no evidence of gallstones. No evidence of peri-cholecystic fluid or probe tenderness.

**Pancreas** is normal in size and shows homogenous reflectivity. There is no evidence of any calcification or ductal dilatation.

**Spleen** is normal size and shows a homogenous echotexture. There is no evidence of any focal lesion.

**Both Kidneys** are normal in position and size. They show normal cortical reflectivity and cortico-medullary distinction. Right kidney measures 99x42mm. Left kidney measures 90x45mm. There is no evidence of renal calculi, hydronephrosis or mass seen.

**Bladder** is well distended and shows normal wall thickness. No evidence of intra-luminal mass or calculi.

**Prostate gland** is normal in size. It has smooth outlines and normal reflectivity. There is no evidence of ascites.

No evidence of any gross bowel mass seen.

No evidence of any aorto-caval or mesenteric root lymphadenopathy.

Appendix cannot be imaged. No mass or collection in right iliac fossa.

**CONCLUSION: No sonographic abnormality is seen.**



**DR. MEHUL PRAJAPATI**  
**CONSULTANT RADIOLOGIST**





# J K V LABORATORY

FF-5, Pancham Elite, Khodiyar Nagar, New V.I.P. Road, Vadodara-390 022.  
8320343731 / 9601969303M jkvlaboratory2021@gmail.com



Patient's Name : MAHESH KUMAR  
Referred by : I Cure Heart & Diet Clinic  
Date : 20/11/2021 14:41

Ref. No. : 5499  
Age : 32 Years  
Sex : Male

## HBA1C [Glycosylated Haemoglobin]

Test Name	Result	Units	Biological Reference Interval
Glycosylated Haemoglobin : (HBA1C)	5.0	%	Excellent control: 4.2-6.2 Good Control : 6.3-7.2 Fair Control : 7.3-8.2 Poor Control : >8.3
Estimated Average glucose :	96.8	mg/dl	

Comment : \*As per the new 2009 update of American Diabetes Association regarding HbA1C & Mean Blood Glucose relationship.

NOTE:  
blood glucose This test is used to monitor diabetic patients compliance with the therapeutic regimen and long term blood glucose control. It's level is proportional to both the average concentration and the life span of the red blood cells (RBC) in circulation. HbA1c values are free of day to day glucose fluctuations and are unaffected by exercise or recent food-intake.

DR K K PATEL

MD

CONSULTANT PATHOLOGIST





# J K V LABORATORY

FF-5, Pancham Elite, Khodiyar Nagar, New V.I.P. Road, Vadodara-390 022.  
8320343731 / 9601969303M jkvlaboratory2021@gmail.com



Patient's Name : MAHESH KUMAR  
Referred by : I Cure Heart & Diet Clinic  
Date : 20/11/2021 14:41

Ref. No. : 5499  
Age : 32 Years  
Sex : Male

## BIOCHEMICAL TESTS

Test Name	Result	Units	Biological Reference Interval
Uric Acid :	5.68	mg/dl	3.4 - 7.0

**DR K K PATEL**  
MD  
CONSULTANT PATHOLOGIST







# J K V LABORATORY

FF-5, Pancham Elite, Khediyar Nagar, New V.I.P. Road, Vadodara-390 022.  
8320343731 / 9601969303M jkvlaboratory2021@gmail.com



Patient's Name : **MAHESH KUMAR**  
Referred by : I Cure Heart & Diet Clinic  
Date : 20/11/2021 14:41

Ref. No. : 5499  
Age : 32 Years  
Sex : Male

## THYROID FUNCTION TEST

Test Name	Result	Units	Biological Reference Interval
Serum T3 :	1.07	ng/ml	[0.60 - 1.81]
Serum T4 :	6.48	µg/dl	[4.50 - 10.90]
Serum TSH : (CHEMILUMINESCENCE)	3.59	µIU/ml	[0.55 - 4.78]

Thyroid stimulating hormone (TSH) is synthesized and secreted by the anterior pituitary in response to a negative feedback mechanism involving concentrations of FT3 (free T3) and FT4 (free T4). Additionally, the hypothalamic tripeptide, thyrotropin-releasing hormone (TRH), directly stimulates TSH production. TSH

stimulates thyroid cell production and hypertrophy, also stimulate the thyroid gland to synthesize and secrete T3 and T4.

Quantification of TSH is significant to

differentiate primary (thyroid) from secondary (pituitary) and tertiary (hypothalamus) hypothyroidism. In primary hypothyroidism, TSH levels are significantly

elevated, while in secondary and tertiary hypothyroidism, TSH levels are low.

TSH levels During Pregnancy :

- First Trimester : 0.1 to 2.5 µIU/mL
- Second Trimester : 0.2 to 3.0 µIU/mL
- Third trimester : 0.3 to 3.0 µIU/mL

Reference : Carl A.Burtis,Edward R.Ashwood,David E.Bruns. Tietz Textbook of Clinical Chemistry and Molecular Diagnostics. 5th Edition. Philadelphia: WB Saunders,2012:2170

**DR K K PATEL**

MD-

**CONSULTANT PATHOLOGIST**





# J K V LABORATORY

FF-5, Pancham Elite, Khodiyar Nagar, New V.I.P. Road, Vadodara-390 022.  
8320343731 / 9601969303M jkvlaboratory2021@gmail.com



Patient's Name : MAHESH KUMAR  
Referred by : I Cure Heart & Diet Clinic  
Date : 20/11/2021 14:41

Ref. No. : 5499  
Age : 32 Years  
Sex : Male


## RENAL FUNCTION TEST

Test Name	Result	Units	Biological Reference Interval
Blood Urea :	34.8	mg/dl	[12.6 to 42.6]
Blood Urea Nitrogen :	16.2	mg/dl	[8 to 23]
Serum Creatinine :	0.97	mg/dl	[Male : 0.6 to 1.1] [Female : 0.5 to 0.9]

**DR K K PATEL**

MD

CONSULTANT PATHOLOGIST





# J K V LABORATORY

FF-5, Pancham Elite, Khodiyar Nagar, New V.I.P. Road, Vadodara-390 022.  
8320343731 / 9601969303M jkvlaboratory2021@gmail.com



Patient's Name : MAHESH KUMAR Ref. No. : 5499  
Referred by : I Cure Heart & Diet Clinic Age : 32 Years  
Date : 20/11/2021 14:41 Sex : Male

## LIVER FUNCTION TEST

Test Name	Result	Units	Biological Reference Interval
S.G.P.T. (ALT) :	36.9	U/L	30- 65
S.G.O.T. (AST) :	30.5	IU/L	[Female: 0 - 31] [Male: 0 - 35]
S. Alkaline Phosphatase :	69	IU/L	[upto 15 yrs Female 50-162] [>20 yrs Female 42 - 141] [>20 yrs Male 53 - 119]
S. Bilirubin (Total) :	1.12	mg/dl	[0.1 to 1.2]
S. Bilirubin (Direct) :	0.35	mg/dl	[0.0 to 0.3]
S. Bilirubin (Indirect) :	0.77	mg/dl	[0.0 to 0.9]
S. Proteins: (Total) :	8.12	gm/dl	[6.6 to 8.8]
S. Albumin :	4.34	gm/dl	[3.5 to 5.2]
S. Globulin :	<u>3.78</u>	gm/dl	[2.5 to 3.0]
A/G Ratio :	1.1		
G.G.T. : (Gamma-Glutamyl Transferase)	68.7	IU/L	[8 to 78]

**DR K K PATEL**

MD

CONSULTANT PATHOLOGIST





# JKV LABORATORY

FF-5, Pancham Elite, Khodiyar Nagar, New V.I.P. Road, Vadodara-390 022.  
8320343731 / 9601969303M jkvlaboratory2021@gmail.com



Patient's Name : **MAHESH KUMAR**  
Referred by : I Cure Heart & Diet Clinic  
Date : 20/11/2021 14:41

Ref. No. : 5499  
Age : 32 Years  
Sex : Male

## LIPID PROFILE

Test Name	Result	Units	Biological Reference Interval
Cholesterol :	172.6	mg/dl	Desirable level/low risk : < 200 Borderline level/moderate risk : 200-250 Elevated level/ high risk : > 250
Triglyceride :	142.6	mg/dl	Normal : <150 Borderline high : 150-200 High : > 200
HDL Cholesterol :	59.8	mg/dl	Desirable level/low risk : >60 Borderline level/moderate risk : 35-60 Elevated level/ high risk : <35
LDL Cholesterol :	84.28	mg/dl	Desirable level/low risk : <130 Borderline level/moderate risk : 130-159 Elevated level/ high risk : >159
VLDL :	28.52	mg/dl	Upto 34
Chol./HDL Ratio :	2.9		
LDL/HDL Ratio :	1.4		Desirable level/low risk : 0.5-3.0 Borderline level/moderate risk : 3.0-6.0 Elevated level/ high risk : >6.0
Total Lipids :	687.8	mg/dl	400 - 1000

**DR K K PATEL**

**MD**

**CONSULTANT PATHOLOGIST**





# J K V LABORATORY

FF-5, Pancham Elite, Khodiyar Nagar, New V.I.P. Road, Vadodara-390 022.  
8320343731 / 9601969303M jkvlaboratory2021@gmail.com



Patient's Name : MAHESH KUMAR  
Referred by : I Cure Heart & Diet Clinic  
Date : 20/11/2021 14:41

Ref. No. : 5499  
Age : 32 Years  
Sex : Male

## HEMOGRAM

Test Name	Result	Units	Biological Reference Interval
Hemoglobin :	12.0	g/dl	[13.0-18.0]
Total RBC Count :	6.61	mill/cmm	[4.7-6.0]
<b><u>Blood Indices</u></b>			
P.C.V :	41.6	%	[42-52]
M.C.V. :	<b>62.93</b>	femtolitre	[78-100]
M.C.H. :	<b>18.15</b>	pg	[27-31]
M.C.H.C. :	<b>28.8</b>	g/dl	[32-36]
R.D.W. :	15.7	%	[11.5-14.0]
Total WBC Count :	9100	/cmm	[4000-10000]
Platelet Count :	376000	/cmm	150000-450000
<b><u>Differential WBC Count</u></b>			
Polymorphs :	63	%	[60 - 70]
Lymphocytes :	30	%	[20 - 40 ]
Eosinophils :	03	%	[1 - 4 ]
Monocytes :	04	%	[2 - 6 ]
Basophils :	00	%	[0 - 1 ]
MPV :	10.0		
PDW-CV :	15.3		
PDW-SD :	13.3		
PCT :	0.37		
P-LCR :	29.6		
<b><u>Erythrocyte Sedimentation Rate</u></b> [Modified Westergren]			
After 1 hour :	06	mm	[M: 1 - 7 / F: 3 - 12]



**DR K K PATEL**

MD

CONSULTANT PATHOLOGIST



# JKV LABORATORY

Time : 7 a.m. to 9.00 p.m. • Emergency 24 Hrs.

An iso 9001:2015 certified

Name : MAHESH KUMAR  
Ref By : ICURE HEART & DIET CLINIC

Age/Sex : 32 Yrs./M  
Date : 20/11/2021  
Report ID. : 4

## HAEMOGRAM PROFILE

TEST	RESULT
Blood Group	: "A"
Rh Factor (Anti D)	: "POSITIVE"

## BIOCHEMISTRY

### FASTING (FBS)

Blood Glucose	: 76.0	mg/dL	70 - 110 mg/dL
Urine Glucose	: NIL		

### POST-PRANDIAL

Blood Glucose	: 82.0	mg/dL	80 - 140 mg/dL
Urine Glucose	: NIL		

Done By Fully Auto Analyzer MIURA, A-1004

## EXAMINATION OF URINE

Sample : FASTING  
**PHYSICAL EXAMINATION**

Quantity	: 10	ml
Colour	: PALE YELLOW	
Transparency	: CLEAR	
Specific Gravim	: 1.030	
Reaction	: ACIDIC	
Deposits	: ABSENT	

### CHEMICAL EXAMINATION


Albumin	: NIL
Sugar	: NIL
Acetone	: ABSENT
Bile Salts	: ABSENT
Bile Pigments	: ABSENT
Urobilinogen	: NORMAL : ~ < 1.0 mg/dL
Occult Blood	: ABSENT
Nitrate	: ABSENT

### MICROSCOPIC EXAMINATION

Pus Cells	: 0-1 / hpf
RBC	: NIL
Epithelial Cell	: NIL
Crystals	: NIL
Amorphous Phosp	: NIL
Cast	: NIL

END OF REPORT

Dr. K. K. Patel  
M. D. Pathologist



DR KRISH VAIDYA  
MD, PGDCC  
G-50510

FF-5, Panoram Elite, Khodiyar Nagar,  
New V.I.P. Road, Vadodara-390 022.

Mob. : 9601969303 / 8320343731 • jkvlaboratory2021@gmail.com

Free Home Service

  
**Heart & General Clinic**

~~iCure Heart & Diet Clinic, 402, Epsilon tower, opp Pasha-bhai park, Race course, Vadodara~~

Patient ID		Patient Name	MAHESH KUMAR
Age	32	Date	22-11-2021
Gender	MALE	Ref Doctor	ICURE HEART & DIET CLINIC

**X RAY- CHEST PA VIEW.**

BOTH LUNG FIELDS APPEAR CLEAR.

NO CONSOLIDATION OR MASS LESION IS SEEN.

BOTH CP ANGLES ARE CLEAR.

CARDIAC SIZE APPEARS WITHIN NORMAL LIMIT.

TRACHEA IS CENTRAL IN POSITION.

MEDIASTINAL SHADOW IS NORMAL.

BOTH DOMES OF DIAPHRAGM ARE NORMAL.

BONY THORAX UNDER VISION APPEARS NORMAL.

**IMPRESSIONS : NO SIGNIFICANT ABNORMALITY DETECTED**



**Dr. Heny Viral Gandhi DMRE**  
Consultant Radiologist

