



ભારત સરકાર

Government of India

દેખાવેન કેવળાબાઈ માળી

Demaben Kevalabhai Mali

જન્મ તારીખ / DOB : 01/06/1987

સ્ત્રી / Female

3403 0298 0179




અધિકાર - સામાજિક માણસનો અધિકાર

OPD-4



 GPS Map Camera



Ahmedabad, Gujarat, India

Nr. Sola Overbidge, Science City Rd, Sola,
Ahmedabad, Gujarat 380060, India

Lat N 23° 4' 14.4516"

Long E 72° 31' 17.1408"

30/05/22 09:18 AM

PHYSICIAN CONSULTATION

DATE:- 30/05/22..

NAME:- Demaben K mali

DOB: AGE:- 35 SEX:- F

HEIGHT:- 154 cm

WEIGHT:- 59 Kg

BMI:- 25

BP READING:- 120/80 mmHg

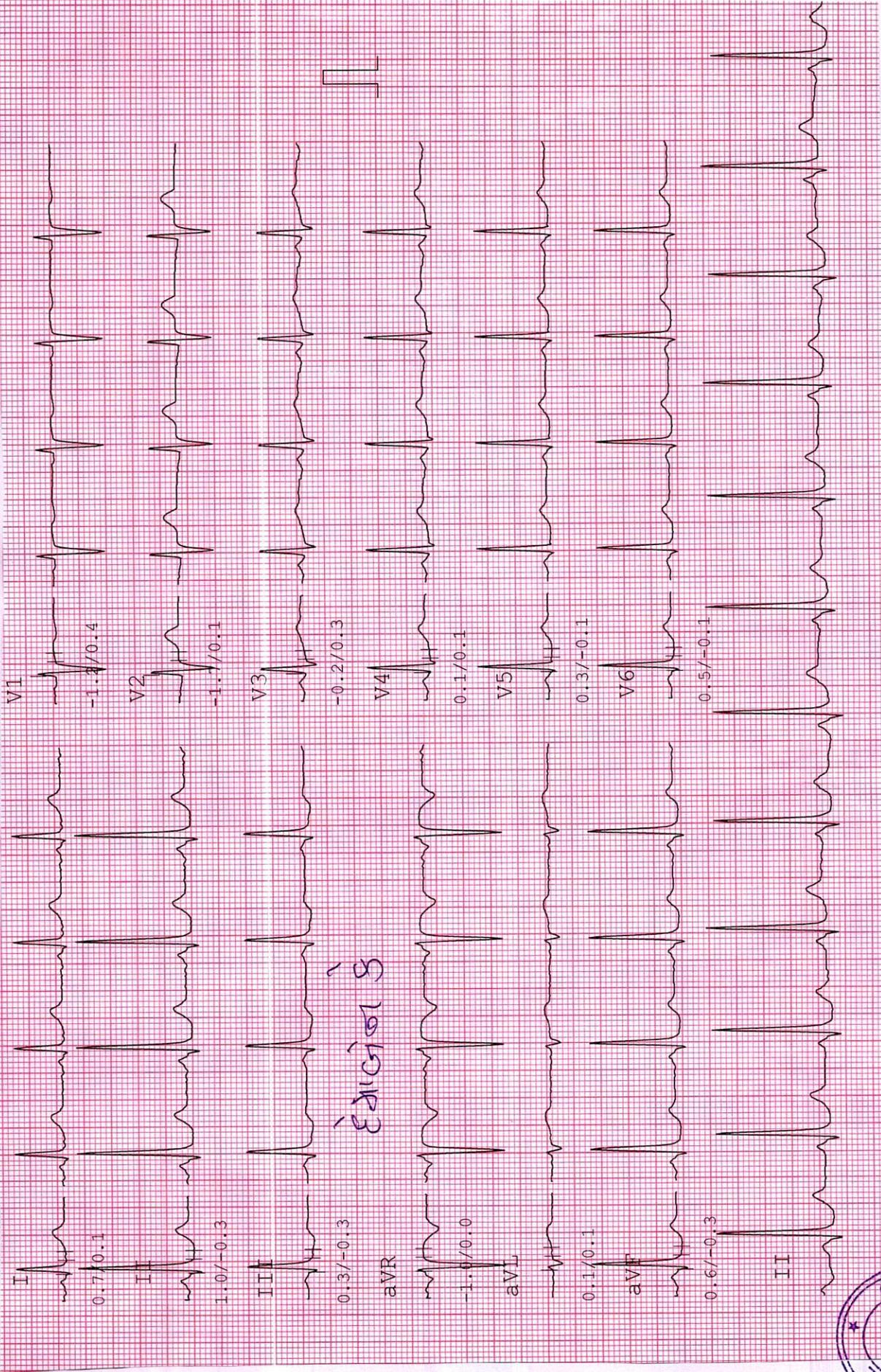
Heart Rate:- 78/min

Eye Exam :- Normal

Ear Exam :- Normal


Dr. Himanshu Parmar
M.D. (Medicine)
Reg. No. G-16373





Dr. Himanshu Parmar
M.D. (Medicine)
Reg. No. G-16373

Handwritten signature

N-St

Pts Name	DEMABEN K MALI
Date	30-05-2022
Age	35 Yr/Female
Ref Doctor	BOB

USG ABDOMEN AND PELVIS

Liver: appears normal in size and shows normal echotexture. No evidence of focal mass lesion seen. Portal vein and CBD appears normal. No evidence of IHBRD.

Gall bladder: well distended and appears normal.

Spleen: appears normal in size and normal in echotexture.

Pancreas: appears normal in size and echotexture.

Both Kidneys: Both kidney appears normal in size, shape and echotexture. No evidence of calculus or hydronephrosis on both side. CMD appears maintained. RK: 8.5x 4.0 cm LK: 8.7 x 4.2 cm.

Urinary bladder: well distended and appears normal.

No evidence of ascites.

IMPRESSION:

- No significant abnormality detected.

Dr. A. P. Patel

Radiologist



Pts Name	Demaben k mali
Date	30/05/2022
Age	35Yr/FEMALE
Ref By	BOB

X-Ray Chest pa view

Lungs appear normal.

Heart size and mediastinal shadow appears normal.

Both CP angles appear normal.

Domes of diaphragm and bony thorax appears normal.



Dr. A. P. Patel

Radiologist

Computerised Stress Test Report

NAME: DEMABEN K MALLI
AGE/GENDER: 35 yrs/FEMALE

ID: 340
HEIGHT: 154 cm.

Summary report
WEIGHT: 59 Kg.

PROTOCOL: Bruce
DATE/TIME: 30-05-2022 10:19

REF. BY: BOB
SMOKER: Non Smoker

Test Results

Protocol	: Bruce	Max Work Load	: 10.61	EMI	: 25
Target HR	: 185(157)bpm	Exer. Time	: 9:30min	Max RPP(1000)	: 18.626
Maximum HR	: 139(75 %) bpm	Recov. Time	: 6:24min	Max BP	: 134/98 mmHg

Reason for termination :
Fatigue

Indication :
To assess the exercise tolerance capacity

HR Response to Exercise :
Normal appropriate response

BP Response to Exercise :
Resting normal BP - normal response

Overall Impression :
Normal stress test

Comment :
TEST NEGATIVE FOR EXERCISE INDUCIBLE ISCHEMIA

Resting ECG :
Normal

Chest Pain :
None

ST Changes :
None

Arrhythmias :
None

History : NONE

Medication :
NONE

डिमाबेन डी



Dr. Himanshu Parmar
M.D. (Medicine)
Reg. No. G-16373

Computerised Stress Test Report

NAME : DEMABEN K MALI
AGE/GENDER : 35 YRS/FEMALE

ID : 340
HEIGHT : 154 cm.

Summary report
WEIGHT : 59 Kg.

PROTOCOL : Bruce
DATE/TIME : 30-05-2022 10:19

REF. BY : BOB
SMOKER : Non Smoker

Stage	Time Min:Sec	HR bpm	BP mmHg	Speed (mph) /g rate (%)	Load METS	RPP 1000	II	V2	V5
Supine	00:24	77	120/80	0.00/0.0	1.0	9.24	1.0/-0.3	-1.7/0.1	0.3/-0.1
Standing	00:36	72	120/80	0.00/0.0	1.0	8.64	0.8/-0.1	-1.2/0.1	0.2/0.0
HyperV	00:24	72	120/80	0.00/0.0	1.0	8.64	1.0/0.0	-1.5/0.0	0.4/0.1
Exer : 1/7	03:00	96	126/84	1.70/10.0	4.5	12.096	0.3/-0.3	-1.2/0.4	0.6/0.0
Exer : 2/7	03:00	106	130/86	2.50/12.0	7.0	13.78	0.2/0.4	-1.7/0.3	-0.1/0.1
Exer : 3/7	03:00	128	134/88	3.40/14.0	10.1	17.152	-0.1/0.8	-1.4/0.4	-0.6/0.8
Exer : 4/7	00:30	133	134/88	4.20/16.0	10.6	17.822	0.1/0.9	-0.6/0.8	-0.2/1.2
Peak	09:30	139	134/88	4.20/16.0	10.6	18.626	0.1/1.1	-0.7/0.5	-0.3/1.1
Recovery	01:00	88	134/88	0.00/0.0	1.0	11.792	0.8/0.9	-1.0/0.4	0.2/0.5
Recovery	02:00	77	134/88	0.00/0.0	1.0	10.318	0.4/0.4	-1.2/0.7	0.0/0.1
Recovery	03:00	73	128/86	0.00/0.0	1.0	9.344	0.1/0.1	-0.7/0.7	0.0/0.1
Recovery	04:00	71	128/86	0.00/0.0	1.0	9.088	0.4/0.1	-0.7/0.4	-0.2/0.0
Recovery	05:00	73	122/84	0.00/0.0	1.0	8.906	0.4/0.0	-0.4/0.7	-0.1/0.0
Recovery	06:00	65	120/80	0.00/0.0	1.0	7.8	0.4/0.1	-0.6/0.3	0.0/0.0
Recovery	06:24	66	120/80	0.00/0.0	1.0	7.92	0.5/0.1	-0.6/0.3	0.0/0.1

S
S

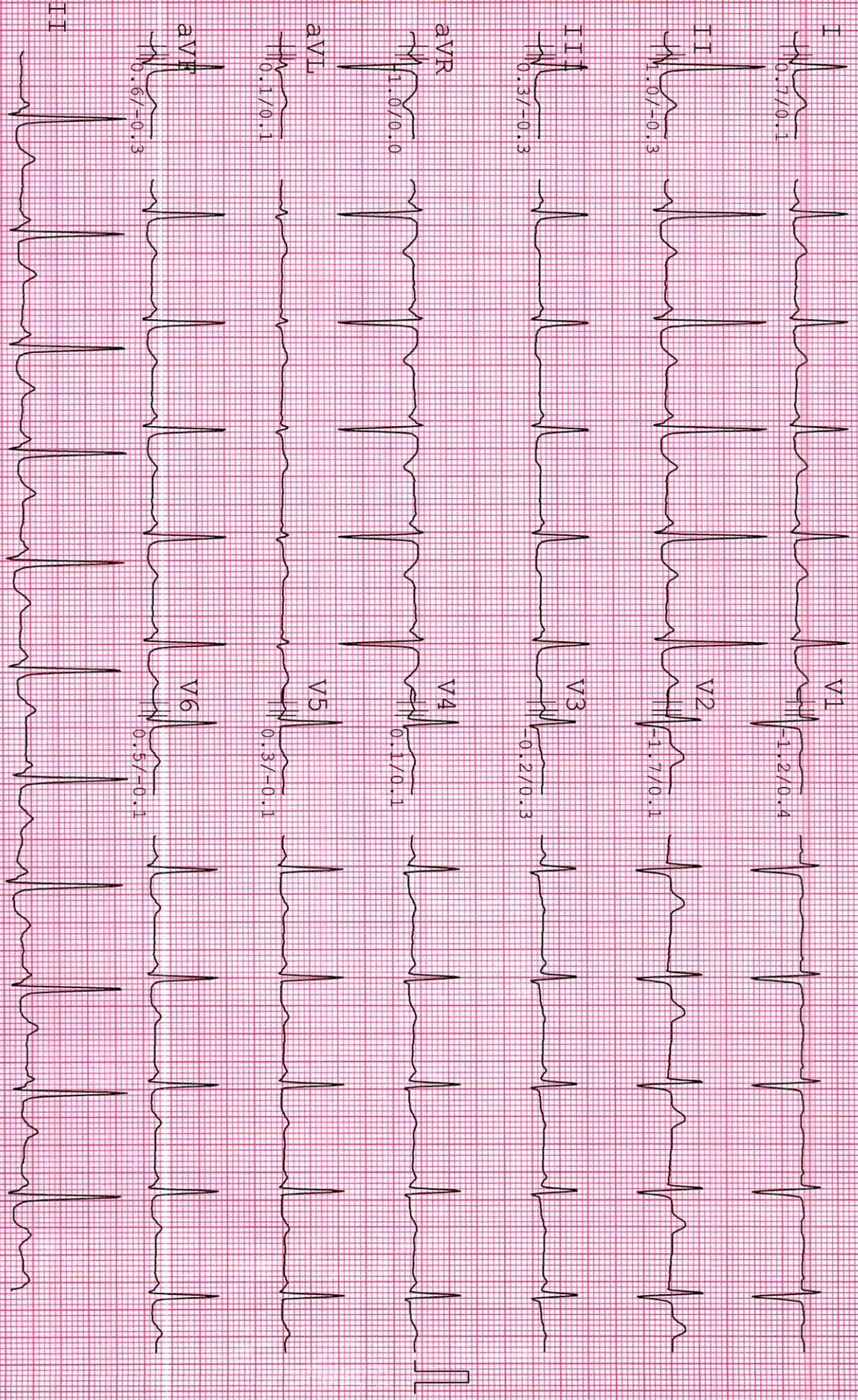
NAME : DEMABEN K MALI
AGE/GENDER : 35 yrs/FEMALE
DATE/TIME : 30-05-2022 10:19

ID: 340
BP: 120/80mmHg
HR: 76bpm

PROTOCOL : Bruce
STAGE : Supine
STAGE TIME : 00:24

Linked Median Report
SPEED/GRADE : 0.00/0.0
POST J at 80 msec

GAIN: 1X
STL in mm
STS in mm/sec



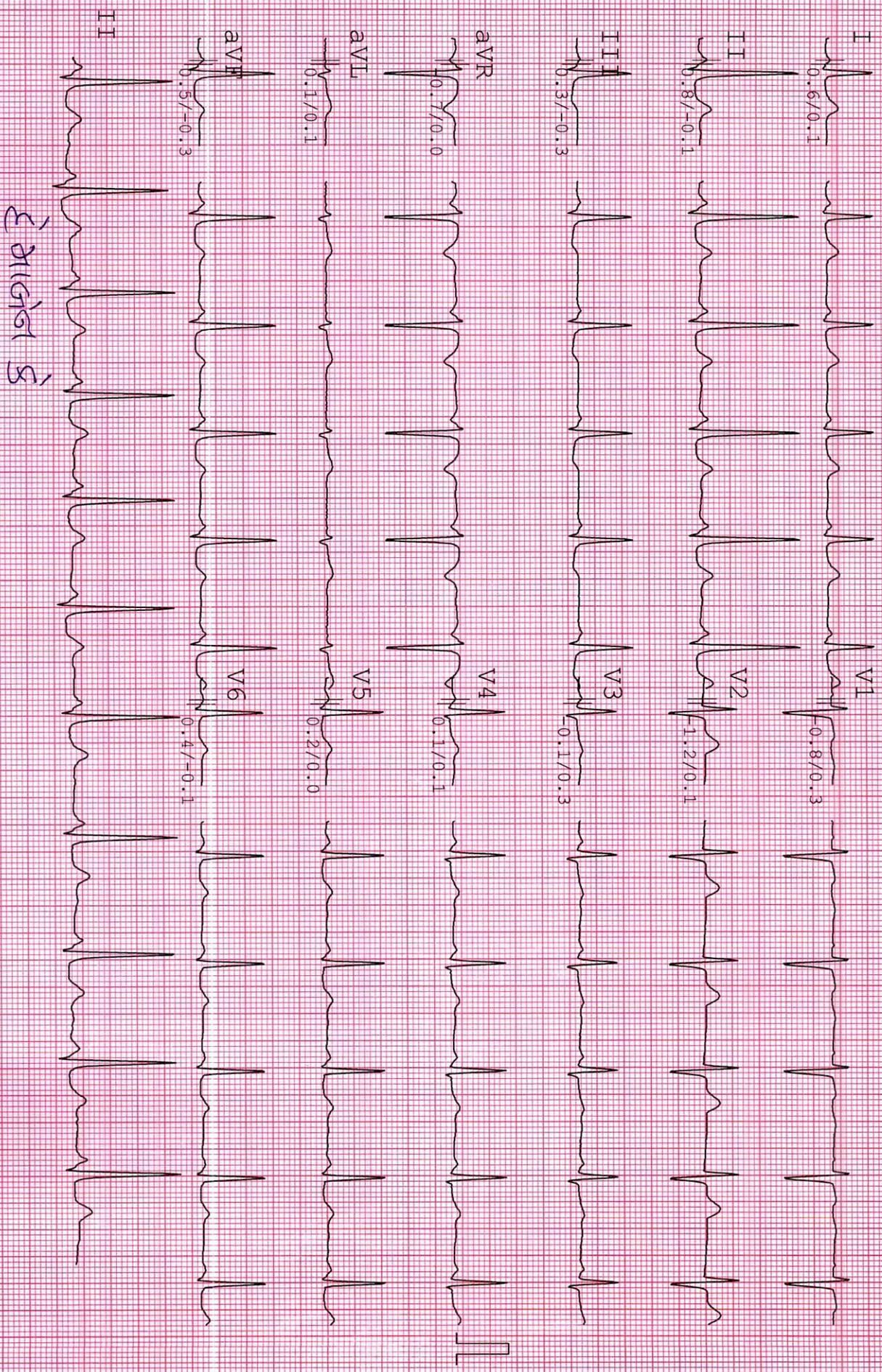
NAME : DEMABEN K MALI
AGE/GENDER: 35 yrs/FEMALE
DATE/TIME : 30-05-2022 10:19

ID: 340
BP: 120/80mmHg
HR: 74bpm

PROTOCOL : Bruce
STAGE : Standing
STAGE TIME : 00:36

Linked Median Report
SPEED/GRADE : 0.00/0.0
POST J at 80 msec

GAIN: 1X
STL in mm
STS in mm/sec



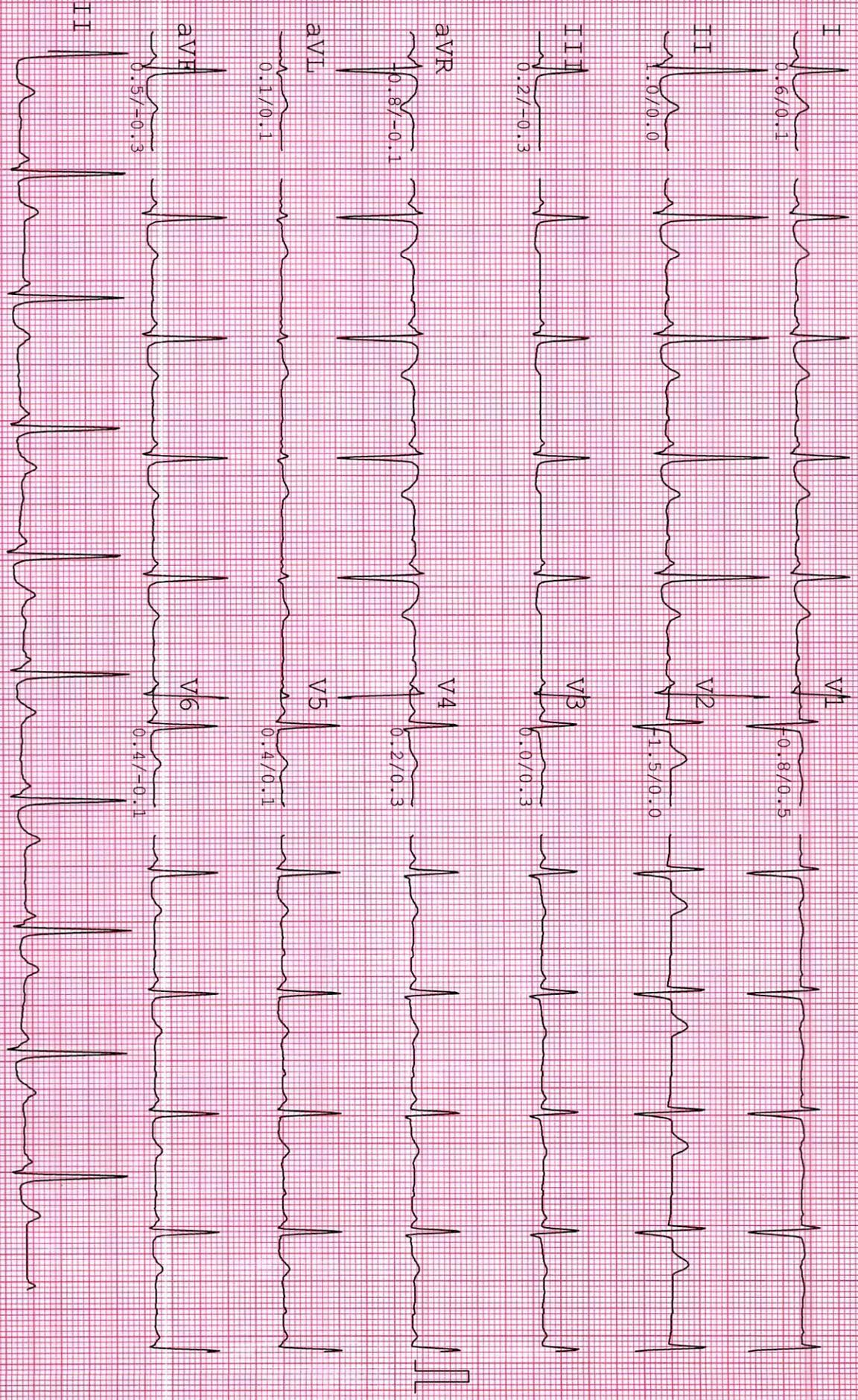
NAME : DEMABEN K MALI
AGE/GENDER : 35 yrs/FEMALE
DATE/TIME : 30-05-2022 10:19

ID: 340
BP: 120/80mmHg
HR: 68bpm

PROTOCOL : Bruce
STAGE : Hypertv
STAGE TIME : 00:24

Linked Median Report
SPEED/GRADE : 0.00/0.0
POST J at 80 msec

GAIN: 1X
STL in mm
STS in mm/sec



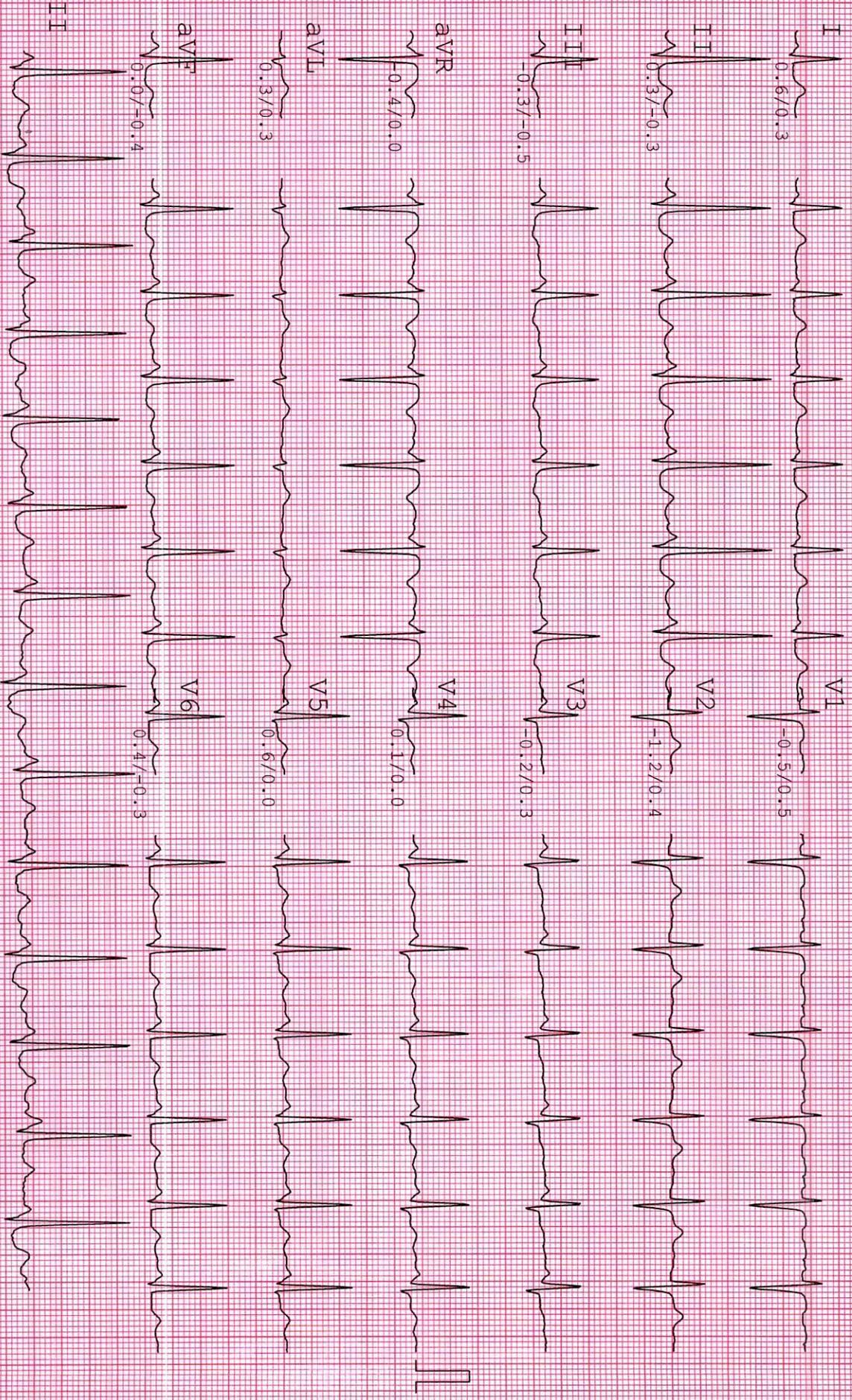
NAME : DEMABEN K MALI
AGE/GENDER : 35 yrs/FEMALE
DATE/TIME : 30-05-2022 10:19

ID : 340
BP : 126/84mmHg
HR : 95bpm

PROTOCOL : Bruce
STAGE : Exer : 1/7
STAGE TIME : 03:00

Linked Median Report
SPEED/GRADE : 1.70/10.0
POST J at 80 msec

GAIN : 1X
STL in mm
STS in mm/sec



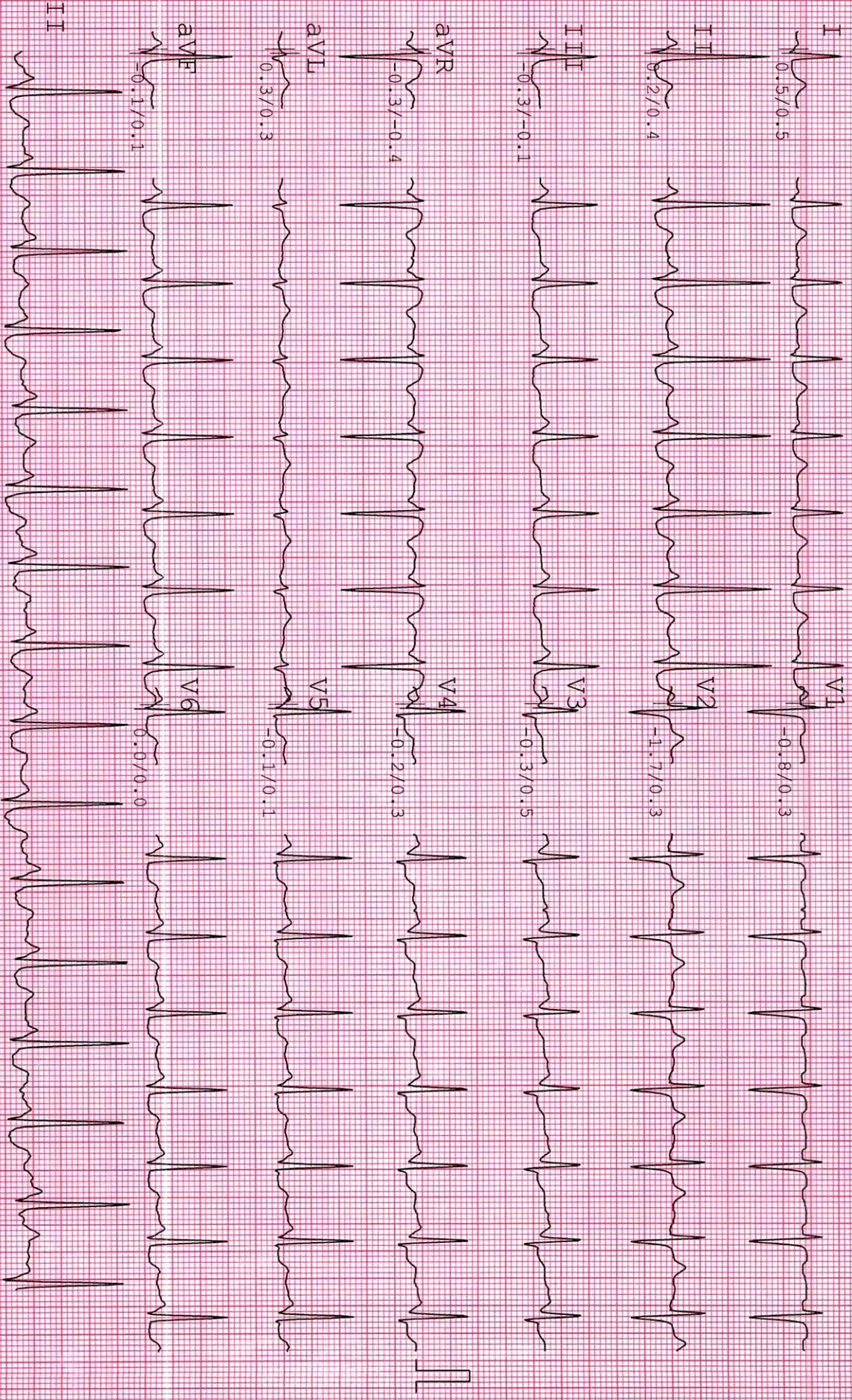
NAME : DEMABEN K MALI
AGE/GENDER : 35 yrs/FEMALE
DATE/TIME : 30-05-2022 10:19

ID : 340
BP : 130/86mmHg
HR : 106bpm

PROTOCOL : Bruce
STAGE : Exer : 2/7
STAGE TIME : 03:00

Linked Median Report
SPEED/GRADE : 2.50/12.0
POST J at 80 msec

GAIN : 1X
STI in mm
STS in mm/sec



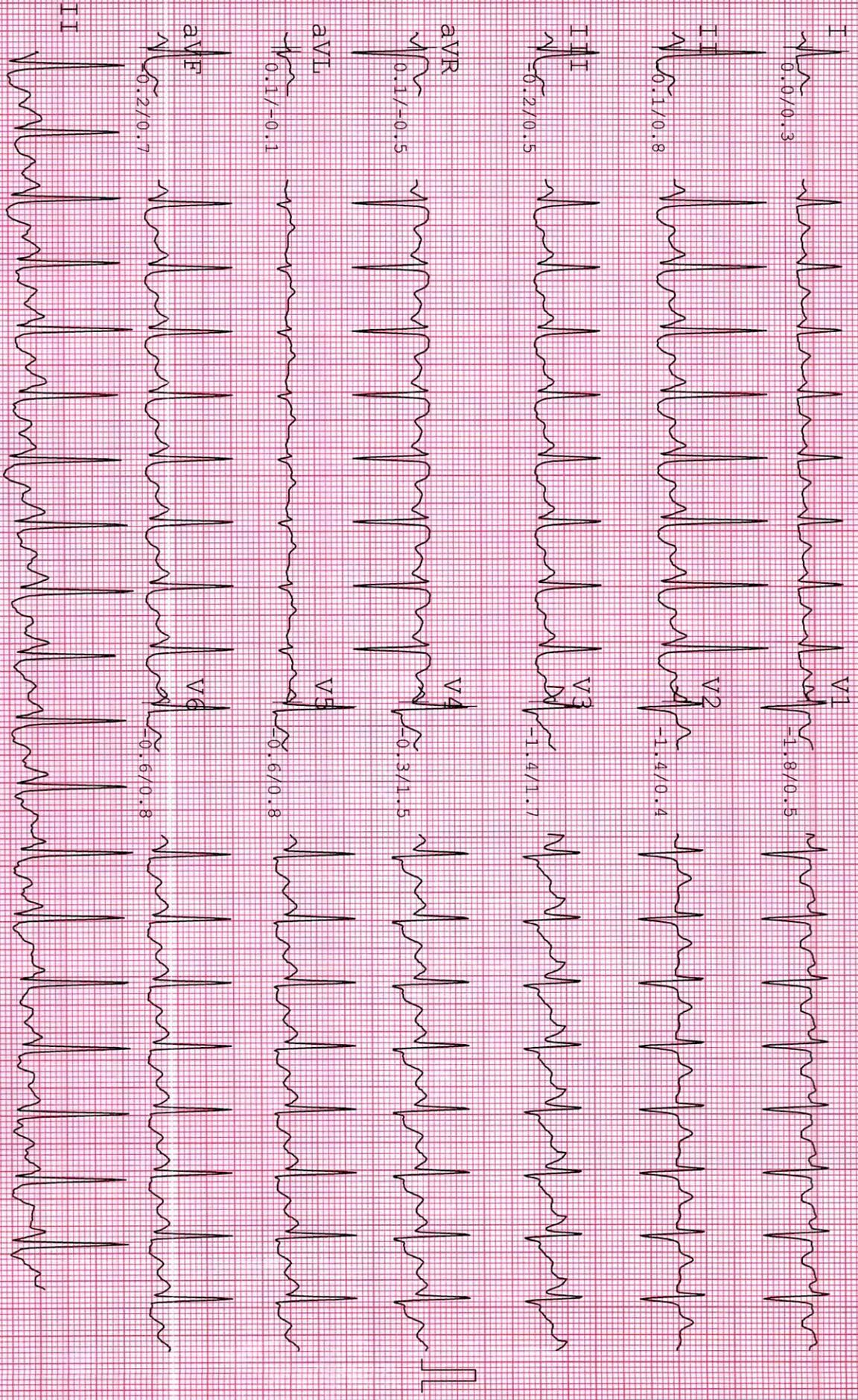
NAME : DEMABEN K MALI
AGE/GENDER : 35 yrs/FEMALE
DATE/TIME : 30-05-2022 10:19

ID: 340
BP: 134/88mmHg
HR: 128bpm

PROTOCOL : Bruce
STAGE : Exer : 3/7
STAGE TIME : 03:00

Linked Median Report
SPEED/GRADE : 3.40/14.0
POST J at 80 msec

GAIN: 1X
STL in mm
STS in mm/sec



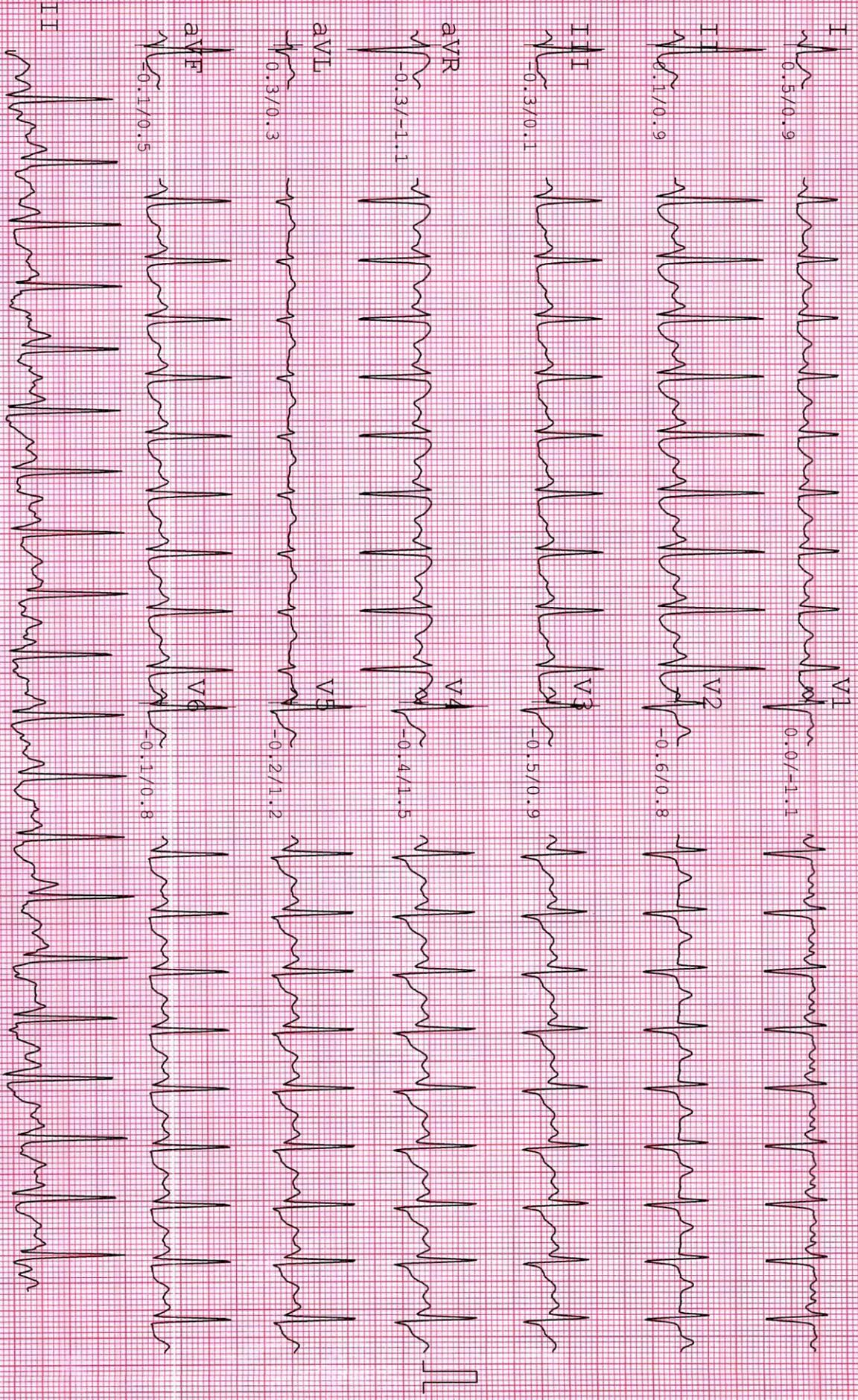
NAME : DEMABEN K MALI
AGE/GENDER : 35 yrs/FEMALE
DATE/TIME : 30-05-2022 10:19

ID : 340
BP : 134/88mmHg
HR : 139bpm

PROTOCOL : Bruce
STAGE : Exer : 4/7
STAGE TIME : 00:30

Linked Median Report
SPEED/GRADE : 4.20/16.0
POST J at 80 msec

GAIN : 1X
STL in mm
SFS in mm/sec



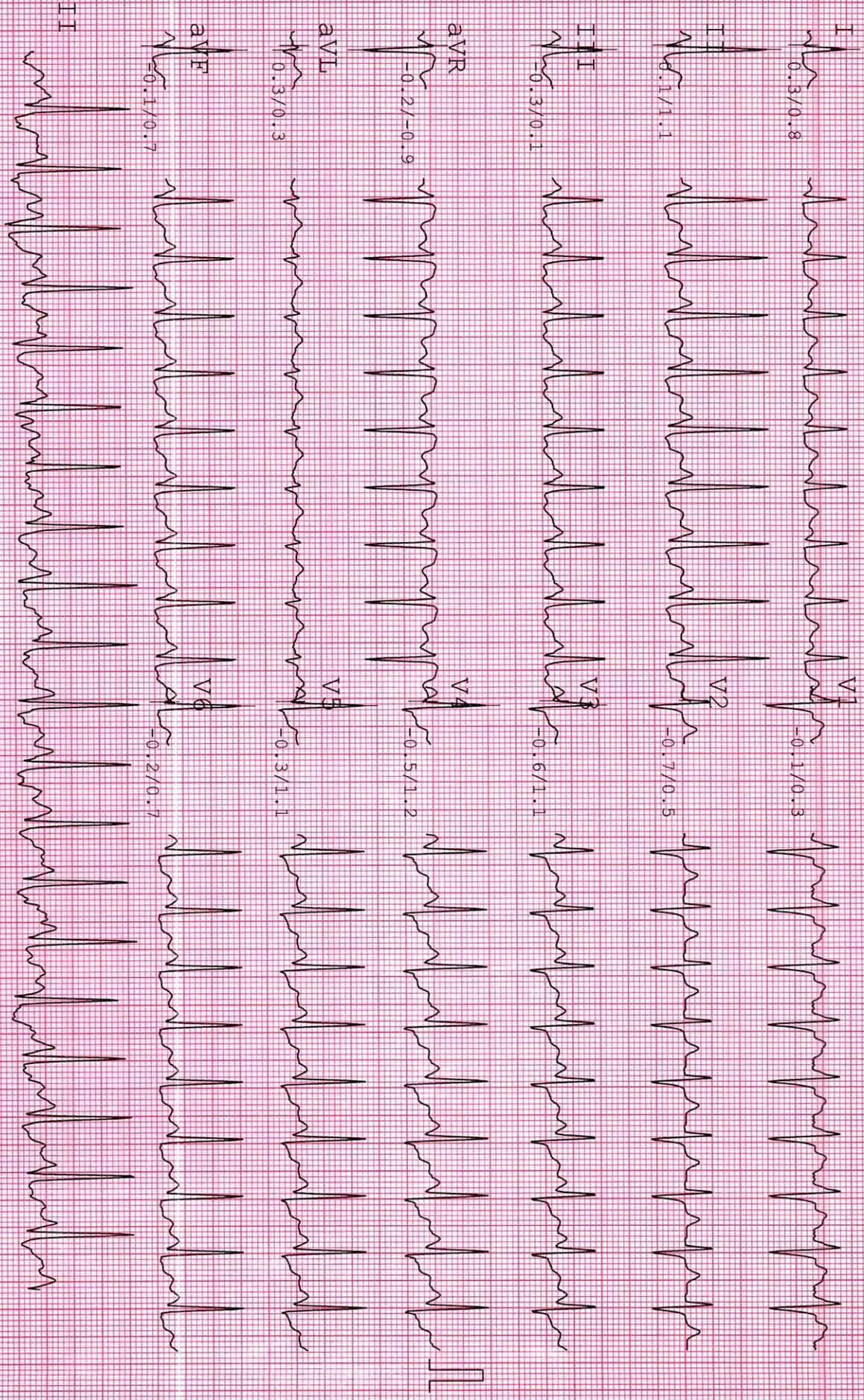
NAME : DEMABEN K MALI
AGE/GENDER: 35 yrs/FEMALE
DATE/TIME : 30-05-2022 10:19

ID: 340
BP: 134/88mmHg
HR: 143bpm

PROTOCOL : Bruce
STAGE : Peak
STAGE TIME: 00:06

Linked Median Report
SPEED/GRADE: 4.20/16.0
POST J at 80 msec

GAIN: 1X
STL in mm
STS in mm/sec



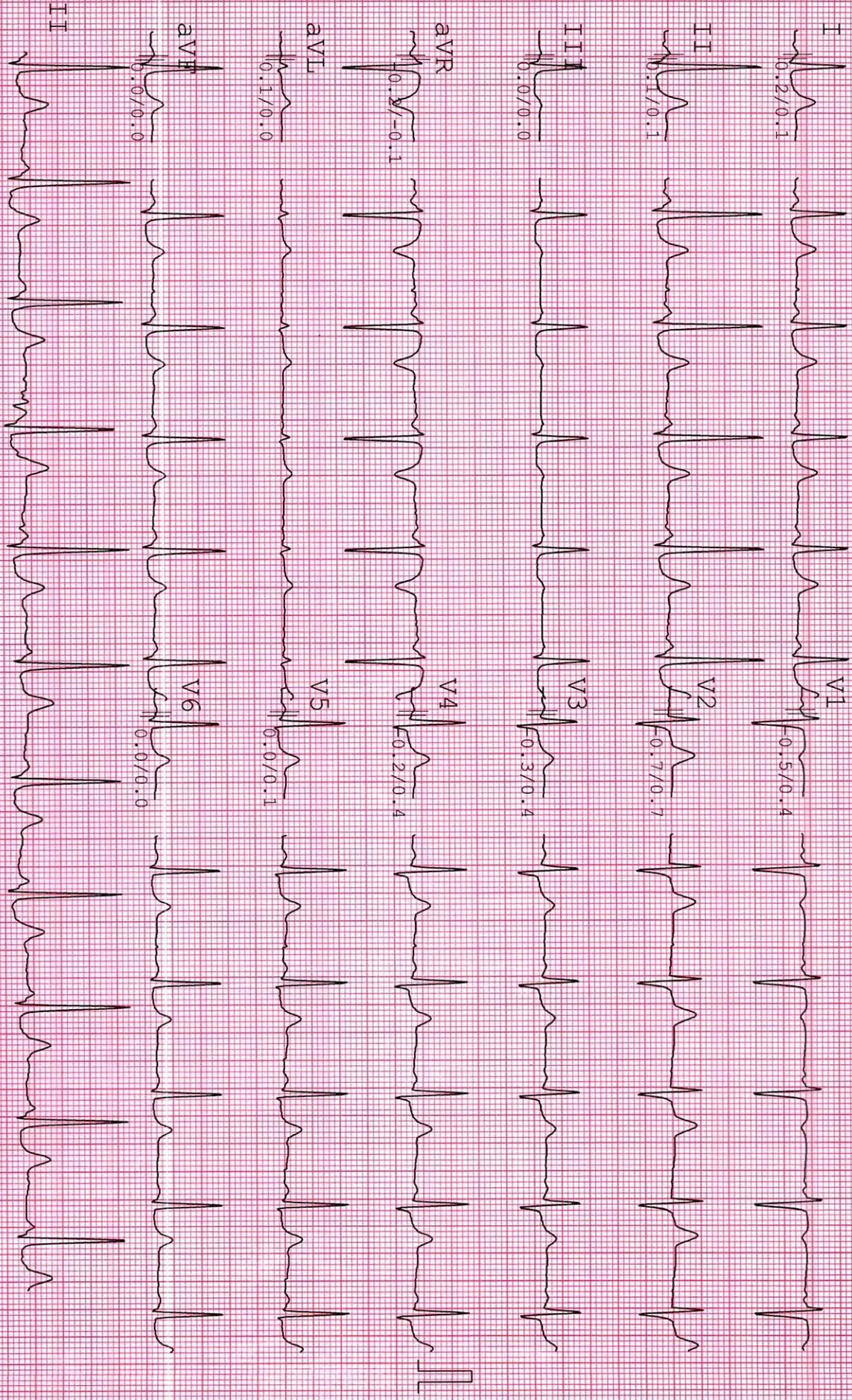
NAME : DEMABEN K MALI
AGE/GENDER: 35 yrs/FEMALE
DATE/TIME : 30-05-2022 10:19

ID: 340
BP: 128/86mmHg
HR: 73bpm

PROTOCOL : Bruce
STAGE : Recovery
STAGE TIME : 03:00

Linked Median Report
SPEED/GRADE: 0.00/0.0
POST J at 80 msec

GAIN: 1X
STL in mm
STS in mm/sec



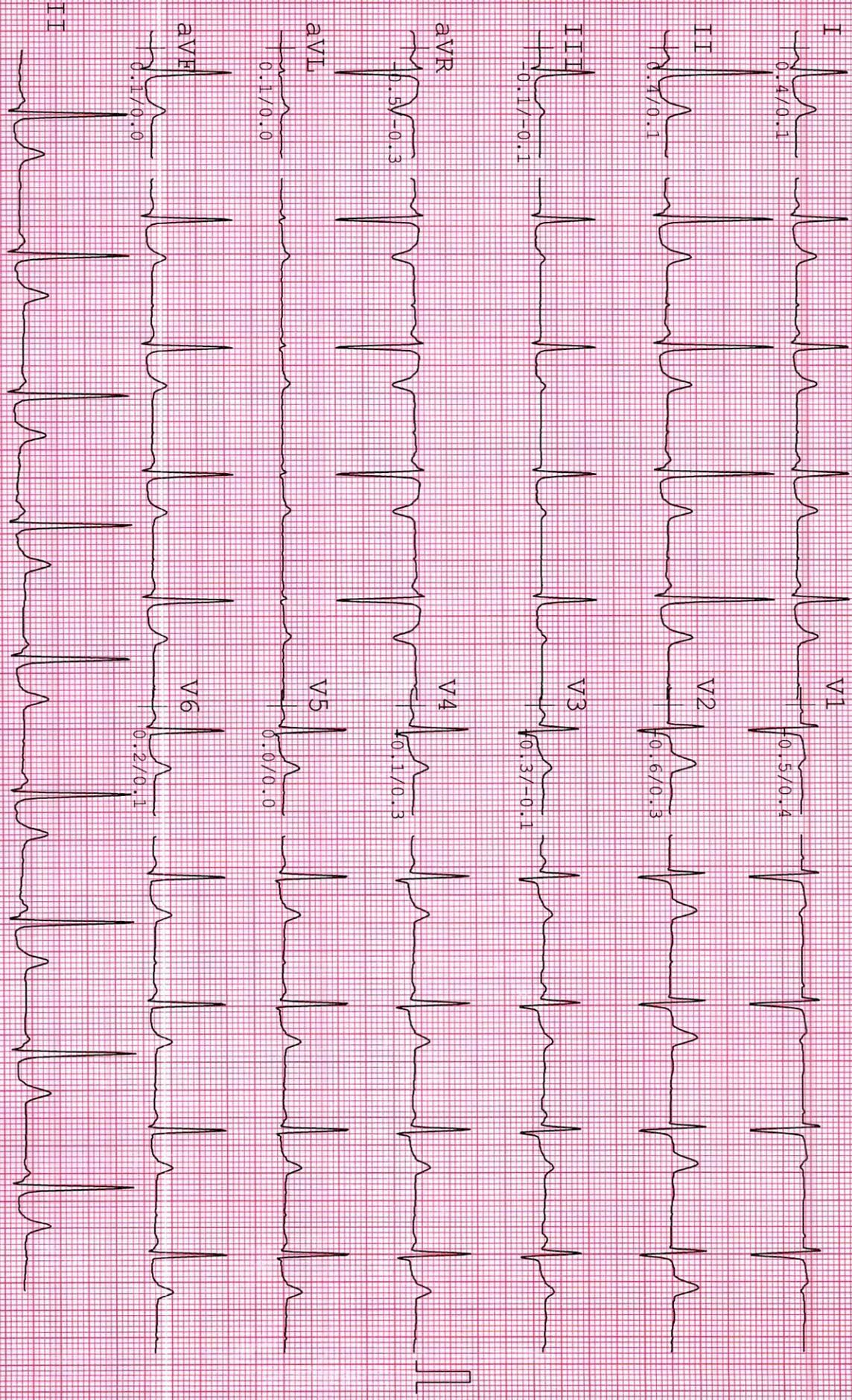
NAME : DEMABEN K MALI
AGE/GENDER: 35 yrs/FEMALE
DATE/TIME : 30-05-2022 10:19

ID: 340
BP: 120/80mmHg
HR: 64bpm

PROTOCOL : Bruce
STAGE : Recovery
STAGE TIME : 06:00

Linked Median Report
SPEED/GRADE : 0.00/0.0
POST J at 80 msec

GAIN: 1X
STL in mm
STS in mm/sec



Dr. Swara A. Patel

MBBS, DCP, DNB (Mumbai)

Consultant Pathologist

(M): 9482136492

CITY
PATHOLOGY LABORATORY

Nr. Sola Overbridge, Science City Road, Sola, Ahmedabad-380060

Tel: +91 7046 247 247



Laboratory Report

Sample No : 11673

UH ID	: 10151	OP/IP	: 12636/0
Name	: DEMABEN K MALI	Order Date & Time	: 30/05/2022 11:16 AM
Gender/Age	: F/35Y	Sample Date Time	: 30/05/2022 11:16 AM
Referred By	: BOB	Approve Date & Time	: 30/05/2022 01:00 PM
		Print Date & Time	: 30/05/2022 04:08 PM

HEMOGRAM REPORT

Method: Electrical Impedance/Optical Analysis by Automated Cell Counter

Test Name	Result	Unit	Normal Range
HEMOGLOBIN	: <u>10.4</u>	g/dl	MALE :13.5 - 17.0 FEMALE : 12.0 - 15.0
TOTAL RBC COUNT	: 3.82	mill/cmm	MALE : 4.5 - 5.5 FEMALE : 3.8 - 4.8
TOTAL WBC COUNT	: 5700	/cmm	4,000-10,000
PLATELET COUNT	: 195000	/cmm	1,50,000 - 4,00,000
DIFFERENTIAL COUNT			
POLYMORPHS	: 54	%	40-80
LYMPHOCYTES	: 38	%	20-40
EOSINOPHILS	: 02	%	1 - 6
MONOCYTES	: 06	%	2 - 10
BASOPHILS	: 00	%	0 - 1%
BAND CELL	: 00	%	0 - 1%
BLOOD INDICES			
HCT	: <u>26.2</u>	%	40 - 50
M.C.V.	: 89.3	femtolitre	83 - 101
M.C.H.	: 27.2	pg/cell	27-32
M.C.H.C.	: <u>39.6</u>	g/dl	31.5 - 34.5
R.D.W.-CV	: <u>17.4</u>		11.6 -14.0
MPV	: 10	fl	6.5 - 11.0
PDW	: 15.6	%	12 - 18
BLOOD PARASITES	: Malarial parasite is not detected.		

ESR

Test Name	Result	Unit	Normal Range
ESR After 1 Hour [Modified Westergren]	: 08	mm	M: 1- 10 / F: 3 - 12

DR.SWARA A PATEL
MBBS, DCP, DNB(MUMBAI)
CONSULTANT PATHOLOGIST

----- End Of Report -----

Dr. Swara A. Patel

MBBS, DCP, DNB (Mumbai)

Consultant Pathologist

(M): 9482136492

CITY 
PATHOLOGY LABORATORY

Nr. Sola Overbridge, Science City Road, Sola, Ahmedabad-380060

Tel: +91 7046 247 247



Laboratory Report

Sample No : 11673

UH ID	: 10151	OP/IP	: 12636/0
Name	: DEMABEN K MALI	Order Date & Time	: 30/05/2022 11:16 AM
Gender/Age	: F/35Y	Sample Date Time	: 30/05/2022 11:16 AM
Referred By	: BOB	Approve Date & Time	: 30/05/2022 01:00 PM
		Print Date & Time	: 30/05/2022 04:05 PM

FBS

Sample : Flouride

Test Name	Result	Unit	Normal Range
Fasting Blood Glucose	: 108.2	mg/dl	70 - 110
Fasting Urine Glucose	: Absent		Absent

GLYCOSYLATED HEMOGLOBIN ESTIMATION

Test Name	Result	Unit	Normal Range
HbA1C	: 5.6	%	> 10.3 - Poor 7.8 - 10.2 - Fair 7.0 - 7.7 - Good 6.3 - 6.9 - Near normal Glycemia <6.2 - Non Diabetic Level

MEAN BLOOD GLUCOSE : 122.4 mg/dl

Reference Values :

≥18 years: 4.0-6.0%

Reference values have not been established for patients who are <18 years of age.

Interpretation :

-Diagnosing diabetes (ADA) - Hemoglobin A1c (HbA1c) >6.5%

-Therapeutic goals for glycemic control (ADA)

-Adults:

-Goal of therapy: <7.0% HbA1c

-Action suggested: >8.0% HbA1c

-Pediatric patients:

-Toddlers and preschoolers: <8.5 % (but >7.5%)

-School age (6-12 years): <8%

-Adolescents and young adults (13-19 years): <7.5%

ADA-American Diabetes Association

Note : Value of HbA1C may be affected in-case of Hemoglobinopathy. Reference: Mayo Clinic

DR.SWARA A PATEL
MBBS, DCP, DNB(MUMBAI)
CONSULTANT PATHOLOGIST

----- End Of Report -----

Dr. Swara A. Patel

MBBS, DCP, DNB (Mumbai)

Consultant Pathologist

(M): 9482136492

CITY 
PATHOLOGY LABORATORY

Nr. Sola Overbridge, Science City Road, Sola, Ahmedabad-380060

Tel: +91 7046 247 247



Laboratory Report

Sample No : 11673

UH ID	: 10151	OP/IP	: 12636/0
Name	: DEMABEN K MALI	Order Date & Time	: 30/05/2022 11:16 AM
Gender/Age	: F/35Y	Sample Date Time	: 30/05/2022 11:16 AM
Referred By	: BOB	Approve Date & Time	: 30/05/2022 01:00 PM
		Print Date & Time	: 30/05/2022 04:05 PM

LIPID PROFILE

Test Name	Result	Unit	Normal Range
Serum Cholesterol	: 133.5	mg/dl	Desirable level / low risk : <200 Borderline level / moderate risk : 200 -239 Elevated level / high risk : >240
Serum Triglyceride	: 120.5	mg/dl	Normal : <200 Borderline high : 200 - 400 high : 400 - 1000
S.HDL Cholesterol	: 71.2	mg/dl	Desirable level / low risk : >60 Borderline level / moderate risk : 40 -60 Elevated level / high risk : <40
S.LDL Cholesterol	: 38.2	mg/dl	Desirable level / low risk : <130 Borderline level / moderate risk : 130 -159 Elevated level / high risk : >160
S.VLDL Cholesterol	: 24.1	mg/dl	upto 34
LDL/HDL Ratio	: 0.54		Desirable level / low risk : 0.5-3.0 Borderline level / moderate risk : 3.0 -5.0 Elevated level / high risk : >5.0
Total CHOL /HDL Ratio	: 1.88		Low Risk : 3.3 - 4.4 Average risk: 4.4 - 7.1 Moderate risk : 7.1 - 10.0 High risk: >10.0

DR.SWARA A PATEL
MBBS, DCP, DNB(MUMBAI)
CONSULTANT PATHOLOGIST

----- End Of Report -----

Dr. Swara A. Patel

MBBS, DCP, DNB (Mumbai)

Consultant Pathologist

(M): 9482136492

CITY
PATHOLOGY LABORATORY

Nr. Sola Overbridge, Science City Road, Sola, Ahmedabad-380060

Tel: +91 7046 247 247



Laboratory Report

Sample No : 11673

UH ID : 10151
Name : DEMABEN K MALI
Gender/Age : F/35Y
Referred By : BOB

OP/IP : 12636/0
Order Date & Time : 30/05/2022 11:16 AM
Sample Date Time : 30/05/2022 11:16 AM
Approve Date & Time : 30/05/2022 01:00 PM
Print Date & Time : 30/05/2022 04:06 PM

URINE EXAMINATION

Reflectance photometry & Microscopy Method

Test Name	Result	Unit	Normal Range
PHYSICAL			
Quantity	: 10 c.c.		
Colour	: Pale Yellow		
Odour	: Aromatic		
Clarity	: Clear		
Specific Gravity	: 1.029		1.005-1.035
CHEMICAL			
Ph	: 5.6		4.6 - 8.0
Albumin	: Absent	gm/dl	3.4 - 5.0
Sugar	: Absent		Absent
Ketone	: Absent		Absent
Bile Salts	: Absent		Absent
Bile Pigments	: Absent		Absent
Nitrites	: Negative		Negative
Urobilinogen	: Negative		Negative
MICROSCOPIC			
W.B.C. (Pus Cells)	: 1-3	/hpf	0-5
Red Blood Cells	: Nil	/hpf	0-2
Casts	: Absent		Absent
Crystals	: Absent		Absent
Amorphous	: --		Absent
Epithelial Cells	: Absent	/hpf	
Bacteria	: --		
T. Vaginalis	: --		
Others	:		

Note : Microscopic examination of urine is carried out on centrifuged urinary sediment.

DR.SWARA A PATEL
MBBS, DCP, DNB(MUMBAI)
CONSULTANT PATHOLOGIST

----- End Of Report -----

Dr. Swara A. Patel

MBBS, DCP, DNB (Mumbai)

Consultant Pathologist

(M): 9482136492

CITY 
PATHOLOGY LABORATORY

Nr. Sola Overbridge, Science City Road, Sola, Ahmedabad-380060

Tel: +91 7046 247 247



Laboratory Report

Sample No : 11673

UH ID : 10151	OP/IP : 12636/0
Name : DEMABEN K MALI	Order Date & Time : 30/05/2022 11:16 AM
Gender/Age : F/35Y	Sample Date Time : 30/05/2022 11:16 AM
Referred By : BOB	Approve Date & Time : 30/05/2022 01:00 PM
	Print Date & Time : 30/05/2022 04:07 PM

PROTIEN WITH A/G RATIO

Test Name	Result	Unit	Normal Range
S.TOTAL PROTEIN	: 6.9	gm/dl	6.4 TO 8.2
S.ALBUMIN	: 4.6	gm/dl	3.4-5.0
S.GLOBULIN	: 2.3	gm/dl	2.3-3.5
Albumin/Globulin Ratio	: 2		>1.5

S. BILIRUBIN

Test Name	Result	Unit	Normal Range
S.BILIRUBIN TOTAL	: 0.74	mg/dl	0.0 TO 1.2
S.BILIRUBIN DIRECT	: 0.15	mg/dl	0.0 TO 0.2
S.BILIRUBIN INDIRECT	: 0.59	mg/dl	0.0 TO 0.7

S.G.O.T.

Test Name	Result	Unit	Normal Range
S.G.O.T(AST)	: 35.5	u/l	17 - 59

S.G.P.T.

Test Name	Result	Unit	Normal Range
S.G.P.T(ALT)	: 25.5	u/l	16 - 63

IFCC

S. GGT

Test Name	Result	Unit	Normal Range
GGT	: 33.9	U/L	15 - 73

S. ALKALINE PHOSPHATASE

Test Name	Result	Unit	Normal Range
S.ALKALINE PHOSPHATASE (DEA)	: 128.5	u/l	64 TO 306

DR.SWARA A PATEL
MBBS, DCP, DNB(MUMBAI)
CONSULTANT PATHOLOGIST

----- End Of Report -----

Dr. Swara A. Patel

MBBS, DCP, DNB (Mumbai)

Consultant Pathologist

(M): 9482136492

CITY 
PATHOLOGY LABORATORY

Nr. Sola Overbridge, Science City Road, Sola, Ahmedabad-380060

Tel: +91 7046 247 247



Laboratory Report

Sample No : 11673

UH ID : 10151
Name : DEMABEN K MALI
Gender/Age : F/35Y
Referred By : BOB

OP/IP : 12636/0
Order Date & Time : 30/05/2022 11:16 AM
Sample Date Time : 30/05/2022 11:16 AM
Approve Date & Time : 30/05/2022 01:00 PM
Print Date & Time : 30/05/2022 04:07 PM

BLOOD GROUP

Test Name	Result	Unit	Normal Range
ABO	: A		
RH(D)	: Positive		

S. URIC ACID

Test Name	Result	Unit	Normal Range
S. URIC ACID	: 3.6	mg/dl	2.4 -5.7

BUN

Test Name	Result	Unit	Normal Range
BUN	: 8.0	mg/dl	7.0-17.0

BUN/ CREATININE RATIO, SERUM

Test Name	Result	Unit	Normal Range
BUN/ CREATININE RATIO, SERUM	: 12.6		10 - 20

CREATININE

Test Name	Result	Unit	Normal Range
S.CREATININE	: 0.71	mg/dl	MALE - 0.62 - 1.1 FEMALE - 0.45 - 0.75

Sample : Serum

DR.SWARA A PATEL
MBBS, DCP, DNB(MUMBAI)
CONSULTANT PATHOLOGIST


----- End Of Report -----

Dr. Swara A. Patel

MBBS, DCP, DNB (Mumbai)

Consultant Pathologist

(M): 9482136492

CITY 
PATHOLOGY LABORATORY

Nr. Sola Overbridge, Science City Road, Sola, Ahmedabad-380060

Tel: +91 7046 247 247



Laboratory Report

Sample No : 11679

UH ID : 10151
Name : DEMABEN K MALI
Gender/Age : F/35Y
Referred By : BOB

OP/IP : 12636/0
Order Date & Time : 30/05/2022 11:49 AM
Sample Date Time : 30/05/2022 11:49 AM
Approve Date & Time : 30/05/2022 04:21 PM
Print Date & Time : 30/05/2022 04:22 PM

PPBS

Test Name	Result	Unit	Normal Range
PP2BS	: 122.9	mg/dl	70-140
Post Pradial Urine Glucose	: NA		Absent

DR.SWARA A PATEL
MBBS, DCP, DNB(MUMBAI)
CONSULTANT PATHOLOGIST

----- End Of Report -----

