



Chembur | Malad | Bhiwandi | Navi Mumbai

10^3/ul

Patient Name Ordered Loc Referred By Class Current Loc	 MR. JALGAONKAR GAURAV . Hospital clinic Dr.mediwheel OPD
Accession No	 22009189

IP/OP No	: 1119625
Gender	· · · · · · · · · · · · · · · · · · ·
Vch No	: Male Age: 36 Y 0 M 1 D : 1349504
Received Dt	: 16-Jul-2022 16:17
Reported On	: 16-Jul-2022 18:06
Sample No	: 22023781

## COMPLETE HEAMOGRAM (C.B.C.)

192

Adequate

## TEST DESCRIPTION

Haem	oglobin
R.B.C	
P.C.V.	
M.C.V	
M.C.H	
M.C.H	C_
RDW	
Total V	B.C. Count
	RENTIAL COUNT
Neutrop	ohils
Eosinop	
Basoph	
Lympho	
Monocy	
	ORPHOLOGY
	RPHOLOGY
	ET COUNT
PLATEL	

OBSERVED VALUE	REFERENCE RANGE/UNITS
15.80 4.84	11.50 - 16.00 gm/dL
46.50	4.00 - 6.00 Mill/C.mm.
96.07 32.64	37.00 - 47.00 % 78.00 - 100.00 fL
33.98	27.00 - 31.00 pg
11.9	32.00 - 36.00 % 11.0 - 15.0 %
6600	4000 - 11000 /C.mm

10.0	70
4000 - 11000	/C.mm
40 - 75	%
1 - 6	%
0 - 1	%
20 - 45	%
1 - 10	%

150 - 450

\*\* END OF REPORT \*\*

Lymphocytosis

Normochromic Normocytic

Checked B Provisional

Authorized By Technician

Printed By : SSSL on 16/07/2022 06:07:02PM

1098 Dr. Pragati Pote MB, DPB, (Path & Bact)

## A Social Venture of SURANA CHARITABLE TRUST





Chembur | Malad | Bhiwandi | Navi Mumbai

Patient Name Ordered Loc Referred By Class Current Loc Accession No	MR. JALGAONKAR GAURAV . Hospital clinic Dr.mediwheel OPD 22009189
--	---

IP / OP No	: 1119625
Gender	: Male Age: 36 Y 0 M 1 D
Vch No	: 1349504
Received Dt	: 16-Jul-2022 16:17
Reported On	: 16-Jul-2022 18:05
Sample No	: 22023778

#### ESR

## TEST DESCRIPTION

## OBSERVED VALUE

#### 15

## REFERENCE RANGE/UNITS

mm/hr

1 - 20

ESR (Erythrocyte Sedimentation Rate)

\*\* END OF REPORT \*\*

Checked By Provisional

Authorized By Technician

Printed By : SSSL on 16/07/2022 06:05:18PM

86000

Dr. Pragati Pote MB, DPB. (Path & Bact)

## A Social Venture of SURANA CHARITABLE TRUST



100383300.00



#### SURANA SETHIA HOSPITAL AND RESEARCH CENTRE CHARITABLE

Chembur | Malad | Bhiwandi | Navi Mumbai

ordered Foc	: MR. JALGAONKAR GAURAV . : Hospital clinic
	: Dr. mediwheel : OPD
Current Loc	
Accession No	: 22009189

IP/OP No	: 1119625
Gender	: Male Age :36 Y 0 M 1 D
Vch No	: 1349504
Received Dt	: 16-Jul-2022 16:17
Reported On	: 16-Jul-2022 18:05
	: 22023779

## BLOOD GROUP & RH TYPE

## TEST DESCRIPTION

#### OBSERVED VALUE

## REFERENCE RANGE\UNITS

#### BLOOD GROUP & RH TYPE ABO Group Rh Factor

"AB" POSITIVE " END OF REPORT \*\*

Checked By Provisional

Authorized By Technician

Printed By : SSSL on 16/07/2022 06:05:36PM

Dr. Pragati Pote MB, DPB, (Path & Bact)

Page 1 of 1

## A Social Venture of SURANA CHARITABLE TRUST





Chembur | Malad | Bhiwandi | Navi Mumbai

: Hospital clinic : Dr.mediwheel : OPD	
22009189	
	: Hospital clinic : Dr.mediwheel

IP / OP No	: 1119625
Gender	:Male Age: 36 Y 0 M 1 D
Vch No	: 1349504
Received Dt	: 16-Jul-2022 16:17
Reported On	: 16-Jul-2022 18:09
Sample No	: 22023783

## TEST DESCRIPTION

Blood Sugar Fasting (FBS) Urine Sugar (Fasting) Urine Ketone (Fasting)

## OBSERVED VALUE

BLOOD SUGAR F/PP

90 Absent Absent

## REFERENCE RANGE/UNITS

70 - 110 mg%

\*\* END OF REPORT \*\*

Checked By

Provisional

Authorized By Technician

Printed By : SSSL on 16/07/2022 06:09:58PM

2000 Dr. Pragati Pote

MB, DPB, (Path & Bact)

## A Social Venture of SURANA CHARITABLE TRUST





Chembur | Malad | Bhiwandi | Navi Mumbai

Patient Name Ordered Loc Referred By Class Current Loc		MR. JALGAONKAR GAURAV Hospital clinic Dr.mediwheel OPD
Accession No	÷	22009189

IP/OP No	: 1119625
Gender	
Vch No	: Male Age: 36 Y 0 M 1 D : 1349504
Received Dt	
Reported On	: 16-Jul-2022 18:07
Sample No	: 22023782

## BLOOD SUGAR F/PP

## TEST DESCRIPTION

#### OBSERVED VALUE

Blood Sugar Post Prandial (PPBS) Urine Sugar (PP) Urine Ketone (PP) METHOD GLUCOSE OXIDASE PEROXIDASE (GOD /POD)

144 PRESENT (++) Absent

## REFERENCE RANGE/UNITS

70 - 140 mg/dl

\*\* END OF REPORT \*\*

Checked By Provisional

Authorized By Technician Printed By : SSSL on 16/07/2022 06:07:22PM

999 Dr. Pragati Pote MB, DPB, (Path & Bact)

## A Social Venture of SURANA CHARITABLE TRUST





Chembur | Malad | Bhiwandi | Navi Mumbai

Patient Name	3	MR. JALGAONKAR GAURAV .
Ordered Loc	1	Hospital clinic
Referred By	;	Dr.mediwheel
Class	4	OPD
Current Loc	4	
Accession No	1	22009189

IP / OP No	: 1119625
Gender	: Male Age: 36 Y 0 M 1 D
Vch No	: 1349504
Received Dt	: 16-Jul-2022 16:17
Reported On	: 16-Jul-2022 18:09
Sample No	: 22023783

#### RENAL FUNCTION TEST

TEST DESCRIPTION	OBSERVED VALUE	REFERENCE RANGE/UNITS
BUN	18.0	6.0 - 21.0 mg/dl
Uric Acid	7.2	3.5 - 7.2 mg/dl
Sodium [Na+]	144	135 - 155 mmol/L
Potassium [K+]	4.0	3.6 - 5.5 mmol/L
Chloride [CI-]	105	96 - 108 mmol/L
Calcium	10.0	8.4 - 10.2 mg/dl
Phosphorus	2.6	2.5 - 4.5 mg/dl
Serum Alkaline Phosphates	65.0	28.0 - 111.0 IU/L
Serum Proteins Total	6.5	6.0 - 8.2 gm%
Serum Albumin	3.9	3.0 - 5.0 gm%
Serum Globulin	2.60	1.90 - 3.50 gm%
Albumin : Globulin Ratio	1.50	0.90 - 2.00 gm%
Serum Creatinine	1.3	0.5 - 1.5 mg/dl
		0

\*\* END OF REPORT \*\*



Authorized By Technician

Dr. Pragati Pote MB, DPB, (Path & Bact)

Printed By : SSSL on 16/07/2022 06:10:00PM

A Social Venture of SURANA CHARITABLE TRUST





Chembur | Malad | Bhiwandi | Navi Mumbai

REFERENCE RANGE/UNITS

0.3

1.0

46.0

69.0

111.0

8.2

5.0

3.50

2.00

1.5

mg/di

mg/dl

mg/dL

U/L

U/L

IU/L

gm%

gm%

gm%

gm%

mg/di

0.1 - 1.2

Patient Name : MR. JALGAONKAR GAURAV .	IP / OP No : 1119625
Ordered Loc : Hospital clinic	Gender : Male Age : 36 Y 0 M 1 D
Referred By : Dr.mediwheel	Vch No : 1349504
Class : OPD	Received Dt : 16-Jul-2022 16:17
Current Loc :	Reported On : 16-Jul-2022 18:09
Accession No : 22009189	Sample No : 22023783

#### LIVER FUNCTION TEST

#### TEST DESCRIPTION

Total Bilirubin Conjugated (Direct) Bilirubin Unconjugated (Indirect) Bilirubin SGOT SGPT Serum Alkaline Phosphates Serum Proteins Total Serum Albumin Serum Globulin Albumin : Globulin Ratio Serum Creatinine

#### OBSERVED VALUE 0.5 0.2

0.2	0.0 -
0.3	0.1 -
42.0	15.0 -
55.0	13.0 -
65.0	28.0 -
6.5	6.0 -
3.9	3.0 -
2.60	1.90 -
1.50	0.90 -
1.3	0.5 -
** END OF REPORT **	0.0

Checked By Provisional

Authorized By Technician

098 Dr. Pragati Pote MB, DPB, (Path & Bact)

Printed By : SSSL on 16/07/2022 06:10:00PM

A Social Venture of SURANA CHARITABLE TRUST





Chembur | Malad | Bhiwandi | Navi Mumbai

Patient Name	1	MR. JALGAONKAR GAURAV .
Ordered Loc	:	Hospital clinic
Referred By	4	
Class	1	OPD
Current Loc	4	
Accession No	÷	22009189

IP / OP No	: 1119625
Gender	: Male Age: 36 Y 0 M 1 D
Vch No	: 1349504
Received Dt	: 16-Jul-2022 16:17
Reported On	: 16-Jul-2022 18:09
Sample No	: 22023783

#### LIPID PROFILE

#### TEST DESCRIPTION

Total Cholesterol Triglycerides HDL Cholesterol VLDL Cholesterol LDL Cholesterol LDL/HDL Ratio TC/HDL CHOL Ratio

206	
130	
50	
26.00	
130.00	
2.60	
4.12	

OBSERVED VALUE

\*\* END OF REPORT \*\*

#### REFERENCE RANGE/UNITS

150 -	250	mg%
35 -	160	mg%
30 -	70	mg%
7.00 -	35.00	mg%
108.00 -		
1.10 -		
3.50 -	5.00	

Checked By Provisional

Authorized By Technician

Dr. Pragati Pote MB, DPB, (Path & Bact)

Printed By : SSSL on 16/07/2022 06:10:00PM

## A Social Venture of SURANA CHARITABLE TRUST





Chembur | Malad | Bhiwandi | Navi Mumbai

Patient Name	1	MR. JALGAONKAR GAURAV .
Ordered Loc	-	Hospital clinic
Referred By	4	Dr.mediwheel
Class	4	OPD
Current Loc	:	
Accession No	1	22009189

IP/OP No	: 1119625
Gender	: Male Age: 36 Y 0 M 1 D
Vch No	: 1349504
	: 16-Jul-2022 16:17
	: 16-Jul-2022 18:04
Sample No	: 22023777

#### URINE ANALYSIS

TEST DESCRIPTION	OBSERVED VALUE	DEFENSION
PHYSICAL EXAMINATION	A A A A A A A A A A A A A A A A A A A	REFERENCE RANGE/UNITS
Quantity	20 ml	
Colour	Pale yellow	
Appearance	Clear	
Deposit	Absent	
Reaction [PH]	Acidic	
Specific Gravity	1.015	
CHEMICAL EXAMINATION	1.015	
Urine Albumin	Absent	
Sugar	Absent	
Ketone Bodies	Absent	
Occult Blood	Absent	
Bile Pigment	Absent	
Bile Salt		
MICROSCOPIC EXAMINATION	Absent	
Red Blood Cells	A 6-200	
Pus Cells	Absent	00-02
Epithelial Cells	1-2	00-02 / hpf
Casts	2 - 3	00-02 / hpf
Crystais	Absent Absent	
Spermatozoa	Absent	
Trichomonas Vaginalis	Absent	
Yeast Cells	Absent	
Amorphous Deposits		
Bacteria	Absent	
Particle 10	Absent	

Checked By

Provisional

Authorized By Technician

\*\* END OF REPORT \*\*

Printed By : SSSL on 16/07/2022 06:05:03PM

Dr. Pragati Pote MB, DPB, (Path & Bact)

## A Social Venture of SURANA CHARITABLE TRUST





Chembur | Malad | Bhiwandi | Navi Mumbai

MP CAUDAVILLE CLOSE			
	SEX	: MALE	
: 36 YRS	ID NO.	: 1119625	- 1
: C/O. BANK OF BARODA	DATE		
	: MR. GAURAV JALGAONKAR : 36 YRS : C/O, BANK OF BARODA	: 36 YRS ID NO.	: 36 YRS ID NO. : 1119625

## X-RAY CHEST PA VIEW

#### Protocol :

Computerised radiography of chest PA reveals:

#### Observation:

- Lung fields appear clear.
- Cardiac silhouette is within normal limits.
- Bilateral costophrenic angles are clear.
- Visualised bones are unremarkable.

## Impression:

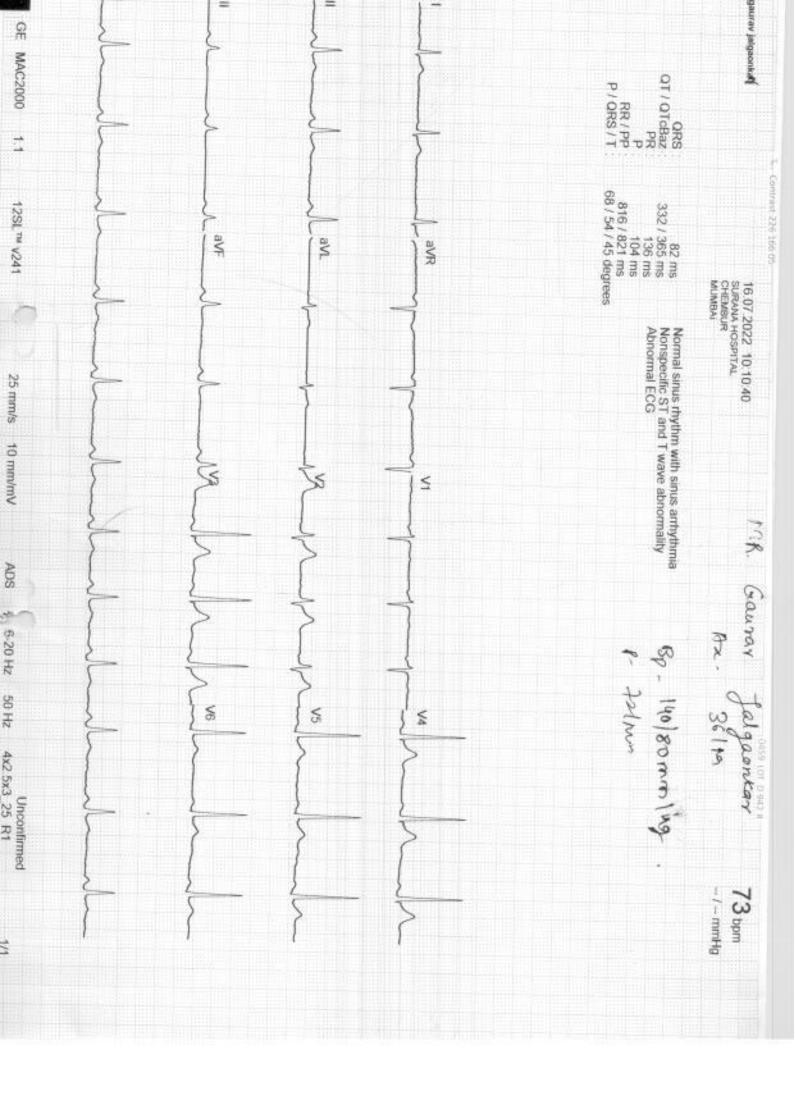
> No significant abnormality detected.


for

DR. KETAN KALASKAR M.D. Consultant Radiologist OPD/KKRG

A Social Venture of SURANA CHARITABLE TRUST

Transferrar and the second	and a proportion of the state o	
a second difference in the second second	and the second	







CHARITABLE Chembur | Malad | Briwandi | Navi Mumbal

AND RESEARCH CENTRE

JATI920H AIHT32 AVARUS

			No. of the second se	- 1
	VOONER TO MIL	DATE	: 16/07/2022	
KEE BÅ	: C/O. BANK OF BARODA	'ON GI	\$796111:	
YCE	: 39 ABS	ON UI		- 1
-	: MR. GAURAY JALGAONKAR	XIS	: MALE	1
HAVN	and the diff.			

# EXAMINATION: 2D ECHOCARDIOGRAPHY

#### Conclusion:

- 1. All chambers normal sized.
- Cood LV function with LVEF = 60 %
- All valves structurally & functionally normal.
- 4. No regional wall motion abnormality.
- 5. IAS / IVS intact.
- 6. No clot / vegetation / effusion.

## Doppler Study:


- No diastolic dysfunction
- ,Hq on .R. Vo PH.
- No other valvular regurgitation.
- A No signs of high LVEDP.

## Impression:

Vormal study.

Dr. Dinesh Rajpal MD, Physician Reg. No.82808.

#### TSURT Social Venture of TSURT ANARITABLE TRUST





PR: NO

Chembur | Malad | Britwand | New Mumbh CHARITABLE

JATI920H AIHT32 ANA9US

AND RESEARCH CENTRE

Doppler Study:

► VE:NO

TR: NO

		Excursion D-F
		Apnis
		Mittal Valve
шш	32	VCS
шш	50	OA
шш	98	ΥŢ
IIIO	11101110	Aorta
inU	Measurement	

Measurements:

> PASP by TR jet = 30 mm of Hg.

AR PHT = Normal millisecond

> LVOT = Normal mm of Hg.

> RVOT = Normal mm of Hg.

> Diastolic dysfunction: Normal

lennoN = THq VM ∢

CWD across TV = Normal mm of Hg.

MVA by PHT = Normal square cm.

Peak / mean across AV = 6 mm of Hg.

> Peak / Mean across MV= Normal mm of Hg.

MR: NO

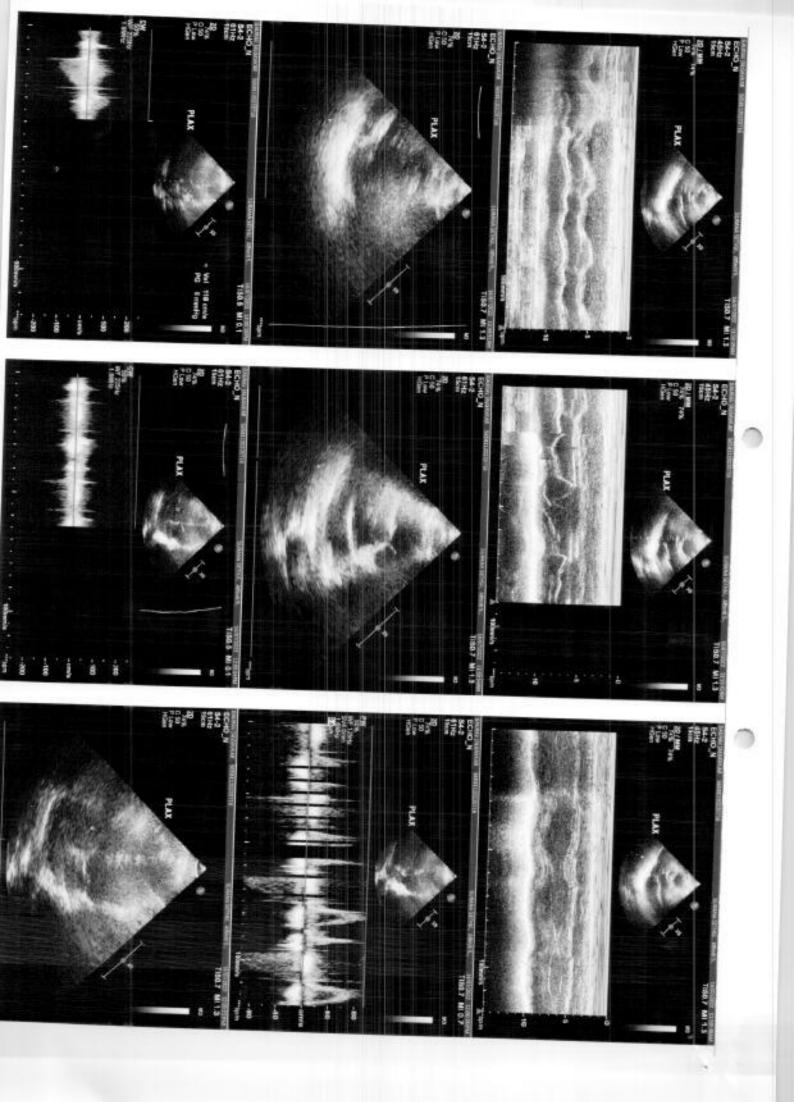
1

SH 9		%
	09	%
% 43	05	uuu
BWqV.	77	шш
^AID <sup>®</sup>	22	uuu
SSA	13	
CVPWD	10	шш
POIAT	44	шш
psAl	01	шш
۲۸ kbuts		
	Measurement	tinU
00.14	*	uuu
EPSS	V	s/unu
EF slop		uuu
T-O HOIS IDOVO		

A Social Venture of

TRUAT BLETRUST

moo latiqeoriainteaniarua www : .deW ni.letiqeoriatesenerue@otni :liem3 Regd. No. E 15635 With Chanty Commissioner Mumbai - 400071 Tel. : 022-3378 3378 Income Exemption No. DIT (E) / MC / 80G / 524 /2009 - 10. 12-A Registration No. TR/31324. Sumannagar, Sion Trombay Road, Chembur, Mumbai - 400071 Tel. : 022-3378 3378







Chembur | Malad | Bhiwandi | Navi Mumbai

: MR. GAURAV JALGAONKAR	SEX	: MALE
: 36 YRS	ID NO.	: 1119625
: C/O. BANK OF BARODA		: 16/07/2022
	: 36 YRS	: 36 YRS ID NO.

## EXAMINATION: ULTRASONOGRAPHY OF WHOLE ABDOMEN

Liver is normal in size, shape and echotexture. No focal or generalised lesion is seen. The portal vein & biliary radicles appear normal.

Gall bladder is physiologically distended & shows no wall thickening, no calculus & no mass lesion.

Pancreas is normal in size & echotexture. Pancreatic duct is not dilated.

Spleen is normal in size & echotexture.

Both kidneys are normal in size, shape and echotexture. Right kidney measures 9.1 x 4.0 cm and left kidney measures 9.6 x 4.3 cm in size. No evidence of hydronephrosis or calculus on either side. Bilateral cortico-medullary differentiation appears well maintained.

No free fluid is seen in the abdomen.

The urinary bladder is partially distended.

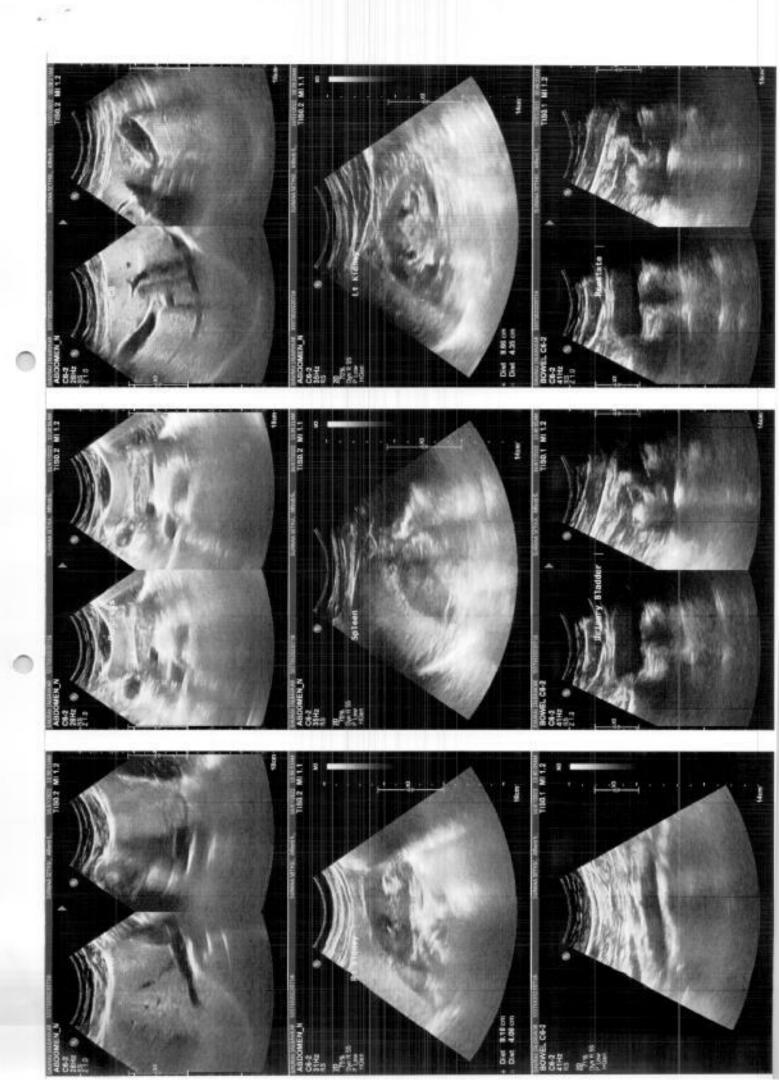
Prostate is normal in size and echotexture. No evidence of calcification.

#### Impression:


> No significant abnormality is detected.

DR. KETAN KALASKAR M.D. Consultant Radiologist KKRG

A Social Venture of SURANA CHARITABLE TRUST



B the site of the second C 3. E.C.No. 170087 HIN / Name Gaurov C Jalguonkar पदनम ( Designation ) conger unes is gualant . Big on of our our 200 20/04/2022 soft and all more Date of lateue iff f





Chembur | Malad | Bhiwandi | Navi Mumbai

NAME	:	MR GAURAV JALGAONKAR (36Y/M)
REF. BY	:	SELF
TEST ASKED	:	T3-T4-TSH

SAMPLE COLLECTED AT : (4000711424), SURANA SETHIA HOSPITAL, SION - TROMBAY ROAD, SUMAN NAGAR, CHEMBUR, MUMBAI, MAHARASHTRA 400071,400071

TECHNOLOGY	VALUE	UNITS	REFERENCE RANGE	
CLIA	140	ng/dl	60-200	
			4.5-12	
	1.09	µIU/ml	0.3-5.5	
	TECHNOLOGY C.L.I.A C.L.I.A C.L.I.A	C.L.I.A 140 C.L.I.A 8.5	C.L.I.A 140 ng/dl C.L.I.A 8.5 µg/dl	C.L.I.A 140 ng/dl 60-200 C.L.I.A 8.5 µg/dl 4.5-12

Comments : SUGGESTING THYRONORMALCY

# Please correlate with clinical conditions.


# Method :

- T3 Competitive Chemi Luminescent Immuno Assay
  - 4 Competitive Chemi Luminescent Immuno Assay
- TSH SANDWICH CHEMI LUMINESCENT IMMUNO ASSAY

ample Collected on (SCT)	: 16 Jul 2022 11:15	



Scanned by TapScanner





NAME	: MR GAURAV JALGAONKAR (36Y/M	M)
REF. BY	: SELF	.,
TEST ASKED	: HbA1c	

SAMPLE COLLECTED AT : (4000711424),SURANA SETHIA HOSPITAL,SION -(ROMBAY ROAD, SUMAN NAGAR, CHEMBUR, MUMBAI, MAHARASHTRA 400071,400071


TEST NAME	TECHNOL	OGY	VALUE	UNITS	
IbA1c - (HPLC) Reference Range :	H.P.L.C		5.1	%	
Reference Range: As per ADA Guidelines		Guidance	For Known Diabe	tics	
Below 5.7% : Normal 5.7% - 6.4% : Prediabetic >=6.5% : Diabetic		6.5% - 7%	<ul> <li>Good Control</li> <li>Fair Control</li> <li>Unsatisfactory</li> <li>Poor Control</li> </ul>	Control	
Method : Fully Automated H.P.L.C. using Biorad Variant	II Turbo				
AVERAGE BLOOD GLUCOSE (ABG) Reference Range :	CALCULA	TED	100	mg/dl	
90 - 120 mg/dl : Good Control 121 - 150 mg/dl : Fair Control 151 - 180 mg/dl : Unsatisfactory Control > 180 mg/dl : Poor Control					

> 180 mg/dl : Poor Control

Method : Derived from HBA1c values

Please correlate with clinical conditions.

- End of report ---





Scanned by TapScanner