



**Health Check up Booking Confirmed Request(bobS10669),Package Code-PKG10000475,
Beneficiary Code-308319**

1 message

Mediwheel <wellness@mediwheel.in>
To: ranjan.rajiv619@gmail.com
Cc: customercare@mediwheel.in

Wed, 21 Feb, 2024 at 17:29



Mediwheel
...Your wellness partner

011-41195959

Dear **MR. RANJAN RAJIV**,

We are pleased to confirm your health checkup booking request with the following details.

Booking Date : 21-02-2024
Hospital Package Name : Mediwheel Full Body Health Checkup Female Below 40
Patient Package Name : Mediwheel Full Body Health Checkup Female Below 40
Name of Diagnostic/Hospital : Asarfi Hospital Limited
Address of Diagnostic/Hospital : Baramuri, P.O. - Bishunpur Polytechnic
City : Dhanbad
State :
Pincode : 828130
Appointment Date : 24-02-2024
Confirmation Status : Booking Confirmed
Preferred Time : 8:30am
Booking Status : Booking Confirmed

Member Information		
Booked Member Name	Age	Gender
PINKEE KUMARI	32 year	Female

Note - Please note to not pay any amount.

Instructions to undergo Health Check:

- Please ensure you are on complete fasting for 10-To-12-Hours prior to check.
- During fasting time do not take any kind of medication, alcohol, cigarettes, tobacco or any other liquids (except Water) in the morning.
- Bring urine sample in a container if possible (containers are available at the Health Check centre).
- Please bring all your medical prescriptions and previous health medical records with you.
- Kindly inform the health check reception in case if you have a history of diabetes and cardiac problems.

For Women:

- Pregnant Women or those suspecting are advised not to undergo any X-Ray test.
- It is advisable not to undergo any Health Check during menstrual cycle.






भारत सरकार
Government of India



पिंकी कुमारी
Pinkee Kumari
जन्म तिथि/DOB: 10/10/1991
महिला/ FEMALE



2980 9044 3510

VID : 9108 1938 9445 3716


मेरा आधार, मेरी पहचान



भारतीय पहचान प्राधिकरण
Unique Identification Authority of India

पता:
आत्मजा: सुरेश मंडल, ग्राम फतेहपुर पोस्ट गंगनिया थाना
सुलतानगंज, गंगनिया, भागलपुर,
बिहार - 813213

Address:
D/O: Suresh Mandal, vill fatehpur post
ganganiya thana sultanganj, Gangania,
Bhagalpur,
Bihar - 813213



QR Code with Photograph

2980 9044 3510

VID : 9108 1938 9445 3716



1047



www



असर्फी हॉस्पिटल
सबके लिए स्वास्थ्य



OUT PATIENT DEPARTMENT

असर्फी हॉस्पिटल

सबके लिए स्वास्थ्य

Mediwheel

Department of General Medicine

Regd. No. : FEB24-77966 Visit : OPD/240224/193409
Patient Name : MRS. PINKEE KUMARI Mobile : 9888066181
Age/Sex : 32 Y 4 M 14 D / Female Date : 24-Feb-2024 1:57 pm
Address : BOKARO STEEL CITY, SECTOR-IX, Bokaro - 827009, JHARKHAND,
Doctor : Dr. Sumet Kr. MD, Medicine OPD Timing :
Referred By :

Allergies : Height : Ft In Temp. : 97.7 F C SPO2 : 97 %
Weight : 40 Kg Pulse : 97 BPM B.P. : 110/70 mm/Hg

History and complaints :

Examination:

- MCV - 100 ↓

- Mild Anaemia

Diagnosis:

Investigations:

Medicines Prescribed:

[Signature]

- To Mr. Cast 100 X 1mm

Follow up:

Days

Advice
(Diet/ Lifestyle / Rehab)

Date :

Time :

Signature of Doctor

*This document is not valid for Medico-Legal purposes.

RADIOLOGY REPORT

Patient Name :	MRS.PINKEE KUMARI	Patient ID :	77966
Modality :	DX	Sex :	F
Age :	32Y	Study :	CHEST PA
Reff. Dr. :	SELF	Study Date :	24-02-2024

X-RAY CHEST PA VIEW

Bilateral lung fields appear normal.
Bilateral costophrenic angles are unremarkable.
Bilateral hila and vascular markings are unremarkable.
Domes of diaphragm are normal in morphology and contour.
Cardiac size is within normal limits.
Bony thoracic cage appears normal.

Impression:
Normal study

Manish Kumar Jha

Dr. Manish Kumar Jha

MBBS, MD (Radio-diagnosis)
Registration No. 77237 (WBMC)

Date 24-02-2024 Time 13-09-19



Disclaimer: - It is an online interpretation of medical imaging based on clinical data. All modern machines/ procedures have their own limitation. If there is any clinical discrepancy, this investigation may be repeated or reassessed by other tests. Patient's identification in online reporting is not established, so in no way can this report be utilized for any medico legal purpose.





Rate 94 . Age not entered, assumed to be 50 years old for purpose of ECG interpretation
 . Sinus rhythm.....normal P axis, V-rate 50- 99
 . Consider left ventricular hypertrophy.....(S V1/V2+R V5/V6) >3.50mV
 . Baseline wander in lead(s) V6

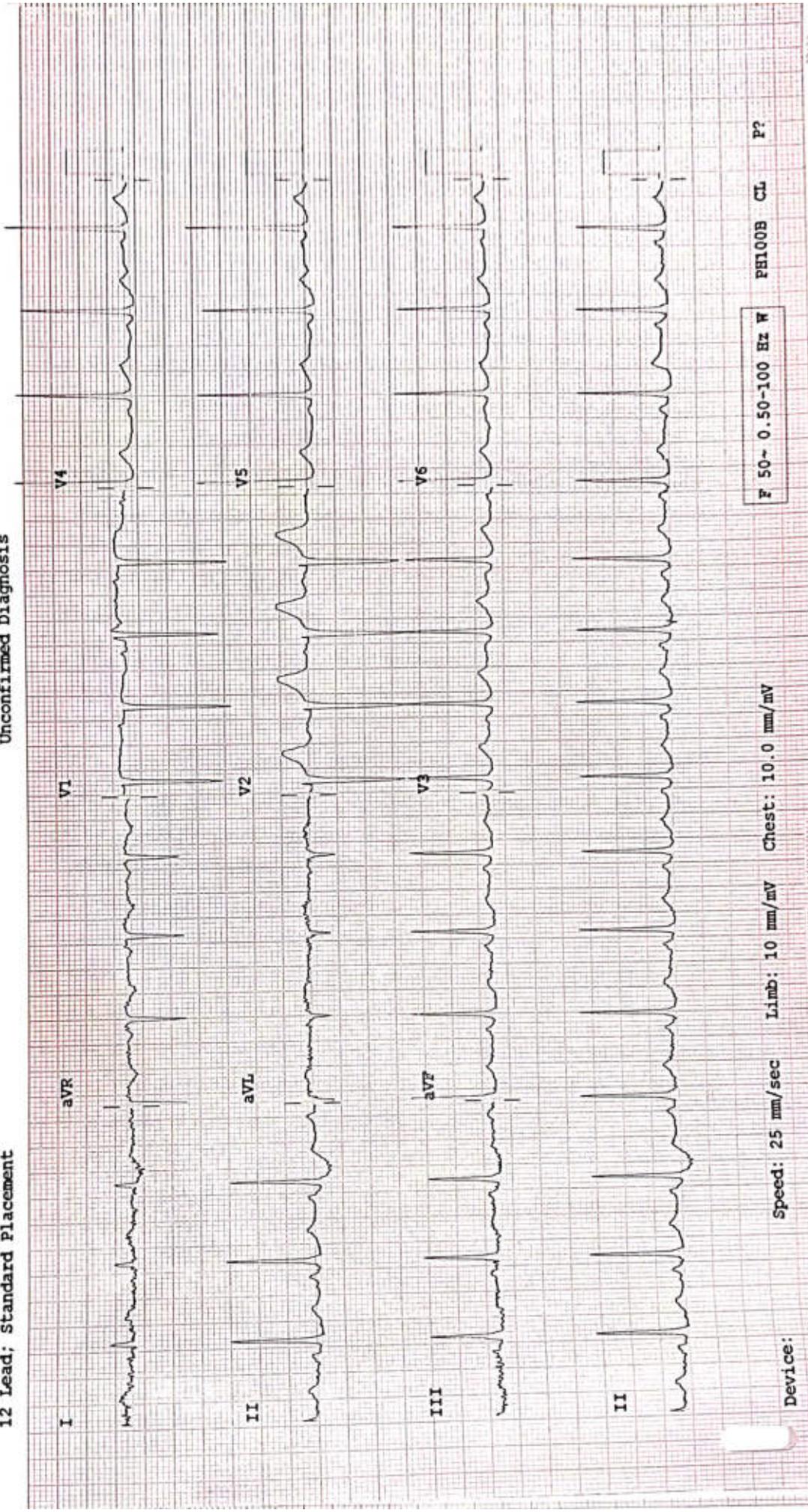
PR 141
 QRSD 70
 QT 353
 QTC 442

--AXIS--
 P 69
 QRS 77
 T 30

12 Lead; Standard Placement

- ABNORMAL ECG -

Unconfirmed Diagnosis



F 50~ 0.50-100 Hz W PBI00B CL P?

Speed: 25 mm/sec Limb: 10 mm/mV Chest: 10.0 mm/mV

Device:

RADIOLOGY REPORT

Reg. No.	77966	Ref. Dr.	SELF
Name	MRS. PINKEE KUMARI	Study	USG WHOLE ABDOMEN
Age & Sex	32Y /F	Reporting Date	24.02.2024

USG WHOLE ABDOMEN

- LIVER** : Liver is normal in size, shape & echotexture. No obvious focal lesion is seen. IHBR are not dilated.
- GALL BLADDER** : GB is well distended. No obvious calculus or mass lesion is seen. The wall thickness is normal.
- CBD** : CBD is normal in course & caliber.
- PV** : PV is normal in course & caliber.
- PANCREAS** : Pancreas is normal in size, shape & echotexture. Peripancreatic soft tissues appear normal. MPD is not dilated.
- SPLEEN** : Spleen is normal in shape, size & echotexture. It measures 7.5cm in size.
- KIDNEYS** : The right kidney measures 10.4 x 3.1cm. The left kidney measures 10.2 x 4cm. Both kidneys are normal in shape, size & position. The pelvicalyceal system is normal. Corticomedullary differentiation is maintained. No focal lesion is seen.
- URINARY BLADDER** : Urinary bladder is well distended. No obvious calculus or mass lesion is seen. The wall thickness is normal.
- UTERUS** : Uterus is normal in size, shape & echotexture. It measures 10.3 x 3 x 4.2cm. Endometrium is central and measures 5mm.
- OVARIES** : The right ovary measures 3.6 x 1.1cm. The left ovary measures 2.2 x 1.7cm. Both ovaries are normal in shape, size & position.
- OTHERS** : No ascites or retroperitoneal lymphadenopathy is seen.
- IMPRESSION** : • No significant abnormality detected.

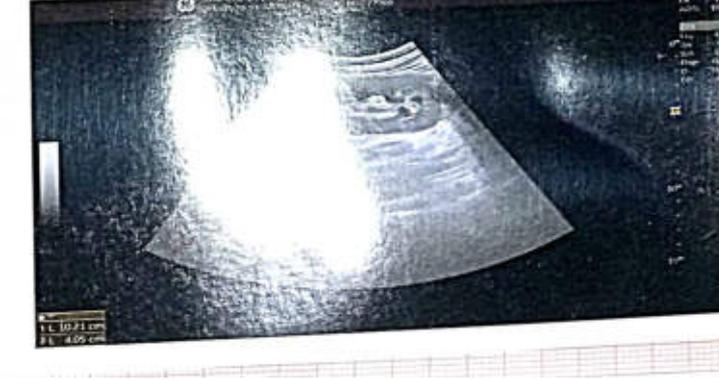



Dr. VAISHALI PATEL
MBBS, DNB (Radio-diagnosis)
Consultant Radiologist

24 HOUR EMERGENCY

©AHL/D/0069/4180/December/23

"KEEP THE REPORTS CAREFULLY AND BRING THEM ALONG DURING YOUR NEXT VISIT TO OUR HOSPITAL"





FINAL REPORT

Name : MRS. PINKEE KUMARI
Reg. No. : FEB24-77966
Age / Sex : 32 Y 4 M 14 D / Female
Doctor : Self-Walkin
Pat. Type : Mediwheel



Collection Time : 24-02-2024 09:08:50
Receiving Time : 24-02-2024 09:10:21
Reporting Time : 24-02-2024 12:49:02
Publish Time : 24-02-2024 1:36 pm

Test Name	Result	Flag	Unit	Reference Range
-----------	--------	------	------	-----------------

Biochemistry

Creatinine, Serum
Method: Enzymatic
Creatinine, Serum

0.6

Machine Name: XL640
mg/dl 0.6-1.4

Uric Acid, Serum
Method: Enzymatic
Uric Acid, Serum

4.4

Machine Name: XL640
mg/dl 3.4-7.0

Blood Urea Nitrogen (BUN)
Method: Calculated
Blood Urea Nitrogen (BUN)

7.75

Machine Name: XL640
mg/dl 07-21

Fasting Blood Glucose, Plasma
Method: GOD-POD
Fasting Blood Glucose, Plasma

83.0

Machine Name: XL640
mg/dl 70-110

LIPID PROFILE, SERUM
Method: Spectrophotometry
Triglycerides (Enzymatic)

80.0

Machine Name: XL640
mg/dl Normal: <150
Borderline-high:
150-199 High risk
200-499
Very high risk >500
<200 No risk 200-239
Moderate
risk >240 High risk
0-30
mg/dl
H mg/dl <40 High Risk ; >60 No Risk

Cholesterol, Total (CHOD/PAP)

201.8

VLDL Cholesterol (Calculated)

16

HDL Cholesterol (Enzymatic)

69.0



DR N N SINGH
MD (PATHOLOGY)

Condition of Laboratory Testing & Reporting
(1) It is presumed that the test(s) performed are on the specimen(s) /Sample(s) belonging to the patient named or identified and the verification of the particulars have been carried out by the patient or his/her representative at the point of availability of the specimen(s) for laboratory investigations are only to facilitate in arriving at diagnosis and should be clinically correlated. (2) These are not valid for medico-legal purposes. (3) Test requested might not be performed due to following Reason: (a) Specimen received is insufficient or inappropriate. (b) haemolysed/clotted/leaky etc. (c) incorrect specimen type for requested test. (d) Specimen quality is unsatisfactory. (e) There is a discrepancy between the label on the specimen container and the Name on the test requisition form. (5) The Results of the Test May vary from lab and also from time to time for the same patient. (6) The results of a laboratory test are dependent on the quality of the sample as well as the assay technology. (7) In case of queries or unexpected test results please call at +91 9297862282, Email-labasarfi@gmail.com

24 HOUR EMERGENCY

© AHL/D/0066/4197/Jan/24

"KEEP THE REPORTS CAREFULLY AND BRING THEM ALONG DURING YOUR NEXT VISIT TO OUR HOSPITAL"



FINAL REPORT

Name : MRS. PINKEE KUMARI
Reg. No. : FEB24-77966
Age / Sex : 32 Y 4 M 14 D / Female
Doctor : Self-Walkin
Pat. Type : Mediwheel



Collection Time : 24-02-2024 09:08:50
Receiving Time : 24-02-2024 09:10:21
Reporting Time : 24-02-2024 12:49:02
Publish Time : 24-02-2024 1:36 pm

Test Name	Result	Flag	Unit	Reference Range
LDL Cholesterol (Calculated)	116.8	H	mg/dl	Optimum:<100 Above optimum:<130; Moderate risk:130-159; High risk:>160
Cholesterol Total : HDL Ratio (Calculated)	2.92		mg/dl	1.2-6.0
GLYCOCYLATED HEMOGLOBIN (HbA1C), BLOOD				
<i>Method : HPLC / Nephelometry</i>				
HbA1C	5.4		%	4.4-6.2
Estimated average glucose (eAG)	108.28		mg/dl	

Machine Name: BIO-RAD, D-10 / MISPA



DR N N SINGH
MD (PATHOLOGY)

Condition of Laboratory Testing & Reporting

(1) It is presumed that the test(s) performed are on the specimen(s) / Sample(s) belonging to the patient named or identified and the verification of the particulars have been carried out by the patient or his/her representative at the time of providing the specimen(s) for the test(s). (2) Laboratory investigations are only tool to facilitate in arriving at diagnosis and should be clinically correlated. (3) Test results are not valid for medico-legal purposes. (4) Test requested might not be performed due to following Reason: (a) Specimen received is insufficient or inappropriate. (haemolysed/clotted/serum etc.) (b) Incorrect specimen type for requested test. (c) Specimen quality is unsatisfactory. (d) There is a discrepancy between the label on the specimen container and the Name on the test requisition form. (5) The Results of the Test May vary from lab and also from time to time for the same patient. (6) The results of a laboratory test are dependent on the quality of the sample as well as the assay technology. (7) In case of queries or unexpected test results please call at +91 9297662282, Email: lab@asarfi@gmail.com

24 HOUR EMERGENCY

© AHL/D/0066/4197/Jan/24

"KEEP THE REPORTS CAREFULLY AND BRING THEM ALONG DURING YOUR NEXT VISIT TO OUR HOSPITAL"



FINAL REPORT

Name : MRS. PINKEE KUMARI
Reg. No. : FEB24-77966
Age / Sex : 32 Y 4 M 14 D / Female
Doctor : Self-Walkin
Pat. Type : Mediwheel



Collection Time : 24-02-2024 09:08:50
Receiving Time : 24-02-2024 09:10:21
Reporting Time : 24-02-2024 12:49:02
Publish Time : 24-02-2024 1:36 pm

Test Name	Result	Flag	Unit	Reference Range
Liver Function Test (LFT)				
Method: Spectrophotometry				Machine Name: XL-640
Bilirububin Total (Diazo)	0.7		mg/dl	0.3-1.2
Bilirububin Direct (Diazo)	0.3	H	mg/dl	0.00-0.2
Bilirububin Indirect (Calculated)	0.4		mg/dl	0.00-1.0
SGPT (IFCC without PDP)	23.0		U/L	7-50
SGOT (IFCC without PDP)	32.0		U/L	5-45
Alkaline Phosphate (PNP AMP Kinetic)	512.3	H	U/L	70-306
GGT (Enzymatic)	12.0		U/L	0-55
Protein Total (Biuret)	8.0		g/dl	6.4-8.3
Albumin (BCG)	4.6		g/dl	3.5-5.2
Globulin (Calculated)	3.4		g/dl	2.3-3.5
A : G Ratio (Calculated)	1.35			0.8-2.0



DR N N SINGH
MD (PATHOLOGY)

Condition of Laboratory Testing & Reporting

(1) It is presumed that the test(s) performed are on the specimen(s) / Sample(s) belonging to the patient named or identified and the verification of the particulars have been carried out by the patient or his/her representative at the point of collection of the specimen(s). (2) Laboratory investigations are only tool to facilitate in arriving at diagnosis and should be clinically correlated. (3) Results are not valid for medico legal Purposes. (4) Test requested might not be performed due to following Reason: (a) Specimen received is insufficient or inappropriate. (haemolysed/clotted/lipemic etc.) (b) Incorrect specimen type for requested test. (c) Specimen quality is unsatisfactory. (d) There is a discrepancy between the label on the specimen container and the Name on the test requisition form. (5) The Results of the Test May vary from lab and also from time to time for the same patient. (6) The results of a laboratory test are dependent on the quality of the sample as well as the assay technology. (7) In case of queries or unexpected test results please call at +91 9297862282, Email: labasarfi@gmail.com

24 HOUR EMERGENCY

© AHL/D/0066/4197/Jan/24

"KEEP THE REPORTS CAREFULLY AND BRING THEM ALONG DURING YOUR NEXT VISIT TO OUR HOSPITAL"



FINAL REPORT

Name : MRS. PINKEE KUMARI
Reg. No. : FEB24-77966
Age / Sex : 32 Y 4 M 14 D / Female
Doctor : Self-Walkin
Pat. Type : Mediwheel



Collection Time : 24-02-2024 09:08:50
Receiving Time : 24-02-2024 09:10:21
Reporting Time : 24-02-2024 12:49:02
Publish Time : 24-02-2024 1:36 pm

Test Name	Result	Flag	Unit	Reference Range
-----------	--------	------	------	-----------------

Clinical Pathology



DR N N SINGH
MD (PATHOLOGY)

Condition of Laboratory Testing & Reporting

(1) It is presumed that the test(s) performed are on the specimen(s) /Sample(s) belonging to the patient named or identified and the verification of the particulars have been carried out by the patient or his/her representative. (2) Laboratory investigations are only tool to facilitate in arriving at diagnosis and should be clinically correlated. (3) Test results are not valid for medico legal Purposes. (4) Test requested might not be performed due to following Reason: (a) Specimen received is insufficient or inappropriate. (haemolysed/clotted/epemic etc) (b) Incorrect specimen type for requested test. (c) Specimen quality is unsatisfactory. (d) There is a discrepancy between the label on the specimen container and the Name on the test requisition form. (5) The Results of the Test May vary from lab and also from time to time for the same patient. (6) The results of a laboratory test are dependent on the quality of the sample as well as the assay technology. (7) In case of queries or unexpected test results please call at +91 9297862282, Email-habasarfi@gmail.com

24 HOUR EMERGENCY

© AHL/D/0066/4197/Jan/24

"KEEP THE REPORTS CAREFULLY AND BRING THEM ALONG DURING YOUR NEXT VISIT TO OUR HOSPITAL"



FINAL REPORT



Collection Time : 24-02-2024 09:08:50
Receiving Time : 24-02-2024 09:10:21
Reporting Time : 24-02-2024 12:49:02
Publish Time : 24-02-2024 1:36 pm

Name : MRS. PINKEE KUMARI
Reg. No. : FEB24-77966
Age / Sex : 32 Y 4 M 14 D / Female
Doctor : Self-Walkin
Pat. Type : Mediwheel

Test Name	Result	Flag	Unit	Reference Range
Routine Urine Examination; Urine				
<i>Method : Microscopic</i>		<i>Machine Name: Microscope</i>		
Leukocytes	NEGATIVE			
Appearance	CLEAR			
Colour	STRAW			
Volume	20		ml.	
Protiens	NEGATIVE			
Glucose	NEGATIVE			
PH	6.0			
Specific Gravity	1.010			
Bilirubin	NEGATIVE			
Ketone Bodies	NEGATIVE			
Bile Salts	XX			
Bile Pigments	XX			
Nitrite	NEGATIVE			
Pus Cells	1-2		/hpf.	
Epithelial Cells	4-5		/hpf.	
R.B.C.	NIL		/hpf.	
Casts	NOT SEEN		/hpf.	



DR N N SINGH
MD (PATHOLOGY)

Condition of Laboratory Testing & Reporting

(1) It is presumed that the test(s) performed are on the specimen(s) / Sample(s) belonging to the patient named or identified and the verification of the particulars have been carried out by the patient or his/her representative. (2) The results of the laboratory investigations are only tool to facilitate in arriving at diagnosis and should be clinically correlated. (3) The results are not valid for medico legal Purposes. (4) Test requested might not be performed due to following Reason, (a) Specimen received is insufficient or inappropriate (haemolysed/clotted/leptic etc.) (b) Incorrect specimen type for requested test. (c) Specimen quality is unsatisfactory. (d) There is a discrepancy between the label on the specimen container and the Name on the test requisition form. (5) The Results of the Test May vary from lab and also from time to time for the same patient. (6) The results of a laboratory test are dependent on the quality of the sample as well as the assay technology. (7) In case of queries or unexpected test results please call at +91 9297862282, Email: habasarf@gmail.com

24 HOUR EMERGENCY

© AHL/D/0066/4197/Jan/24

"KEEP THE REPORTS CAREFULLY AND BRING THEM ALONG DURING YOUR NEXT VISIT TO OUR HOSPITAL"



FINAL REPORT

Name : MRS. PINKEE KUMARI
Reg. No. : FEB24-77966
Age / Sex : 32 Y 4 M 14 D / Female
Doctor : Self-Walkin
Pat. Type : Mediwheel



Collection Time : 24-02-2024 09:08:50
Receiving Time : 24-02-2024 09:10:21
Reporting Time : 24-02-2024 12:49:02
Publish Time : 24-02-2024 1:36 pm

Test Name	Result	Flag	Unit	Reference Range
Crystals	NOT SEEN		/hpf.	
Protein:Creatinine Ratio; Urine				
<i>Method: Immunoturbidimetry, Spectrophotomet</i>				
Protein	13.0		mg/L	
Creatinine	12.8		mg/dl	
PCR	1.02		mg/g	0-0.5




DR N N SINGH
MD (PATHOLOGY)

Condition of Laboratory Testing & Reporting

(1) It is presumed that the test(s) performed are on the specimen(s) (Sample(s) belonging to the patient named or identified and the verification of the particulars have been carried out by the patient or his/her representative in the presence of the laboratory staff. (2) Laboratory investigations are only tool to facilitate in arriving at diagnosis and should be clinically correlated. (3) Results are not valid for medico-legal purposes. (4) Test requested might not be performed due to following Reason: (a) Specimen received is insufficient or inappropriate, (haemolysed/clotted/peptic etc.) (b) incorrect specimen type for requested test. (c) Specimen quality is unsatisfactory. (d) There is a discrepancy between the label on the specimen container and the Name on the test requisition form. (5) The Results of the Test May vary from lab and also from time to time for the same patient. (6) The results of a laboratory test are dependent on the quality of the sample as well as the assay technology. (7) In case of queries or unexpected test results please call at +91 8297862282, Email-labasarfi@gmail.com

24 HOUR EMERGENCY

© AHL/D/0066/4197/Jan/24

"KEEP THE REPORTS CAREFULLY AND BRING THEM ALONG DURING YOUR NEXT VISIT TO OUR HOSPITAL"



FINAL REPORT

Name : MRS. PINKEE KUMARI
Reg. No. : FEB24-77966
Age / Sex : 32 Y 4 M 14 D / Female
Doctor : Self-Walkin
Pat. Type : Mediwheel



Collection Time : 24-02-2024 09:08:50
Receiving Time : 24-02-2024 09:10:21
Reporting Time : 24-02-2024 12:49:02
Publish Time : 24-02-2024 1:36 pm

Test Name	Result	Flag	Unit	Reference Range
Haematology				
BLOOD GROUP, ABO & RH TYPING				
<i>Method: Agglutination</i>				
ABO GROUP	B	.	.	0-0
RH TYPING	POSITIVE	.	.	0-0
ESR (Erythrocyte Sedimentaion Rate)				
<i>Method: Westergren</i>				
ESR	29	H	mm/hr	0-10

Machine Name: VES-MATIC 20



DR N N SINGH
MD (PATHOLOGY)

Condition of Laboratory Testing & Reporting

(1) It is presumed that the test(s) performed are on the specimen(s) / Sample(s) belonging to the patient named or identified and the verification of the particulars have been carried out by the patient or his/her representative at the point of generation of the report. (2) Laboratory investigations are only tool to facilitate in arriving at diagnosis and should be clinically correlated. (3) Results are not valid for legal purposes. (4) Test requested might not be performed due to following Reason: (a) Specimen received is insufficient or inappropriate. (haemolysed/clotted/serum etc.) (b) incorrect specimen type for requested test. (c) Specimen quality is unsatisfactory. (d) There is a discrepancy between the label on the specimen container and the Name on the test requisition form. (5) The Results of the Test May vary from lab and also from time to time for the same patient. (6) The results of a laboratory test are dependent on the quality of the sample as well as the assay technology. (7) In case of queries or unexpected test results please call at +91 9297862262, Email-lab@asarfi@gmail.com

24 HOUR EMERGENCY

© AHL/D/0066/4197/Jan/24

"KEEP THE REPORTS CAREFULLY AND BRING THEM ALONG DURING YOUR NEXT VISIT TO OUR HOSPITAL"



FINAL REPORT

Name : MRS. PINKEE KUMARI
Reg. No. : FEB24-77966
Age / Sex : 32 Y 4 M 14 D / Female
Doctor : Self-Walkin
Pat. Type : Mediwheel



Collection Time : 24-02-2024 09:08:50
Receiving Time : 24-02-2024 09:10:21
Reporting Time : 24-02-2024 12:49:02
Publish Time : 24-02-2024 1:36 pm

Test Name	Result	Flag	Unit	Reference Range
Nature of Material : EDTA Blood Sample				
Complete Blood Count (CBC)				
<i>Method :</i> Electronical Impedence				
<i>Machine Name:</i> Sysmex 6 part				
Hemoglobin (Photometry)	11.0	L	g/dl	13-18
PCV (Calculated)	32.6	L	%	40-50
MCH (Calculated)	33.8	H	Pg	27-31
MCHC (Calculated)	33.7		g/dl	31.5-35.5
Red Cell Distribution Width (RDW) (Electrical Impedence)	15.0	H	%	11.6-14
Total Leukocyte Count (TLC) (Electrical Impedence)	7,400		/cu-mm	4000-11000
RBC Count (Electrical Impedence)	3.25	L	million/mm ³	4.5-5.5
Mean Corpuscular Volume (MCV) (Electrical Impedence)	100.3		fL	83-101
Platelet Count (Electrical Impedence)	1.82		lakhs/cumm	1.5-4.5
Neutrophils (VCS Technology)	57		%	55-75
Lymphocytes (VCS Technology)	38	H	%	15-30
Eosinophils (VCS Technology)	00	L	%	1-6
Monocytes (VCS Technology)	05		%	2-10
Basophils (VCS Technology)	00		%	0-1



DR N N SINGH
MD (PATHOLOGY)

Condition of Laboratory Testing & Reporting

(1) It is presumed that the test(s) performed are on the specimen(s) / Sample(s) belonging to the patient named or identified and the verification of the particulars have been carried out by the patient or his/her representative. (2) The results of the test(s) are for information only and are not to be used for legal purposes. (3) Laboratory investigations are only to facilitate in arriving at diagnosis and should be clinically correlated. (4) Test requested might not be performed due to following Reason: (a) Specimen received is insufficient or inappropriate. (haemolysed/diluted/lipemic etc.) (b) Incorrect specimen type for requested test. (c) Specimen quality is unsatisfactory. (d) There is a discrepancy between the label on the specimen container and the Name on the test requisition form. (5) The Results of the Test May vary from lab and also from time to time for the same patient. (6) The results of a laboratory test are dependent on the quality of the sample as well as the assay technology. (7) In case of queries or unexpected test results please call at +91 9297862282, Email- labasarfi@gmail.com

24 HOUR EMERGENCY

© AHL/D/0066/4197/Jan/24

"KEEP THE REPORTS CAREFULLY AND BRING THEM ALONG DURING YOUR NEXT VISIT TO OUR HOSPITAL"



MC-5939

FINAL REPORT

Name : MRS. PINKEE KUMARI
Reg. No. : FEB24-77966
Age / Sex : 32 Y 4 M 14 D / Female
Doctor : Self-Walkin
Pat. Type : Mediwheel



Collection Time : 24-02-2024 09:08:50
Receiving Time : 24-02-2024 09:10:21
Reporting Time : 24-02-2024 12:49:02
Publish Time : 24-02-2024 1:36 pm

Test Name	Result	Flag	Unit	Reference Range
-----------	--------	------	------	-----------------

Immunology and Serology

THYROID PROFILE, TOTAL, SERUM

Method: ECLIA

T3, Total	1.20		ng/ml	0.8-2.0
T4, Total	6.80		µg/dL	5.10-14.10
TSH (Ultrasensitive)	1.91		mIU/mL	0.27-4.2

Machine Name: Vitros ECI



DR N N SINGH
MD (PATHOLOGY)

Condition of Laboratory Testing & Reporting

(1) It is presumed that the test(s) performed are on the specimen(s) / Sample(s) belonging to the patient named or identified and the verification of the particulars have been carried out by the patient or his/her authorized representative. (2) Laboratory investigations are only tool to facilitate in arriving at diagnosis and should be clinically correlated. (3) Results are not valid for medico-legal purposes. (4) Test requested might not be performed due to following Reason: (a) Specimen received is insufficient or inappropriate, (haemolysed/clotted/lipemic etc.) (b) incorrect specimen type for requested test. (c) Specimen quality is unsatisfactory. (d) There is a discrepancy between the label on the specimen container and the Name on the test requisition form. (5) The Results of the Test May vary from lab and also from time to time for the same patient. (6) The results of a laboratory test are dependent on the quality of the sample as well as the assay technology (7) In case of queries or unexpected test results please call at +91 9297862282, Email: labasarfi@gmail.com

24 HOUR EMERGENCY

© AHL/D/0066/4197/Jan/24

"KEEP THE REPORTS CAREFULLY AND BRING THEM ALONG DURING YOUR NEXT VISIT TO OUR HOSPITAL"



MC-5939

FINAL REPORT

Name : MRS. PINKEE KUMARI
Reg. No. : FEB24-77966
Age / Sex : 32 Y 4 M 17 D / Female
Doctor : Self-Walkin
Pat. Type : Mediwheel



Collection Time : 24-02-2024 09:08:50
Receiving Time : 24-02-2024 09:10:20
Reporting Time : 26-02-2024 11:42:36
Publish Time : 27-02-2024 3:50 pm

Test Name	Result	Flag	Unit	Reference Range
-----------	--------	------	------	-----------------

Microbiology

Culture & Sensitivity (Urine)

Method : vitek 2 compact

Machine Name: vitek 2 compact

Organism Isolated

NO GROWTH OF ANY ORGANISM



DR N N SINGH
MD (PATHOLOGY)

This Document is not valid for Medico-Legal purposes.

Page 10 of 10

Condition of Laboratory Testing & Report (1) It is presumed that the test(s) performed are on the specimen(s) / Sample(s) belonging to the patient named or identified and the verification of the particulars have been carried out by the patient or his/her representative at the point of generation of the said specimen(s) / Sample(s) (2) Laboratory investigations are only tool to facilitate in arriving at diagnosis and should be clinically correlated. (3) Tests results are not valid for medico-legal Purposes. (4) Test requested might not be performed due to following Reason. (a) Specimen received is insufficient or inappropriate. (haemolysed/clotted/lipemic etc) (b) incorrect specimen type for requested test. (c) Specimen quality is unsatisfactory. (d) There is a discrepancy between the label on the specimen container and the Name on the test requisition form. (5) The Results of the Test May vary from lab and also from time to time for the same patient. (6) The results of a laboratory test are dependent on the quality of the sample as well as the assay technology. (7) In case of queries or unexpected test results please call at +91 9297862282, Email-labasarfi@gmail.com

24 HOUR EMERGENCY

© AHL/D/0066/4197/Jan/24

"KEEP THE REPORTS CAREFULLY AND BRING THEM ALONG DURING YOUR NEXT VISIT TO OUR HOSPITAL"