







 Age/Gender
 : 36 Y 0 M 27 D/M

 UHID/MR No
 : CASR.0000182517

 Visit ID
 : CASROPV212116

Ref Doctor : Dr.SELF

Emp/Auth/TPA ID : 177762/23S177762100067548E

Collected : 07/Sep/2023 09:19AM

Received : 07/Sep/2023 03:38PM Reported : 07/Sep/2023 05:44PM

Status : Final Report

Sponsor Name : ARCOFEMI HEALTHCARE LIMITED

DEPARTMENT OF HAEMATOLOGY					
ARCOFEMI - MEDIWHEEL - F	ARCOFEMI - MEDIWHEEL - FULL BODY ANNUAL PLUS MALE - 2D ECHO - PAN INDIA - FY2324				
Test Name	Result	Unit	Bio. Ref. Range	Method	

HAEMOGLOBIN	15.3	g/dL	13-17	Spectrophotometer
PCV	44.00	%	40-50	Electronic pulse & Calculation
RBC COUNT	4.87	Million/cu.mm	4.5-5.5	Electrical Impedence
MCV	90.4	fL	83-101	Calculated
MCH	31.4	pg	27-32	Calculated
MCHC	34.8	g/dL	31.5-34.5	Calculated
R.D.W	13	%	11.6-14	Calculated
TOTAL LEUCOCYTE COUNT (TLC)	6,020	cells/cu.mm	4000-10000	Electrical Impedance
DIFFERENTIAL LEUCOCYTIC COUNT (D	DLC)			
NEUTROPHILS	68	%	40-80	Electrical Impedance
LYMPHOCYTES	21	%	20-40	Electrical Impedance
EOSINOPHILS	1	%	1-6	Electrical Impedance
MONOCYTES	10	%	2-10	Electrical Impedance
BASOPHILS	0	%	<1-2	Electrical Impedance
ABSOLUTE LEUCOCYTE COUNT				
NEUTROPHILS	4093.6	Cells/cu.mm	2000-7000	Electrical Impedance
LYMPHOCYTES	1264.2	Cells/cu.mm	1000-3000	Electrical Impedance
EOSINOPHILS	60.2	Cells/cu.mm	20-500	Electrical Impedance
MONOCYTES	602	Cells/cu.mm	200-1000	Electrical Impedance
PLATELET COUNT	231000	cells/cu.mm	150000-410000	Electrical impedend
ERYTHROCYTE SEDIMENTATION RATE (ESR)	5	mm at the end of 1 hour	0-15	Modified Westergre

RBC NORMOCYTIC NORMOCHROMIC

WBC WITHIN NORMAL LIMITS

PLATELETS ARE ADEQUATE ON SMEAR

NO HEMOPARASITES SEEN

IMPRESSION: NORMOCYTIC NORMOCHROMIC BLOOD PICTURE

Page 1 of 14





 $This test has been performed at Apollo \ Health \ \& \ Lifestyle \ Ltd, \ Global \ Reference \ Laboratory, Hyderabad$

A-12, # 1-9-71/A/12/b, Rishab Heights, Rukminipuri Housing Colony, A S Rao Nagar, Hyderabad, Telangana, India - 500062











: Mr.CHAITHANYA SHARMA DESHPAT

Age/Gender

: 36 Y 0 M 27 D/M : CASR.0000182517

UHID/MR No Visit ID

: CASROPV212116

Ref Doctor

: Dr.SELF

Emp/Auth/TPA ID

: 177762/23S177762100067548E

Collected

: 07/Sep/2023 09:19AM

Received

: 07/Sep/2023 03:38PM

Reported Status

: 07/Sep/2023 06:41PM : Final Report

Sponsor Name

: ARCOFEMI HEALTHCARE LIMITED

DEPARTMENT OF HAEMATOLOGY				
ARCOFEMI - MEDIWHEEL - FULL BODY ANNUAL PLUS MALE - 2D ECHO - PAN INDIA - FY2324				
Test Name Result Unit Bio. Ref. Range Method				

BLOOD GROUP ABO AND RH FACTOR,	WHOLE BLOOD EDTA	
BLOOD GROUP TYPE	0	Microplate technology
Rh TYPE	Positive	Microplate technology

Page 2 of 14





SIN No:BED230215167

Regd. Office: 1-10-60/62, Ashoka Raghupathi Chambers, 5th Floor, Begumpet, Hyderabad, Telangana - 500 016 | www.apollohl.com | Email ID: enquiry@apollohl.com, Ph No: 040-4904 7777, Fax No: 4904 7744

A-12, # 1-9-71/A/12/b, Rishab Heights, Rukminipuri Hot A S Rao Nagar, Hyderabad, Telangana, India - 500062











: Mr.CHAITHANYA SHARMA DESHPAT

Age/Gender

: 36 Y 0 M 27 D/M

UHID/MR No

: CASR.0000182517

Visit ID Ref Doctor

: CASROPV212116

: Dr.SELF

Emp/Auth/TPA ID

: 177762/23S177762100067548E

Collected

: 07/Sep/2023 09:19AM

Received

: 07/Sep/2023 04:06PM

Reported

: 07/Sep/2023 06:49PM

Status

: Final Report

Sponsor Name

: ARCOFEMI HEALTHCARE LIMITED

DEPARTMENT OF BIOCHEMISTRY						
ARCOFEMI - MEDIWHEEL - F	ARCOFEMI - MEDIWHEEL - FULL BODY ANNUAL PLUS MALE - 2D ECHO - PAN INDIA - FY2324					
Test Name Result Unit Bio. Ref. Range Method						

GLUCOSE, FASTING, NAF PLASMA 90 mg/dL 70-100 GOD - POD

Comment:

As per American Diabetes Guidelines, 2023

Fasting Glucose Values in mg/dL	Interpretation
70-100 mg/dL	Normal
100-125 mg/dL	Prediabetes
≥126 mg/dL	Diabetes
<70 mg/dL	Hypoglycemia

Note:

- 1. The diagnosis of Diabetes requires a fasting plasma glucose of > or = 126 mg/dL and/or a random / 2 hr post glucose value of > or = 200 mg/dL on at least 2 occasions.
- $2. \ Very \ high \ glucose \ levels \ (>\!\!450 \ mg/dL \ in \ adults) \ may \ result \ in \ Diabetic \ Ketoacidosis \ \& \ is \ considered \ critical.$

GLUCOSE, POST PRANDIAL (PP), 2	104	mg/dL	70-140	HEXOKINASE	
HOURS , SODIUM FLUORIDE PLASMA (2					
HR)					

Comment:

It is recommended that FBS and PPBS should be interpreted with respect to their Biological reference ranges and not with each other.

Conditions which may lead to lower postprandial glucose levels as compared to fasting glucose levels may be due to reactive hypoglycemia, dietary meal content, duration or timing of sampling after food digestion and absorption, medications such as insulin preparations, sulfonylureas, amylin analogues, or conditions such as overproduction of insulin.

Ref: Marks medical biochemistry and clinical approach

HBA1C, GLYCATED HEMOGLOBIN,	5.4	%	HPLC
WHOLE BLOOD EDTA			

Page 3 of 14











 Age/Gender
 : 36 Y 0 M 27 D/M

 UHID/MR No
 : CASR.0000182517

 Visit ID
 : CASROPV212116

Ref Doctor : Dr.SELF

Emp/Auth/TPA ID : 177762/23S177762100067548E

Collected : 07/Sep/2023 09:19AM

Received : 07/Sep/2023 04:06PM Reported : 07/Sep/2023 06:49PM

Status : Final Report

Sponsor Name : ARCOFEMI HEALTHCARE LIMITED

DEPARTMENT OF BIOCHEMISTRY					
ARCOFEMI - MEDIWHEEL - FULL BODY ANNUAL PLUS MALE - 2D ECHO - PAN INDIA - FY2324					
Test Name Result Unit Bio. Ref. Range Method					
ESTIMATED AVERAGE GLUCOSE (eAG) , WHOLE BLOOD EDTA	108	mg/dL		Calculated	

Comment:

Reference Range as per American Diabetes Association (ADA) 2023 Guidelines:

REFERENCE GROUP	HBA1C %
NON DIABETIC	<5.7
PREDIABETES	5.7 – 6.4
DIABETES	≥ 6.5
DIABETICS	
EXCELLENT CONTROL	6 – 7
FAIR TO GOOD CONTROL	7 – 8
UNSATISFACTORY CONTROL	8 - 10
POOR CONTROL	>10

Note: Dietary preparation or fasting is not required.

- 1. HbA1C is recommended by American Diabetes Association for Diagnosing Diabetes and monitoring Glycemic Control by American Diabetes Association guidelines 2023.
- 2. Trends in HbA1C values is a better indicator of Glycemic control than a single test.
- 3. Low HbA1C in Non-Diabetic patients are associated with Anemia (Iron Deficiency/Hemolytic), Liver Disorders, Chronic Kidney Disease. Clinical Correlation is advised in interpretation of low Values.
- 4. Falsely low HbA1c (below 4%) may be observed in patients with clinical conditions that shorten erythrocyte life span or decrease mean erythrocyte age. HbA1c may not accurately reflect glycemic control when clinical conditions that affect erythrocyte survival are present.
- 5. In cases of Interference of Hemoglobin variants in HbA1C, alternative methods (Fructosamine) estimation is recommended for Glycemic Control

A: HbF >25%

B: Homozygous Hemoglobinopathy.

(Hb Electrophoresis is recommended method for detection of Hemoglobinopathy)

Page 4 of 14











Age/Gender : 36 Y 0 M 27 D/M UHID/MR No : CASR.0000182517 Visit ID : CASROPV212116

Ref Doctor : Dr.SELF

Emp/Auth/TPA ID : 177762/23S177762100067548E Collected : 07/Sep/2023 09:19AM

Received : 07/Sep/2023 04:06PM Reported : 07/Sep/2023 06:49PM

: Final Report Status

Sponsor Name : ARCOFEMI HEALTHCARE LIMITED

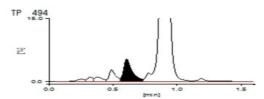
DEPARTMENT OF BIOCHEMISTRY					
ARCOFEMI - MEDIWHEEL - FULL BODY ANNUAL PLUS MALE - 2D ECHO - PAN INDIA - FY2324					
Test Name	Test Name Result Unit Bio. Ref. Range Method				

Chromatogram Report

HLC723G8 2023-09-07 18:35:27 EDT230082187 ID Sample No. Patient ID 09070115 SL 0002 - 03

CALIB	Y	=1. 1210)	(+ 0.7280
Name	%	Time	Area
A1A	0.4	0. 25	7. 99
A1B	0.6	0.32	10.02
F	0.8	0.38	13.80
LA1C+	1.6	0.49	29. 10
SA1C	5.4	0.61	74.82
AO H-VO	93. 2	0.89	1663. 98
H-V1 H-V2			
	_	_	


Total Area 1799.71 HbA1c 5.4 % IFCC 36 mol/mol HbA1 6.4 % HbF 0.8 %



07-09-2023 18:35:28 APOLLO

APOLLO DIAGNOSTICS GLOBAL BALANAGER







1/1









Age/Gender : 36 Y 0 M 27 D/M

UHID/MR No : CASR.0000182517

Visit ID : CASROPV212116

Visit ID : CASROPV212116
Ref Doctor : Dr.SELF

Emp/Auth/TPA ID : 177762/23S177762100067548E

Collected : 07/Sep/2023 09:19AM

Received : 07/Sep/2023 03:52PM Reported : 07/Sep/2023 06:59PM

Status : Final Report

Sponsor Name : ARCOFEMI HEALTHCARE LIMITED

DEPARTMENT OF BIOCHEMISTRY					
ARCOFEMI - MEDIWHEEL - FULL BODY ANNUAL PLUS MALE - 2D ECHO - PAN INDIA - FY2324					
Test Name Result Unit Bio. Ref. Range Method					

174	mg/dL	<200	CHO-POD
206	mg/dL	<150	GPO-POD
34	mg/dL	40-60	Enzymatic Immunoinhibition
140	mg/dL	<130	Calculated
98.8	mg/dL	<100	Calculated
41.2	mg/dL	<30	Calculated
5.12		0-4.97	Calculated
	206 34 140 98.8 41.2	206 mg/dL 34 mg/dL 140 mg/dL 98.8 mg/dL 41.2 mg/dL	206 mg/dL <150 34 mg/dL 40-60 140 mg/dL <130

Comment:

Reference Interval as per National Cholesterol Education Program (NCEP) Adult Treatment Panel III Report.

	Desirable	Borderline High	High	Very High
TOTAL CHOLESTEROL	< 200	200 - 239	≥ 240	
TRIGLYCERIDES	<150	150 - 199	200 - 499	≥ 500
LDL	Optimal < 100 Near Optimal 100-129	130 - 159	160 - 189	≥ 190
HDL	≥ 60			
NON-HDL CHOLESTEROL	Optimal <130; Above Optimal 130-159	160-189	190-219	>220

- 1. Measurements in the same patient on different days can show physiological and analytical variations.
- 2. NCEP ATP III identifies non-HDL cholesterol as a secondary target of therapy in persons with high triglycerides.
- 3. Primary prevention algorithm now includes absolute risk estimation and lower LDL Cholesterol target levels to determine eligibility of drug therapy.
- 4. Low HDL levels are associated with Coronary Heart Disease due to insufficient HDL being available to participate in reverse cholesterol transport, the process by which cholesterol is eliminated from peripheral tissues.
- 5. As per NCEP guidelines, all adults above the age of 20 years should be screened for lipid status. Selective screening of children above the age of 2 years with a family history of premature cardiovascular disease or those with at least one parent with high total cholesterol is recommended.
- 6. VLDL, LDL Cholesterol Non HDL Cholesterol, CHOL/HDL RATIO, LDL/HDL RATIO are calculated parameters when Triglycerides are below 350 mg/dl. When Triglycerides are more than 350 mg/dl LDL cholesterol is a direct measurement.

Page 6 of 14











: Mr.CHAITHANYA SHARMA DESHPAT

Age/Gender

: 36 Y 0 M 27 D/M : CASR.0000182517

UHID/MR No Visit ID

: CASROPV212116

Ref Doctor

: Dr.SELF

Emp/Auth/TPA ID

· 177762/23S177762100067548E

Collected

: 07/Sep/2023 09:19AM

Received

: 07/Sep/2023 03:52PM

Reported

: 07/Sep/2023 06:59PM

Status Sponsor Name : Final Report : ARCOFEMI HEALTHCARE LIMITED

Emp/Addi/11 A 10 . 111102/230111102100001	340L				
DEPARTMENT OF BIOCHEMISTRY					
ARCOFEMI - MEDIWHEEL - FULL BODY ANNUAL PLUS MALE - 2D ECHO - PAN INDIA - FY2324					
Test Name	Result	Unit	Bio. Ref. Range	Method	

Page 7 of 14







SIN No:SE04474277

This test has been performed at Apollo Health & Lifestyle Ltd, Global Reference Laboratory, Hyderabad









Age/Gender : 36 Y 0 M 27 D/M UHID/MR No : CASR.0000182517

Visit ID : CASROPV212116

Ref Doctor : Dr.SELF

Emp/Auth/TPA ID : 177762/23S177762100067548E

Collected : 07/Sep/2023 09:19AM

Received : 07/Sep/2023 03:52PM Reported : 07/Sep/2023 06:59PM

Status : Final Report

Sponsor Name : ARCOFEMI HEALTHCARE LIMITED

DEPARTMENT OF BIOCHEMISTRY				
ARCOFEMI - MEDIWHEEL - FULL BODY ANNUAL PLUS MALE - 2D ECHO - PAN INDIA - FY2324				
Test Name	Result	Unit	Bio. Ref. Range	Method

LIVER FUNCTION TEST (LFT), SERUM				
BILIRUBIN, TOTAL	1.26	mg/dL	0.3–1.2	DPD
BILIRUBIN CONJUGATED (DIRECT)	0.23	mg/dL	<0.2	DPD
BILIRUBIN (INDIRECT)	1.03	mg/dL	0.0-1.1	Dual Wavelength
ALANINE AMINOTRANSFERASE (ALT/SGPT)	56	U/L	<50	IFCC
ASPARTATE AMINOTRANSFERASE (AST/SGOT)	40.0	U/L	<50	IFCC
ALKALINE PHOSPHATASE	81.00	U/L	30-120	IFCC
PROTEIN, TOTAL	6.95	g/dL	6.6-8.3	Biuret
ALBUMIN	4.36	g/dL	3.5-5.2	BROMO CRESOL GREEN
GLOBULIN	2.59	g/dL	2.0-3.5	Calculated
A/G RATIO	1.68		0.9-2.0	Calculated

Page 8 of 14





 $This test has been performed at Apollo \ Health \ \& \ Lifestyle \ Ltd, Global \ Reference \ Laboratory, Hyderabad$









Age/Gender : 36 Y 0 M 27 D/M UHID/MR No : CASR.0000182517

Visit ID : CASROPV212116

Ref Doctor : Dr.SELF

Emp/Auth/TPA ID : 177762/23S177762100067548E

Collected : 07/Sep/2023 09:19AM

Received : 07/Sep/2023 03:52PM Reported : 07/Sep/2023 06:59PM

Status : Final Report

Sponsor Name : ARCOFEMI HEALTHCARE LIMITED

DEPARTMENT OF BIOCHEMISTRY					
ARCOFEMI - MEDIWHEEL - FULL BODY ANNUAL PLUS MALE - 2D ECHO - PAN INDIA - FY2324					
Test Name Result Unit Bio. Ref. Range Method					

RENAL PROFILE/KIDNEY FUNCTION TEST (RFT/KFT), SERUM					
CREATININE	0.77	mg/dL	0.84 - 1.25	Modified Jaffe, Kinetic	
UREA	17.50	mg/dL	17-43	GLDH, Kinetic Assay	
BLOOD UREA NITROGEN	8.2	mg/dL	8.0 - 23.0	Calculated	
URIC ACID	5.38	mg/dL	3.5–7.2	Uricase PAP	
CALCIUM	9.08	mg/dL	8.8-10.6	Arsenazo III	
PHOSPHORUS, INORGANIC	2.95	mg/dL	2.5-4.5	Phosphomolybdate Complex	
SODIUM	134	mmol/L	136–146	ISE (Indirect)	
POTASSIUM	3.6	mmol/L	3.5–5.1	ISE (Indirect)	
CHLORIDE	97	mmol/L	101–109	ISE (Indirect)	

Page 9 of 14





This test has been performed at Apollo Health & Lifestyle Ltd, Global Reference Laboratory, Hyderabad Apollo Health and Lifestyle Limited (CIN - U85110TG2000PLC115819)











: Mr.CHAITHANYA SHARMA DESHPAT

Age/Gender

: 36 Y 0 M 27 D/M : CASR.0000182517

UHID/MR No Visit ID

: CASROPV212116

Ref Doctor

: Dr.SELF

Emp/Auth/TPA ID

: 177762/23S177762100067548E

Collected Received : 07/Sep/2023 09:19AM

: 07/Sep/2023 03:52PM

Reported Status : 07/Sep/2023 06:59PM

Sponsor Name

: Final Report

: ARCOFEMI HEALTHCARE LIMITED

DEPARTMENT OF BIOCHEMISTRY					
ARCOFEMI - MEDIWHEEL - FULL BODY ANNUAL PLUS MALE - 2D ECHO - PAN INDIA - FY2324					
Test Name Result Unit Bio. Ref. Range Method					

GAMMA GLUTAMYL TRANSPEPTIDASE	40.00	U/L	<55	IFCC	
(GGT) , SERUM					

Page 10 of 14





This test has been performed at Apollo Health & Lifestyle Ltd, Global Reference Laboratory, Hyderabad











Age/Gender : 36 Y 0 M 27 D/M
UHID/MR No : CASR.0000182517

Visit ID : CASROPV212116

Ref Doctor : Dr.SELF
Emp/Auth/TPA ID : 177762/23S177762100067548E

Collected : 07/Sep/2023 09:19AM

Received : 07/Sep/2023 03:56PM Reported : 07/Sep/2023 04:57PM

Status : Final Report

Sponsor Name : ARCOFEMI HEALTHCARE LIMITED

DEPARTMENT OF IMMUNOLOGY				
ARCOFEMI - MEDIWHEEL - FULL BODY ANNUAL PLUS MALE - 2D ECHO - PAN INDIA - FY2324				
Test Name Result Unit Bio. Ref. Range Method				

THYROID PROFILE TOTAL (T3, T4, TSH) , SERUM					
TRI-IODOTHYRONINE (T3, TOTAL)	1.21	ng/mL	0.87-1.78	CLIA	
THYROXINE (T4, TOTAL)	8.40	μg/dL	6.09-12.23	CLIA	
THYROID STIMULATING HORMONE (TSH)	2.181	μIU/mL	0.38-5.33	CLIA	

Comment:

Note:

For pregnant females	Bio Ref Range for TSH in uIU/ml (As per American Thyroid Association)
First trimester	0.1 - 2.5
Second trimester	0.2 - 3.0
Third trimester	0.3 - 3.0

- **1.** TSH is a glycoprotein hormone secreted by the anterior pituitary. TSH activates production of T3 (Triiodothyronine) and its prohormone T4 (Thyroxine). Increased blood level of T3 and T4 inhibit production of TSH.
- **2.** TSH is elevated in primary hypothyroidism and will be low in primary hyperthyroidism. Elevated or low TSH in the context of normal free thyroxine is often referred to as sub-clinical hypo- or hyperthyroidism respectively.
- **3.** Both T4 & T3 provides limited clinical information as both are highly bound to proteins in circulation and reflects mostly inactive hormone. Only a very small fraction of circulating hormone is free and biologically active.
- **4.** Significant variations in TSH can occur with circadian rhythm, hormonal status, stress, sleep deprivation, medication & circulating antibodies.

TSH	T3	T4	FT4	Conditions
High	Low	Low	Low	Primary Hypothyroidism, Post Thyroidectomy, Chronic Autoimmune Thyroiditis
High	N	N	N	Subclinical Hypothyroidism, Autoimmune Thyroiditis, Insufficient Hormone Replacement Therapy.
N/Low	Low	Low	Low	Secondary and Tertiary Hypothyroidism
Low	High	High	High	Primary Hyperthyroidism, Goitre, Thyroiditis, Drug effects, Early Pregnancy
Low	N	N	N	Subclinical Hyperthyroidism
Low	Low	Low	Low	Central Hypothyroidism, Treatment with Hyperthyroidism
Low	N	High	High	Thyroiditis, Interfering Antibodies

Page 11 of 14











: Mr.CHAITHANYA SHARMA DESHPAT

Age/Gender UHID/MR No : 36 Y 0 M 27 D/M : CASR.0000182517

Visit ID

: CASROPV212116

Ref Doctor

: Dr.SELF

Emp/Auth/TPA ID

: 177762/23S177762100067548E

Collected

: 07/Sep/2023 09:19AM : 07/Sep/2023 03:56PM

Received Reported

: 07/Sep/2023 04:57PM

Status

: Final Report

Sponsor Name

: ARCOFEMI HEALTHCARE LIMITED

	DEPARTMENT OF	IMMUNOLOGY	1	
ARCOFEMI - MEDIWHEEL - I	FULL BODY ANNUAL	L PLUS MALE -	2D ECHO - PAN INDIA	- FY2324
Test Name	Result	Unit	Bio. Ref. Range	Method

High High High Pituitary Adenoma; TSHoma/Thyrotropinoma	

Page 12 of 14















: Mr.CHAITHANYA SHARMA DESHPAT

Age/Gender

: 36 Y 0 M 27 D/M

UHID/MR No Visit ID

: CASR.0000182517 : CASROPV212116

Ref Doctor

: Dr.SELF

Test Name

Emp/Auth/TPA ID

: 177762/23S177762100067548E

Collected

: 07/Sep/2023 09:19AM

Received

: 07/Sep/2023 03:11PM

Reported

: 07/Sep/2023 06:05PM

Status : Final Report Sponsor Name

: ARCOFEMI HEALTHCARE LIMITED

DEPARTMENT OF CLINICAL PATHOLOGY ARCOFEMI - MEDIWHEEL - FULL BODY ANNUAL PLUS MALE - 2D ECHO - PAN INDIA - FY2324 Result Unit Bio. Ref. Range Method

COMPLETE URINE EXAMINATION (C	UE) , <i>URINE</i>			
PHYSICAL EXAMINATION				
COLOUR	PALE YELLOW		PALE YELLOW	Visual
TRANSPARENCY	HAZY		CLEAR	Visual
рН	5.5		5-7.5	Bromothymol Blue
SP. GRAVITY	1.025		1.002-1.030	Bromothymol Blue
BIOCHEMICAL EXAMINATION				
URINE PROTEIN	NEGATIVE		NEGATIVE	PROTEIN ERROR OI INDICATOR
GLUCOSE	NEGATIVE		NEGATIVE	GOD - POD
URINE BILIRUBIN	NEGATIVE		NEGATIVE	AZO COUPLING
URINE KETONES (RANDOM)	NEGATIVE	*	NEGATIVE	SODIUM NITRO PRUSSIDE
UROBILINOGEN	NORMAL		NORMAL	EHRLICH
BLOOD	TRACE		NEGATIVE	Peroxidase
NITRITE	NEGATIVE		NEGATIVE	Diazotization
LEUCOCYTE ESTERASE	NEGATIVE		NEGATIVE	PYRROLE HYDROLYSIS
CENTRIFUGED SEDIMENT WET MO	OUNT AND MICROSCOPY			
PUS CELLS	3-4	/hpf	0-5	Microscopy
EPITHELIAL CELLS	1-2	/hpf	<10	MICROSCOPY
RBC	2-3	/hpf	0-2	MICROSCOPY
CASTS	NIL		0-2 Hyaline Cast	MICROSCOPY
CRYSTALS	ABSENT		ABSENT	MICROSCOPY

Page 13 of 14





This test has been performed at Apollo Health & Lifestyle Ltd, Global Reference Laboratory, Hyderabad











: Mr.CHAITHANYA SHARMA DESHPAT

Age/Gender

· 36 Y 0 M 27 D/M

UHID/MR No

: CASR.0000182517 : CASROPV212116

Visit ID Ref Doctor

: Dr.SELF

Emp/Auth/TPA ID

: 177762/23S177762100067548E

Collected Received

: 07/Sep/2023 09:19AM

: 07/Sep/2023 03:11PM

Reported

: 07/Sep/2023 05:58PM

Status

: Final Report

Sponsor Name

: ARCOFEMI HEALTHCARE LIMITED

DE	PARTMENT OF CLI	NICAL PATHOL	.OGY	
ARCOFEMI - MEDIWHEEL - F	ULL BODY ANNUAL	L PLUS MALE -	2D ECHO - PAN INDIA	- FY2324
Test Name	Result	Unit	Bio Ref Range	Method

URINE GLUCOSE(FASTING)	NEGATIVE	NEGATIVE	Dipstick	

*** End Of Report ***

Result/s to Follow:

PERIPHERAL SMEAR, GLUCOSE (POST PRANDIAL) - URINE

Dr. Shalini Singh

M.B.B.S, M.D (Pathology) Consultant Pathologist

Dr.SRINIVAS N.S.NORI M.B.B.S,M.D(Pathology) CONSULTANT PATHOLOGY

Dr.E.Maruthi Prasad

Msc,PhD(Biochemistry) Consultant Biochemist

Page 14 of 14





SIN No:UF009403






CERTIFICATE OF MEDICAL FITNESS

This is to certify that I have conducted the clinical examination of My: Challanya Sharma Despher on 9/9/2021

After reviewing the medical history and on clinical examination it has been found that he/she is'

Medically Fit	Tick
 Fit with Restrictions/ Recommendations Though following restrictions have been revealed in my opinion, these are not impediments to the job. 	
1	
2	
3	
However the candidate should follow the advice medication that has been communicated to him/her.	, .
Review after	
Currently Unfit.	
Review afterrecommended.	
• Unfit	



Dr. K Vaishnavi
Reg No :12106
Consultant physician
Apollo Clinic
A.S. Rao Nagar

Apollo Health and Lifestyle Limited

(CIN - U85110TG2000PLC046089) Regd. Office: 7-1-617/A, 7th Floor, Imperial Towers, Ameerpet, Hyderabad-500016, Telangana. | Email ID: enquiry@apollohl.com

APOLLO CLINICS NETWORK TELANGANA & AP

Hyderabad (AS Rao Nagar | Chanda Nagar | Jubilee Hills | Kondapur | Manlkonda | Nallakunta | Nizampet | Uppal)
Vizag (Seethamma Peta)

Online appointments: www.apolloclinic.com

TO BOOK AN APPOINTMENT



		Apollo (Apollo Clinic
	Date 07/9/23		UHID (825/7	
	Name Mr. Chaill	nanya Shoring Deshipat	Age 364/M	
•	Height	(6ζ Cms		
	Weight	7C·4 Kgs		я
	Chest Measurement	(in)cm	(out)cm	
	Waist]cm HIP	
	Pulse	83 Bt/Min	, BMI	29 kgs/cm2
	ВР	100/70	mm/Hg SPO2	95 %
		Apollo Clinic, A.S	S. Rao Nagar.	



POWER PRESCRIPTION

NAME: Chaithanya Shema

GENDER: M/F

DATE: 07/09/2023

AGE: 36

UHID:

RIGHT EYE

LEFT EYE

	SPH	CYL	AXIS	VISION
DISTANCE	<u> </u>	-	1	6/6
NEAR [_		N6

SPH	CYL	AXIS	VISION
 1.25	_	-	64
_	-	-	26

COLOUR VISION : NOYMA

DIAGNOSIS

OTHER FINDINGS:

INSTRUCTIONS

SIGNATURE





CERTIFICATE OF MEDICAL FITNESS

This is to certify that I have conducted the clinical examination of

Mr Chaithanya Shauma Deshput on 8/9/2023

After reviewing the medical history and on clinical examination it has been found that he/ she is

	Tick
Medically Fit	
Fit with Restrictions/ Recommendations	
Though following restrictions have been revealed in my opinion, these are not impediments to the job.	
1	
2	
3	
However the candidate should follow the advice medication that has been	
communicated to him/her.	
Review after	
Currently Unfit.	
1 1	
Review afterrecommended.	



Dr. K Vaishnavi Reg No :12106 Consultant physician Apollo Clinic AS Rao Nagar

(CIN - U85110TG2000PLC046089) Regd. Office: 7-1-617/A, 7th Floor, Imperial Towers, Ameerpet, Hyderabad-500016, Telangana. | Email ID: enquiry@apollohl.com

Hyderabad (AS Rao Nagar | Chanda Nagar | Jubilee Hills | Kondapur | Manikonda | Nallakunta | Nizampet | Uppal)

Vizag (Seethamma Peta)

Online appointments: www.apolloclinic.com

TO BOOK AN APPOINTMENT



Patient Name : Mr. CHAITHANYA SHARMA DESHPAT Age : 36 Y/M

UHID : CASR.0000182517 OP Visit No : CASROPV212116
Reported By: : Dr. MRINAL . Conducted Date : 08-09-2023 08:32

Referred By : SELF

ECG REPORT

Observation:-

- 1. Normal Sinus Rhythm.
- 2. Heart rate is 91 beats per minutes.
- 3. No pathological Q wave or ST-T changes seen.
- 4. Normal P,QRS,T waves and axis.
- 5. No evidence of chamber, hypertrophy or enlargement seen.

Impression:

NORMAL RESTING ECG.

---- END OF THE REPORT ----



Dr. MRINAL .



प्रति,

समन्वयक,

Mediwheel (Arcofemi Healthcare Limited)

हेल्पलाइन नंबर: 011-41195959

महोदय/ महोदया,

विषय: बैंक ऑफ़ बड़ौदा के कर्मचारियों के लिए वार्षिक स्वास्थ्य जांच।

हम आपको सूचित करना चाहते हैं कि हमारे कर्मचारी जिनका विवरण निम्नानुसार हैं हमारे करार के अनुसार आपके द्वारा उपलब्ध कराई गई कैशलेस वार्षिक स्वास्थ्य जांच सुविधा का लाभ लेना चाहते हैं।

	कर्मचारी विवरण	
नाम	MR. DESHPAT CHAITHANYA SHARMA	
क.कू.संख्या	177762	
पदनाम	SINGLE WINDOW OPERATOR A	
कार्य का स्थान	HYDERABAD,PRAKASH NAGAR	
जन्म की तारीख	11-08-1987	
स्वास्थ्य जांच की प्रस्तावित तारीख	07-09-2023	
बुकिंग संदर्भ सं.	23S177762100067548E	

यह अनुमोदन/ संस्तुति पत्र तभी वैध माना जाएगा जब इसे बैंक ऑफ़ बड़ौदा के कर्मचारी आईडी कार्ड की प्रित के साथ प्रस्तुत किया जाएगा। यह अनुमोदन पत्र दिनांक 24-08-2023 से 31-03-2024 तक मान्य है। इस पत्र के साथ किए जाने वाले चिकित्सा जांच की सूची अनुलग्नक के रूप में दी गई है। कृपया नोट करें कि उक्त स्वास्थ्य जांच हमारी टाई-अप व्यवस्था के अनुसार कैशलेस सुविधा है। हम अनुरोध करते हैं कि आप हमारे कर्मचारी के स्वास्थ्य जांच संबंधी आवश्यकताओं पर उचित कार्रवाई करें तथा इस संबंध में अपनी सर्वोच्च प्राथमिकता तथा सर्वोत्तम संसाधन उपलब्ध कराएं। उपर्युक्त सारणी में दी गई कर्मचारी कूट संख्या एवं बुकिंग संदर्भ संख्या का उल्लेख अनिवार्य रूप से इनवॉइस में किया जाना चाहिए।

हम इस संबंध में आपके सहयोग की अपेक्षा करते हैं।

भवदीय,

हस्ता/-

(मुख्य महाप्रबंधक)

मानव संसाधन प्रबंधन विभाग

बैंक ऑफ़ बड़ौदा

(नोट: यह कंप्यूटर द्वारा जनरेट किया गया पत्र है। हस्ताक्षर की आवश्यकता नहीं है। कृपया किसी भी स्पष्टीकरण के लिए Mediwheel (Arcofemi Healthcare Limited) से संपर्क करें।)



LETTER OF APPROVAL / RECOMMENDATION

To,

The Coordinator,
Mediwheel (Arcofemi Healthcare Limited)
Helpline number: 011- 41195959

Dear Sir / Madam,

Sub: Annual Health Checkup for the employees of Bank of Baroda

This is to inform you that the following employee wishes to avail the facility of Cashless Annual Health Checkup provided by you in terms of our agreement.

PARTICULARS	EMPLOYEE DETAILS
NAME	MR. DESHPAT CHAITHANYA SHARMA
EC NO.	177762
DESIGNATION	SINGLE WINDOW OPERATOR A
PLACE OF WORK	HYDERABAD,PRAKASH NAGAR
BIRTHDATE	11-08-1987
PROPOSED DATE OF HEALTH	07-09-2023
CHECKUP	
BOOKING REFERENCE NO.	23S177762100067548E

This letter of approval / recommendation is valid if submitted along with copy of the Bank of Baroda employee id card. This approval is valid from **24-08-2023** till **31-03-2024** The list of medical tests to be conducted is provided in the annexure to this letter. Please note that the said health checkup is a **cashless facility** as per our tie up arrangement. We request you to attend to the health checkup requirement of our employee and accord your top priority and best resources in this regard. The EC Number and the booking reference number as given in the above table shall be mentioned in the invoice, invariably.

We solicit your co-operation in this regard.

Yours faithfully,

Sd/-

Chief General Manager HRM Department Bank of Baroda हस्ता/। (मुख्य **महाप्रबंधक)** मानव **लेलाधन प्रबंधन** विभा ा ऑफ़ ब**्लेदा**

(Note: This is a computer generated letter. No Signature required. For any clarification, please contact Mediwheel (Arcofemi Healthcare Limited))



SUGGESTIVE LIST OF MEDICAL TESTS

FOR MALE	FOR FEMALE
CBC	CBC
ESR	ESR
Blood Group & RH Factor	Blood Group & RH Factor
Blood and Urine Sugar Fasting	Blood and Urine Sugar Fasting
Blood and Urine Sugar PP	Blood and Urine Sugar PP
Stool Routine	Stool Routine
Lipid Profile	Lipid Profile
Total Cholesterol	Total Cholesterol
HDL	HDL
LDL	LDL
VLDL	VLDL
Triglycerides	Triglycerides
HDL / LDL ratio	HDL / LDL ratio
Liver Profile	Liver Profile
AST	AST
ALT	ALT
GGT	GGT
Bilirubin (total, direct, indirect)	Bilirubin (total, direct, indirect)
ALP	ALP
Proteins (T, Albumin, Globulin)	Proteins (T, Albumin, Globulin)
Kidney Profile	Kidney Profile
Serum creatinine	Serum creatinine
Blood Urea Nitrogen	Blood Urea Nitrogen
Uric Acid	Uric Acid
HBA1C	HBA1C
Routine urine analysis	Routine urine analysis
USG Whole Abdomen	USG Whole Abdomen
General Tests	General Tests
X Ray Chest	X Ray Chest
ECG	ECG
2D/3D ECHO / TMT	2D/3D ECHO / TMT
Stress Test	Thyroid Profile (T3, T4, TSH)
PSA Male (above 40 years)	Mammography (above 40 years)
,	and Pap Smear (above 30 years).
Thyroid Profile (T3, T4, TSH)	Dental Check-up consultation
Dental Check-up consultation	Physician Consultation
Physician Consultation	Eye Check-up consultation
Eye Check-up consultation	Skin/ENT consultation
Skin/ENT consultation	Gynaec Consultation





ಭಾರತ ಸರ್ಕಾರ Unique Identification Authority of India Government of India

ನೋಂದಣಿ ಸಂಖ್ಯೆ/Enrolment No.: 2189/42446/57940

W/O Chaithanya Sharma Deshpat

Hanuman Nagar

Thirumalagiri Post

Venkatapuram

Lothkunta

Hyderabad Trimulgherry

Telangana - 500015

8500438231

Signature valid



ನಿಮ್ಮ ಆಧಾರ್ ಸಂಖ್ಯೆ / Your Aadhaar No. :

8900 0437 0473 ನನ್ನ ಆಧಾರ್, ನನ್ನ ಗುರುತು



ಭಾರತ ಸರ್ಕಾರ Government of India

ಲಕ್ಷ್ಮಿ ಶರಣ್ಯ ದೇಶಪತಿ

Lakshmi Sharanya Deshapathi ಜನ್ಮ ದಿನಾಂಕ/ DOB: 25/10/1990

گي / FEMALE



8900 0437 0473

ನನ್ನ ಆಧಾರ್, ನನ್ನ ಗುರುತು



Patient Name : Mr. CHAITHANYA SHARMA DESHPAT Age : 36 Y/M

UHID : CASR.0000182517 OP Visit No : CASROPV212116 Conducted By: : Dr. MRINAL . Conducted Date : 07-09-2023 19:09

Referred By : SELF

2D-ECHO WITH COLOUR DOPPLER

Dimensions:

Ao (ed) 2.8 CM LA (es) 2.9 CM LVID (ed) 4.6 CM LVID (es) 3.0 CM IVS (Ed) 1.2 CM LVPW (Ed) 1.2 CM EF 61 % 30 % %FD

MITRAL VALVE : NORMAL

AML NORMAL

PML NORMAL

AORTIC VALVE NORMAL

TRICUSPID VALVE NORMAL

RIGHT VENTRICLE NORMAL

INTER ATRIAL SEPTUM INTACT

INTER VENTRICULAR SEPTUM INTACT

AORTA NORMAL RIGHT ATRIUM NORMAL

LEFT ATRIUM NORMAL

Pulmonary Valve NORMAL

PERICARDIUM NORMAL

MITRAL -E: 0.7 m/sec A: 0.6 m/sec

PJV- 0.8 m/sec AJV-1.0 m/sec Patient Name : Mr. CHAITHANYA SHARMA DESHPAT Age : 36 Y/M

UHID : CASR.0000182517 OP Visit No : CASROPV212116 Conducted By: : Dr. MRINAL . Conducted Date : 07-09-2023 19:09

Referred By : SELF

IMPRESSION;

NORMAL CHAMBERS.

NO RWMA.

GOOD LV FUNCTION.

NO MR/ AR/ TR/PAH.

NO LA / LV CLOTS.

NO PERICARDIAL EFFUSION.



Dr. MRINAL.