# LETTER OF APPROVAL / RECOMMENDATION

3

To.

The Coordinator, Mediwheel (Arcofemi Healthcare Limited) Helpline number: 011- 41195959

Dear Sir / Madam,

# Sub: Annual Health Checkup for the employees of Bank of Baroda

This is to inform you that the following employee wishes to avail the facility of Cashless Annual Health Checkup provided by you in terms of our agreement.

PARTICULARS	EMPLOYEE DETAILS
NAME	MR. KUMAR PAPPU
EC NO.	182826
DESIGNATION	SINGLE WINDOW OPERATOR A
PLACE OF WORK	SAIDABAD
BIRTHDATE	12-06-1995
PROPOSED DATE OF HEALTH CHECKUP	25-06-2022
BOOKING REFERENCE NO.	22J182826100020976E

This letter of approval / recommendation is valid if submitted along with copy of the Bank of Baroda employee id card. This approval is valid from 24-06-2022 till 31-03-2023 The list of medical tests to be conducted is provided in the annexure to this letter. Please note that the said health checkup is a cashless facility as per our tie up arrangement. We request you to attend to the health checkup requirement of our employee and accord your top priority and best resources in this regard. The EC Number and the booking reference number as given in the above table shall be mentioned in the invoice, invariably.

We solicit your co-operation in this regard.

Yours faithfully,

Sd/-


Chief General Manager HRM Department Bank of Baroda

(Note: This is a computer generated letter. No Signature required. For any clarification, please contact Mediwheel (Arcofemi Healthcare Limited))



# SUGGESTIVE LIST OF MEDICAL TESTS

FOR MALE	FOR FEMALE
CBC	CBC
ESR	ESR
Blood Group & RH Factor	Blood Group & RH Factor
Blood and Urine Sugar Fasting	Blood and Urine Sugar Fasting
Blood and Urine Sugar PP	Blood and Urine Sugar PP
Stool Routine	Stool Routine
Lipid Profile	Lipid Profile
Total Cholesterol	Total Cholesterol
HDL	HDL
LDL	LDL
VLDL	VLDL
Triglycerides	Triglycerides
HDL / LDL ratio	HDL / LDL ratio
Liver Profile	Liver Profile
AST	AST
ALT	ALT
GGT	GGT
Bilirubin (total, direct, indirect)	Bilirubin (total, direct, indirect)
ALP	ALP
Proteins (T, Albumin, Globulin)	Proteins (T, Albumin, Globulin)
Kidney Profile	Kidney Profile
Serum creatinine	Serum creatinine
Blood Urea Nitrogen	Blood Urea Nitrogen
Uric Acid	Uric Acid
HBA1C	HBA1C
Routine urine analysis	Routine urine analysis
USG Whole Abdomen	USG Whole Abdomen
General Tests	General Tests
X Ray Chest	X Ray Chest
ECG	ECG
2D/3D ECHO / TMT	2D/3D ECHO / TMT
Stress Test	Thyroid Profile (T3, T4, TSH)
PSA Male (above 40 years)	Mammography (above 40 years) and Pap Smear (above 30 years)
Thyroid Profile (T3, T4, TSH)	Dental Check-up consultation
Dental Check-up consultation	Physician Consultation
Physician Consultation	Eye Check-up consultation
Eye Check-up consultation	Skin/ENT consultation
Skin/ENT consultation	Gynaec Consultation



Papou Kumar.



Add: Kamla Nehru Road, Old Katra,Prayagraj Ph: 9235447965,0532-2548257

CIN: U85110DL2003PLC308206



Patient Name : Mr.PAPPU KUMAR - PKG10000238 Registered On : 25/Jun/2022 08:49:39

 Age/Gender
 : 27 Y 0 M 13 D /M
 Collected
 : N/A

 UHID/MR NO
 : ALDP.0000098104
 Received
 : N/A

Visit ID : ALDP0075422223 Reported : 25/Jun/2022 15:29:01

Ref Doctor : Dr.Mediwheel - Arcofemi Health Care Ltd. Status : Final Report

## **DEPARTMENT OF CARDIOLOGY-ECG**

# MEDIWHEEL BANK OF BARODA MALE & FEMALE BELOW 40 YRS

ECG / EKG \*

**1. Machnism, Rhythm** Sinus, Regular

2. Atrial Rate 72 /mt

3. Ventricular Rate 72 /mt

4. P - Wave Normal

5. P R Interval Normal

6. Q R S

Axis: Normal R/S Ratio: Normal Configuration: Normal

7. Q T c Interval Normal

8. S - T Segment Normal

9. T – Wave Normal

**FINAL IMPRESSION** 

ECG Within Normal Limits: Sinus Rhythm, Normal Axis, with Sinus Arrhythmia.













Add: Kamla Nehru Road, Old Katra, Prayagraj

Ph: 9235447965,0532-2548257 CIN: U85110DL2003PLC308206



Patient Name : Mr.PAPPU KUMAR - PKG10000238 Registered On : 25/Jun/2022 08:49:37 Age/Gender Collected : 27 Y 0 M 13 D /M : 25/Jun/2022 09:02:46 UHID/MR NO : ALDP.0000098104 Received : 25/Jun/2022 09:59:38 Visit ID : ALDP0075422223 Reported : 25/Jun/2022 13:53:08

Ref Doctor : Dr.Mediwheel - Arcofemi Health Care Ltd. Status : Final Report

#### **DEPARTMENT OF HAEMATOLOGY**

# MEDIWHEEL BANK OF BARODA MALE & FEMALE BELOW 40 YRS

Test Name Result Unit Bio. Ref. Interval Method

Blood Group (ABO & Rh typing) \*, Blood

**Blood Group** 

0

Rh (Anti-D)

**POSITIVE** 

Complete Blood Count (CBC) \*, Whole Blood

Haemoglobin 15.40 g/dl 1 Day- 14.5-22.5 g/dl 1 Wk- 13.5-19.5 g/dl

1 Mo- 10.0-18.0 g/dl 3-6 Mo- 9.5-13.5 g/dl 0.5-2 Yr- 10.5-13.5

g/dl

2-6 Yr- 11.5-15.5 g/dl 6-12 Yr- 11.5-15.5 g/dl 12-18 Yr 13.0-16.0

g/dl

Male- 13.5-17.5 g/dl

Female- 12.0-15.5 g/dl

			1 Ciliaic 12.0 13.3 6/	a.
TLC (WBC)	5,100.00	/Cu mm	4000-10000	ELECTRONIC IMPEDANCE
DLC				
Polymorphs (Neutrophils )	58.00	%	55-70	ELECTRONIC IMPEDANCE
Lymphocytes	36.00	%	25-40	ELECTRONIC IMPEDANCE
Monocytes	5.00	%	3-5	ELECTRONIC IMPEDANCE
Eosinophils	1.00	%	1-6	ELECTRONIC IMPEDANCE
Basophils	0.00	%	<1	ELECTRONIC IMPEDANCE
ESR				
Observed	4.00	Mm for 1st hr.	•	
Corrected	-	Mm for 1st hr.	. <9	
PCV (HCT)	41.00	cc %	40-54	
Platelet count				
Platelet Count	1.20	LACS/cu mm	1.5-4.0	ELECTRONIC IMPEDANCE/MICROSCOPIC
PDW (Platelet Distribution width)	16.90	fL	9-17	ELECTRONIC IMPEDANCE
•			_	
P-LCR (Platelet Large Cell Ratio)	62.70	%	35-60	ELECTRONIC IMPEDANCE
PCT (Platelet Hematocrit)	0.17	%	0.108-0.282	ELECTRONIC IMPEDANCE
MPV (Mean Platelet Volume)	15.50	fL	6.5-12.0	ELECTRONIC IMPEDANCE
RBC Count				
RBC Count	5.03	Mill./cu mm	4.2-5.5	ELECTRONIC IMPEDANCE







Since 1991

# INDRA DIAGNOSTIC CENTRE

Add: Kamla Nehru Road, Old Katra, Prayagraj

Ph: 9235447965,0532-2548257 CIN: U85110DL2003PLC308206



Patient Name : Mr.PAPPU KUMAR - PKG10000238 Registered On : 25/Jun/2022 08:49:37 Age/Gender : 27 Y 0 M 13 D /M Collected : 25/Jun/2022 09:02:46 UHID/MR NO : ALDP.0000098104 Received : 25/Jun/2022 09:59:38 Visit ID : ALDP0075422223 Reported : 25/Jun/2022 13:53:08 : Final Report Ref Doctor : Dr.Mediwheel - Arcofemi Health Care Ltd. Status

# **DEPARTMENT OF HAEMATOLOGY**

# MEDIWHEEL BANK OF BARODA MALE & FEMALE BELOW 40 YRS

Test Name	Result	Unit	Bio. Ref. Interval	Method
Blood Indices (MCV, MCH, MCHC)				
MCV	82.90	fl	80-100	CALCULATED PARAMETER
MCH	30.60	pg	28-35	CALCULATED PARAMETER
MCHC	36.90	%	30-38	CALCULATED PARAMETER
RDW-CV	12.30	%	11-16	ELECTRONIC IMPEDANCE
RDW-SD	46.80	fL	35-60	ELECTRONIC IMPEDANCE
Absolute Neutrophils Count	2,958.00	/cu mm	3000-7000	
Absolute Eosinophils Count (AEC)	51.00	/cu mm	40-440	









Add: Kamla Nehru Road, Old Katra, Prayagraj Ph: 9235447965,0532-2548257

CIN: U85110DL2003PLC308206



Patient Name : Mr.PAPPU KUMAR - PKG10000238 : 25/Jun/2022 08:49:37 Registered On Age/Gender : 27 Y 0 M 13 D /M Collected : 25/Jun/2022 13:32:08 UHID/MR NO : ALDP.0000098104 Received : 25/Jun/2022 13:43:34 Visit ID : ALDP0075422223 Reported : 25/Jun/2022 14:36:32 Status Ref Doctor : Dr.Mediwheel - Arcofemi Health Care Ltd. : Final Report

# DEPARTMENT OF BIOCHEMISTRY

#### MEDIWHEEL BANK OF BARODA MALE & FEMALE BELOW 40 YRS

Test Name	Result	Unit	Bio. Ref. Interval	Method
GLUCOSE FASTING * , Plasma				
Glucose Fasting	83.00	mg/dl	< 100 Normal 100-125 Pre-diabetes ≥ 126 Diabetes	GOD POD

# **Interpretation:**

- a) Kindly correlate clinically with intake of hypoglycemic agents, drug dosage variations and other drug interactions.
- b) A negative test result only shows that the person does not have diabetes at the time of testing. It does not mean that the person will never get diabetics in future, which is why an Annual Health Check up is essential.
- c) I.G.T = Impared Glucose Tolerance.

Glucose PP *	121.30	mg/dl	<140 Normal	GOD POD
Sample:Plasma After Meal			140-199 Pre-diabetes	
			>200 Diabetes	

#### **Interpretation:**

- a) Kindly correlate clinically with intake of hypoglycemic agents, drug dosage variations and other drug interactions.
- b) A negative test result only shows that the person does not have diabetes at the time of testing. It does not mean that the person will never get diabetics in future, which is why an Annual Health Check up is essential.
- c) I.G.T = Impared Glucose Tolerance.









Add: Kamla Nehru Road, Old Katra, Prayagraj

Ph: 9235447965,0532-2548257 CIN: U85110DL2003PLC308206



HPLC (NGSP)

Patient Name : Mr.PAPPU KUMAR - PKG10000238 : 25/Jun/2022 08:49:38 Registered On Age/Gender : 27 Y 0 M 13 D /M Collected : 25/Jun/2022 09:02:45 UHID/MR NO : ALDP.0000098104 Received : 26/Jun/2022 11:31:48 Visit ID : ALDP0075422223 Reported : 26/Jun/2022 12:18:07

Ref Doctor : Dr.Mediwheel - Arcofemi Health Care Ltd. Status : Final Report

#### **DEPARTMENT OF BIOCHEMISTRY**

#### MEDIWHEEL BANK OF BARODA MALE & FEMALE BELOW 40 YRS

Test Name	Result	Unit	Bio. Ref. Interval	Method	
GLYCOSYLATED HAEMOGLOBIN (HB	<b>A1C)</b> ** , EDTA BLOOD				

% NGSP

mmol/mol/IFCC

mg/dl

# Interpretation:

# NOTE:-

Glycosylated Haemoglobin (HbA1c)

Glycosylated Haemoglobin (Hb-A1c)

Estimated Average Glucose (eAG)

- eAG is directly related to A1c.
- An A1c of 7% -the goal for most people with diabetes-is the equivalent of an eAG of 154 mg/dl.

5.40

36.00

108

 eAG may help facilitate a better understanding of actual daily control helping you and your health care provider to make necessary changes to your diet and physical activity to improve overall diabetes mnagement.

The following ranges may be used for interpretation of results. However, factors such as duration of diabetes, adherence to therapy and the age of the patient should also be considered in assessing the degree of blood glucose control.

Haemoglobin A1C (%)NGSP	mmol/mol / IFCC Unit	eAG (mg/dl)	<b>Degree of Glucose Control Unit</b>
> 8	>63.9	>183	Action Suggested*
7-8	53.0 -63.9	154-183	Fair Control
< 7	<63.9	<154	Goal**
6-7	42.1 -63.9	126-154	Near-normal glycemia
< 6%	<42.1	<126	Non-diabetic level

<sup>\*</sup>High risk of developing long term complications such as Retinopathy, Nephropathy, Neuropathy, Cardiopathy, etc.

N.B.: Test carried out on Automated G8 90 SL TOSOH HPLC Analyser.





<sup>\*\*</sup>Some danger of hypoglycemic reaction in Type 1diabetics. Some glucose intolerant individuals and "subclinical" diabetics may demonstrate HbA1C levels in this area.



Add: Kamla Nehru Road, Old Katra, Prayagraj

Ph: 9235447965,0532-2548257 CIN: U85110DL2003PLC308206



Patient Name : Mr.PAPPU KUMAR - PKG10000238 Age/Gender : 27 Y 0 M 13 D /M Registered On Collected : 25/Jun/2022 08:49:38 : 25/Jun/2022 09:02:45

UHID/MR NO : ALDP.0000098104 Visit ID : ALDP0075422223

Received : 26/Jun/2022 11:31:48 Reported : 26/Jun/2022 12:18:07

Ref Doctor : Dr.Mediwheel - Arcofemi Health Care Ltd. Status : Final Report

# **DEPARTMENT OF BIOCHEMISTRY**


#### MEDIWHEEL BANK OF BARODA MALE & FEMALE BELOW 40 YRS

Test Name Result Unit Bio. Ref. Interval Method

# **Clinical Implications:**

- \*Values are frequently increased in persons with poorly controlled or newly diagnosed diabetes.
- \*With optimal control, the HbA 1c moves toward normal levels.
- \*A diabetic patient who recently comes under good control may still show higher concentrations of glycosylated hemoglobin. This level declines gradually over several months as nearly normal glycosylated \*Increases in glycosylated hemoglobin occur in the following non-diabetic conditions: a. Iron-deficiency anemia b. Splenectomy
- c. Alcohol toxicity d. Lead toxicity
- \*Decreases in A 1c occur in the following non-diabetic conditions: a. Hemolytic anemia b. chronic blood loss
- \*Pregnancy d. chronic renal failure. Interfering Factors:
- \*Presence of Hb F and H causes falsely elevated values. 2. Presence of Hb S, C, E, D, G, and Lepore (autosomal recessive mutation resulting in a hemoglobinopathy) causes falsely decreased values.













Add: Kamla Nehru Road, Old Katra, Prayagraj Ph: 9235447965,0532-2548257

CIN: U85110DL2003PLC308206



Patient Name : Mr.PAPPU KUMAR - PKG10000238 Registered On : 25/Jun/2022 08:49:38 Age/Gender : 27 Y 0 M 13 D /M Collected : 25/Jun/2022 09:02:45 UHID/MR NO : ALDP.0000098104 : 25/Jun/2022 09:59:38 Received Visit ID : ALDP0075422223 Reported : 25/Jun/2022 11:39:21 Ref Doctor : Dr.Mediwheel - Arcofemi Health Care Ltd. Status

: Final Report

# **DEPARTMENT OF BIOCHEMISTRY**

# MEDIWHEEL BANK OF BARODA MALE & FEMALE BELOW 40 YRS

Test Name	Result	Unit	Bio. Ref. Interval	Method
BUN (Blood Urea Nitrogen) * Sample:Serum	7.00	mg/dL	7.0-23.0	CALCULATED
Creatinine * Sample:Serum	0.80	mg/dl	0.5-1.3	MODIFIED JAFFES
e-GFR (Estimated Glomerular Filtration Rate) * Sample:Serum	122.00	ml/min/1.73m2	2 - 90-120 Normal - 60-89 Near Normal	CALCULATED
Uric Acid *	4.36	mg/dl	3.4-7.0	URICASE
Sample:Serum				
LFT (WITH GAMMA GT) * , Serum				
SGOT / Aspartate Aminotransferase (AST)	38.50	U/L	< 35	IFCC WITHOUT P5P
SGPT / Alanine Aminotransferase (ALT)	49.80	U/L	< 40	IFCC WITHOUT P5P
Gamma GT (GGT)	28.90	IU/L	11-50	OPTIMIZED SZAZING
Protein	6.60	gm/dl	6.2-8.0	BIRUET
Albumin	4.40	gm/dl	3.8-5.4	B.C.G.
Globulin	2.20	gm/dl	1.8-3.6	CALCULATED
A:G Ratio	2.00		1.1-2.0	CALCULATED
Alkaline Phosphatase (Total)	98.90	U/L	42.0-165.0	IFCC METHOD
Bilirubin (Total)	0.80	mg/dl	0.3-1.2	JENDRASSIK & GROF
Bilirubin (Direct)	0.30	mg/dl	< 0.30	JENDRASSIK & GROF
Bilirubin (Indirect)	0.50	mg/dl	< 0.8	JENDRASSIK & GROF
LIPID PROFILE ( MINI ) * , Serum				
Cholesterol (Total)	223.00	mg/dl	<200 Desirable 200-239 Borderline High > 240 High	CHOD-PAP
HDL Cholesterol (Good Cholesterol)	34.90	mg/dl	30-70	DIRECT ENZYMATIC
LDL Cholesterol (Bad Cholesterol)	173	mg/dl	< 100 Optimal 100-129 Nr. Optimal/Above Optimal	CALCULATED
		*	130-159 Borderline High 160-189 High > 190 Very High	1
VLDL	14.64	mg/dl	10-33	CALCULATED
Triglycerides	73.20	mg/dl	< 150 Normal 150-199 Borderline High	GPO-PAP







Add: Kamla Nehru Road, Old Katra, Prayagraj

Ph: 9235447965,0532-2548257 CIN: U85110DL2003PLC308206



Patient Name

: Mr.PAPPU KUMAR - PKG10000238

Registered On

: 25/Jun/2022 08:49:38 : 25/Jun/2022 09:02:45

Age/Gender

: 27 Y 0 M 13 D /M  $\,$ 

Collected Received

: 25/Jun/2022 09:59:38

UHID/MR NO Visit ID : ALDP.0000098104 : ALDP0075422223

Reported

: 25/Jun/2022 11:39:21

Ref Doctor

: Dr.Mediwheel - Arcofemi Health Care Ltd.

Status

: 25/Jun/2022 11:39: : Final Report

# DEPARTMENT OF BIOCHEMISTRY

# MEDIWHEEL BANK OF BARODA MALE & FEMALE BELOW 40 YRS

Test Name Result Unit Bio. Ref. Interval Method

200-499 High >500 Very High













Reaction PH

Add: Kamla Nehru Road, Old Katra, Prayagraj

Ph: 9235447965,0532-2548257 CIN: U85110DL2003PLC308206



DIPSTICK

**EXAMINATION** 

Patient Name : Mr.PAPPU KUMAR - PKG10000238 Registered On : 25/Jun/2022 08:49:38 Age/Gender Collected : 27 Y 0 M 13 D /M : 25/Jun/2022 13:41:58 UHID/MR NO : ALDP.0000098104 Received : 25/Jun/2022 13:43:34 Visit ID : ALDP0075422223 Reported : 25/Jun/2022 13:55:22

Acidic (5.0)

Ref Doctor : Dr.Mediwheel - Arcofemi Health Care Ltd. Status : Final Report

#### **DEPARTMENT OF CLINICAL PATHOLOGY**

# MEDIWHEEL BANK OF BARODA MALE & FEMALE BELOW 40 YRS

Test Name	Result	Unit	Bio. Ref. Interval	Method	
URINE EXAMINATION, ROUTI	NE * , Urine				
Color	LIGHT YELLOW				
Specific Gravity	1.015				

Protein	ABSENT	mg %	< 10 Absent 10-40 (+)	DIPSTICK
			40-200 (++) 200-500 (+++)	
			> 500 (++++)	
Sugar	ABSENT	gms%	< 0.5 (+) 0.5-1.0 (++) 1-2 (+++) > 2 (++++)	DIPSTICK
Ketone	ABSENT	mg/dl	0.2-2.81	BIOCHEMISTRY
Bile Salts	ABSENT	- B - B		
Bile Pigments	ABSENT			
Urobilinogen(1:20 dilution)	ABSENT			
Microscopic Examination:				
Epithelial cells	0-1/h.p.f			MICROSCOPIC

Pus cells 0-1/h.p.f MICROSCOPIC EXAMINATION RBCs ABSENT MICROSCOPIC MICROSCOPIC

RBCs ABSENT MICROSCOPIC EXAMINATION

Cast ABSENT

Crystals ABSENT MICROSCOPIC EXAMINATION

Others ABSENT EXAMINATION

Urine Microscopy is done on centrifuged urine sediment.

# **STOOL, ROUTINE EXAMINATION \*, Stool**

Color	GREENISH
Consistency	LOOSE
Reaction (PH)	Basic ( 8.0 )
Mucus	ABSENT
Blood	ABSENT







Add: Kamla Nehru Road, Old Katra, Prayagraj

Ph: 9235447965,0532-2548257 CIN: U85110DL2003PLC308206



Patient Name : Mr.PAPPU KUMAR - PKG10000238 Registered On : 25/Jun/2022 08:49:38 Age/Gender Collected : 27 Y 0 M 13 D /M : 25/Jun/2022 13:41:58 UHID/MR NO : ALDP.0000098104 Received : 25/Jun/2022 13:43:34 Visit ID : ALDP0075422223 Reported : 25/Jun/2022 13:55:22

Ref Doctor : Dr.Mediwheel - Arcofemi Health Care Ltd. Status : Final Report

# **DEPARTMENT OF CLINICAL PATHOLOGY**

#### MEDIWHEEL BANK OF BARODA MALE & FEMALE BELOW 40 YRS

Test Name	Result	Unit	Bio. Ref. Interval	Method	
Worm	ABSENT				
Pus cells	ABSENT				
RBCs	ABSENT				
Ova	ABSENT				
Cysts	ABSENT				
Others	ABSENT				

# **SUGAR, FASTING STAGE \*, Urine**

Sugar, Fasting stage ABSENT gms%

# **Interpretation:**

(+) < 0.5

(++) 0.5-1.0

(+++) 1-2

(++++) > 2

# SUGAR, PP STAGE \* , Urine

Sugar, PP Stage ABSENT

# **Interpretation:**

(+) < 0.5 gms%

(++) 0.5-1.0 gms%

(+++) 1-2 gms%

(++++) > 2 gms%











Add: Kamla Nehru Road, Old Katra,Prayagraj Ph: 9235447965,0532-2548257

CIN: U85110DL2003PLC308206



Patient Name : Mr.PAPPU KUMAR - PKG10000238 : 25/Jun/2022 08:49:38 Registered On Age/Gender : 27 Y 0 M 13 D /M Collected : 25/Jun/2022 09:02:45 UHID/MR NO : ALDP.0000098104 Received : 26/Jun/2022 11:49:52 Visit ID : ALDP0075422223 Reported : 26/Jun/2022 12:00:08 Ref Doctor : Dr.Mediwheel - Arcofemi Health Care Ltd. Status : Final Report


## **DEPARTMENT OF IMMUNOLOGY**

#### MEDIWHEEL BANK OF BARODA MALE & FEMALE BELOW 40 YRS

Test Name	Result	Unit	Bio. Ref. Interval	Method
THYROID PROFILE - TOTAL **, Serum				
T3, Total (tri-iodothyronine)	115.62	ng/dl	84.61-201.7	CLIA
T4, Total (Thyroxine)	9.36	ug/dl	3.2-12.6	CLIA
TSH (Thyroid Stimulating Hormone)	1.90	μIU/mL	0.27 - 5.5	CLIA
Interpretation:		,		
		0.3-4.5 μIU/	mL First Trimest	ter
		0.5-4.6 µIU/		
		0.8-5.2 µIU/1	mL Third Trimes	ster
		$0.5-8.9  \mu IU/r$	mL Adults	55-87 Years
		0.7-27 µIU/	mL Premature	28-36 Week
		2.3-13.2 μIU/1	mL Cord Blood	> 37Week
		0.7-64 μIU/1	mL Child(21 wk	- 20 Yrs.)
		1-39 μΙ	J/mL Child	0-4 Days
		1.7-9.1 μIU/	mL Child	2-20 Week

- 1) Patients having low T3 and T4 levels but high TSH levels suffer from primary hypothyroidism, cretinism, juvenile myxedema or autoimmune disorders.
- 2) Patients having high T3 and T4 levels but low TSH levels suffer from Grave's disease, toxic adenoma or sub-acute thyroiditis.
- 3) Patients having either low or normal T3 and T4 levels but low TSH values suffer from iodine deficiency or secondary hypothyroidism.
- **4)** Patients having high T3 and T4 levels but normal TSH levels may suffer from toxic multinodular goiter. This condition is mostly a symptomatic and may cause transient hyperthyroidism but no persistent symptoms.
- **5**) Patients with high or normal T3 and T4 levels and low or normal TSH levels suffer either from T3 toxicosis or T4 toxicosis respectively.
- **6**) In patients with non thyroidal illness abnormal test results are not necessarily indicative of thyroidism but may be due to adaptation to the catabolic state and may revert to normal when the patient recovers.
- 7) There are many drugs for eg. Glucocorticoids, Dopamine, Lithium, Iodides, Oral radiographic dyes, etc. which may affect the thyroid function tests.
- **8)** Generally when total T3 and total T4 results are indecisive then Free T3 and Free T4 tests are recommended for further confirmation along with TSH levels.













Add: Kamla Nehru Road, Old Katra,Prayagraj Ph: 9235447965,0532-2548257

CIN: U85110DL2003PLC308206



Patient Name : Mr.PAPPU KUMAR - PKG10000238 Registered On : 25/Jun/2022 08:49:39

 Age/Gender
 : 27 Y 0 M 13 D /M
 Collected
 : N/A

 UHID/MR NO
 : ALDP.0000098104
 Received
 : N/A

Visit ID : ALDP0075422223 Reported : 25/Jun/2022 17:24:13

Ref Doctor : Dr.Mediwheel - Arcofemi Health Care Ltd. Status : Final Report

# **DEPARTMENT OF X-RAY**

# MEDIWHEEL BANK OF BARODA MALE & FEMALE BELOW 40 YRS

#### X-RAY DIGITAL CHEST PA \*

# X-RAY REPORT (300 mA COMPUTERISED UNIT SPOT FILM DEVICE) CHEST P-A VIEW

- Both lung field did not reveal any significant lesion.
- Costo-phrenic angles are bilaterally clear.
- Trachea is central in position.
- Cardiac size & contours are normal.
- Hilar shadows are normal.
- Soft tissue shadow appears normal.
- Bony cage is normal.

Please correlare clinically.



Widhirant (MBBS,DMRD,DNB)







Add: Kamla Nehru Road, Old Katra, Prayagraj Ph: 9235447965,0532-2548257

CIN: U85110DL2003PLC308206



Patient Name : Mr.PAPPU KUMAR - PKG10000238 Registered On : 25/Jun/2022 08:49:39

 Age/Gender
 : 27 Y 0 M 13 D /M
 Collected
 : N/A

 UHID/MR NO
 : ALDP.0000098104
 Received
 : N/A

Visit ID : ALDP0075422223 Reported : 25/Jun/2022 11:14:04

Ref Doctor : Dr.Mediwheel - Arcofemi Health Care Ltd. Status : Final Report

#### **DEPARTMENT OF ULTRASOUND**

#### MEDIWHEEL BANK OF BARODA MALE & FEMALE BELOW 40 YRS

# **ULTRASOUND WHOLE ABDOMEN (UPPER & LOWER) \***

**LIVER**: - Normal in size (13.9 cm), shape and echogenicity. No focal lesion is seen. No intra hepatic biliary radicle dilation seen.

**GALL BLADDER**: Not visualized (Post cholycystectomy status).

**CBD**:- Normal in calibre at porta.

**PORTAL VEIN**: - Normal in calibre and colour uptake at porta.

**PANCREAS:** - Head is visualised, normal in size & echopattern. No e/o ductal dilatation or calcification. Rest of pancreas is obscured by bowel gas.

**SPLEEN**: - Normal in size (8.7 cm), shape and echogenicity.

**RIGHT KIDNEY**: - Normal in size (10.5 cm), shape and echogenicity. No focal lesion or calculus seen. Pelvicalyceal system is not dilated.

**LEFT KIDNEY**: - Normal in size (10.0 cm), shape and echogenicity. No focal lesion or calculus seen. Pelvicalyceal system is not dilated.

**URINARY BLADDER:** Normal in shape, outline and distension. No e/o wall thickening / calculus.

**PROSTATE:** Normal in size (2.7 x 3.8 x 2.9 cm Vol - 17 cc), shape and echo pattern.

Visualized bowel loops are normal in caliber. No para-aortic lymphadenopathy

No free fluid is seen in the abdomen/pelvis.

**IMPRESSION**: No significant abnormality seen.

# Please correlate clinically

# \*\*\* End Of Report \*\*\*

(\*\*) Test Performed at Chandan Speciality Lab.



Widhirant.

Dr Nidhikant (MBBS,DMRD,DNB)

This report is not for medico legal purpose. If clinical correlation is not established, kindly repeat the test at no additional cost within seven days

Facilities: Pathology, Bedside Sample Collection, Health Check-ups, Digital X-Ray, ECG (Bedside also), Allergy Testing, Test And Health Check-ups, Ultrasonography, Sonomammography, Bone Mineral Density (BMD), Doppler Studies, 2D Echo, CT Scan, MRI, Blood Bank, TMT, EEG, PFT, OPG, Endoscopy, Digital Mammography, Electromyography (EMG), Nerve Condition Velocity (NCV), Audiometry, Brainstem Evoked Response Audiometry (BERA), Colonoscopy, Ambulance Services, Online Booking Facilities for Diagnostics, Online Report Viewing \*

\*Facilities Available at Select Location



Page 13 of 13